Knockhill

9th September 2012

Scottish Speedfair



Supported by



S.M.A.R.T. **Scottish Motorsports Automatic Race Timing** Telephone: 01896 – 752447

Ravenslea, Melrose Road, Galashiels, TD1 2AT

Sorted on Best Lap time

David Leslie Formula Ford Qualifying 1

Knockhill 1.280 Miles

Qualify (15:00 Time) started at 9:14:59

09/09/2012 09:00

Quaiii	<u>, (</u>	3.00 Time) started at	7.14.57									_
Pos	No.	Name	Make/Model	СС	Class Cod	e Laps	Best Tm	Diff	In Lap	Best Spd	2nd Best	
1	33	Graham CARROLL	Van Diemen RF91	1600	FF16	14	55.959		13	82.346	56.007	
2	74	Ross McEWEN	Van Diemen RF92	1600	FF16	14	56.022	0.063	12	82.253	56.268	
3	70	Ali DOW	Ray GRS09	1600	FF16	13	56.094	0.135	10	82.148	56.101	
4	19	Michael GRAY	Vector	1600	FF16	14	56.603	0.644	13	81.409	56.684	
5	92	Matthew CHISHOLM	Van Diemen RF	1600	FF16	6	57.741	1.782	5	79.805	58.027	
6	27	Andrew PATERSON	Van Diemen RF92	1600	FF16	15	57.790	1.831	15	79.737	57.871	
7	22	Jonathan SINCLAIR	Ray GR07	1600	FF16	14	58.157	2.198	11	79.234	58.243	
8	8	Paul KOPEC	Ray GR08	1600	FF16	6	58.254	2.295	4	79.102	59.055	
9	42	Scott HYNDS	Van Diemen	1600	FF16	14	58.923	2.964	10	78.204	59.099	

Not classified ()

DNS 73 Kerr McEWEN Van Diemen RF92 1600 FF16

Clerk of the Course - Steve Burns

Orbits 4

Sig.

Chief Timekeeper - David Sharp (SMART)

Times on www.mylaps.com & www.smart-timing.co.uk

Printed: 10/09/2012 20:24:08

www.amb-it.com www.mylaps.com

David Leslie Formula Ford Qualifying 1

09/09/2012 09:00

Knockhill 1.280 Miles

Qualify (15:00 Time) started at 9:14:59

Cuain y	(15.00	Time) Stai	tcu at 7
Lap	Lap Tm	Diff	Time of Day
(33) Graham	CARROLL		
1			9:16:13.069
2	57.489	+1.530	9:17:10.558
3	56.896	+0.937	9:18:07.454
4	56.442	+0.483	9:19:03.896
5	56.346	+0.387	9:20:00.242
6	56.007	+0.048	9:20:56.249
7	1:01.010	+5.051	9:21:57.259
8	14:47.102	+13:51.143	9:36:44.361
	56.697		
9		+0.738	9:37:41.058
10	56.238	+0.279	9:38:37.296
11	56.895	+0.936	9:39:34.191
12	1:35.222	+39.263	9:41:09.413
13	55.959		9:42:05.372
14	59.576	+3.617	9:43:04.948
(74) Ross Mo	EWEN		
1			9:16:21.751
2	59.860	+3.838	9:17:21.611
3	58.791	+2.769	9:18:20.402
4	1:07.772	+11.750	9:19:28.174
5	56.870	+0.848	9:20:25.044
6	56.704	+0.682	9:21:21.748
7	13:44.900	+12:48.878	9:36:07.748
8	58.239	+2.217	9:37:05.987
9	57.002	+0.980	9:38:02.989
10	56.574	+0.552	9:38:59.563
11	56.268	+0.246	9:39:55.831
12	56.022		9:40:51.853
13	56.833	+0.811	9:41:48.686
14	58.078	+2.056	9:42:46.764
70) Ali DOW	1		
1			9:19:06.159
2	57.947	+1.853	9:20:04.106
3	57.042	+0.948	9:21:01.148
4	56.843	+0.749	9:21:57.991
5	12:35.775	+11:39.681	9:35:51.926
6	56.907	+0.813	9:36:48.833
7	56.677	+0.583	9:37:45.510
		+0.563	
8	56.204		9:38:41.714
9	56.101	+0.007	9:39:37.815
10	56.094		9:40:33.909
11	56.305	+0.211	9:41:30.214
12	56.284	+0.190	9:42:26.498
13	56.179	+0.085	9:43:22.677
19) Michael	GRAY		
1	· · · · · · · · · · · · · · · · · · ·		9:16:27.504
2	59.104	+2.501	9:17:26.608
3	57.952	+1.349	9:18:24.560
4	1:07.306	+10.703	9:19:31.866
5	57.259	+0.656	9:20:29.125
6	57.070	+0.467	9:21:26.195
7	14:05.586	+13:08.983	9:36:38.400
8	57.619	+1.016	9:37:36.019
9	57.149	+0.546	9:38:33.168
10	57.141	+0.538	9:39:30.309
11	56.904	+0.301	9:40:27.213
12	57 330	+0.727	9.41.24 543

Lap	Lap Tm	Diff	Time of Day
13	56.603		9:42:21.146
14	56.684	+0.081	9:43:17.830
<u>` </u>	w CHISHOLM		
1			9:16:15.898
2	1:00.738	+2.997	9:17:16.636
3	58.750	+1.009	9:18:15.386
4	58.027	+0.286	9:19:13.413
5	57.741		9:20:11.154
6	1:14.358	+16.617	9:21:25.512
(27) Andrew	v PATERSON		
1			9:16:09.420
2	1:01.002	+3.212	9:17:10.422
3	58.682	+0.892	9:18:09.104
4	58.796	+1.006	9:19:07.900
5	58.212	+0.422	9:20:06.112
6	58.155	+0.365	9:21:04.267
7	57.871	+0.081	9:22:02.138
8	12:48.142	+11:50.352	9:36:06.925
9	1:00.160	+2.370	9:37:07.085
10	58.898	+1.108	9:38:05.983
11	58.347	+0.557	9:39:04.330
12	58.066	+0.276	9:40:02.396
13	57.999	+0.209	9:41:00.395
14	58.104	+0.314	9:41:58.499
15	57.790		9:42:56.289
(22) Jonath	an SINCLAIR		
1			9:16:19.272
2	1:05.171	+7.014	9:17:24.443
3	59.666	+1.509	9:18:24.109
4	59.391	+1.234	9:19:23.500
5	59.237	+1.080	9:20:22.737
6	58.681	+0.524	9:21:21.418
7	12:17.136	+11:18.979	9:36:12.623
8	59.708	+1.551	9:37:12.331
9	59.200	+1.043	9:38:11.531
10	58.366	+0.209	9:39:09.897
11	58.157		9:40:08.054
12	58.368	+0.211	9:41:06.422
13	58.243	+0.086	9:42:04.665
14	1:12.907	+14.750	9:43:17.572
(8) Paul KO	PEC		
1			9:16:17.964
2	1:02.502	+4.248	9:17:20.466
3	59.464	+1.210	9:18:19.930
4	58.254		9:19:18.184
5	59.055	+0.801	9:20:17.239
6	59.078	+0.824	9:21:16.317
(42) Scott H	AVNDS		
(42) Scott F	פטאווו		9:16:18.230
2	1:00.321	+1.398	9:17:18.551
3	59.679	+0.756	9:18:18.230
4	59.798	+0.750	9:19:18.028
5	59.480	+0.557	9:20:17.508
6	59.400	+0.385	9:21:16.816
7	11:43.669	+10:44.746	9:36:16.871
1	11.43.009	T10.44.740	9.30.10.017

59.339

+0.416

9:37:16.210

Lap	Lap Tm	Diff	Time of Day
9	1:06.422	+7.499	9:38:22.632
10	58.923		9:39:21.555
11	1:02.427	+3.504	9:40:23.982
12	1:03.078	+4.155	9:41:27.060
13	59.099	+0.176	9:42:26.159
14	59.975	+1.052	9:43:26.134

Clerk of the Course - Steve Burns

57.330

Sig. Tim

Chief Timekeeper - David Sharp (SMART)

Times on www.mylaps.com & www.smart-timing.co.uk

+0.727

9:41:24.543

Printed: 10/09/2012 20:24:41

Orbits 4

www.amb-it.com www.mylaps.com

KMSC Beatson Building Supplies Speedfair Knockhill 1.280 Miles David Leslie Formula Ford Race 2 - 1st Race 09/09/2012 11:50 Race (10 Laps) POLE POSITION 33 Graham CARROLL 74 Ross McEWEN 55.959 56.022 3 70 Ali DOW 19 Michael GRAY 56.094 56.603 5 6 92 Matthew CHISHOLM 27 Andrew PATERSON 57.790 22 Jonathan SINCLAIR 8 Paul KOPEC 58.254 10 42 Scott HYNDS 73 Kerr McEWEN 58.923

Clerk of the Course - Steve Burns

Orbits 4 www.amb-it.com

www.mylaps.com

Sig. Chief Timekeeper - David Sharp (SMART)

Times on www.mylaps.com & www.smart-timing.co.uk

Licensed to: SMART

Printed: 10/09/2012 20:51:11


Sorted on Best Lap time

Legends

Qualifying 2

Knockhill 1.280 Miles

09/09/2012 09:20



Qualify (10:00 Time) started at 9:47:10

Pos	No.	Name	Make/Model	CC	Class	Laps	Best Tm	Diff	In Lap	Best Spd	2nd Best
1	91	Daniel McKAY	Chevy Sedan	1250	L	10	1:01.444		5	74.995	1:01.923
2	26	Scott HYNDS	Ford Coupe	1250	L	9	1:02.425	0.981	8	73.817	1:02.825
3	5	Steven McGILL	Ford Coupe	1250	L	10	1:02.711	1.267	9	73.480	1:02.714
4	44	Andrew DONALD	Ford Sedan	1250	L	7	1:02.778	1.334	5	73.402	1:03.000
5	17	Billy WAIT	Ford Saloon	1250	L	9	1:02.936	1.492	9	73.217	1:03.093
6	2	Kieran GALLACHER	Ford Coupe	1250	L	10	1:03.268	1.824	8	72.833	1:03.426
7	6	John BUSHBY	Chevy Salon	1250	L	9	1:04.873	3.429	6	71.031	1:05.142
8	42	David MEIKLEJOHN	Ford Sedan	1250	L	9	1:04.907	3.463	9	70.994	1:05.049
9	50	Mark LEES	Dodge	1250	L	6	1:07.068	5.624	5	68.706	1:07.080

Clerk of the Course - Steve Burns

Orbits 4

Sig.

Chief Timekeeper - David Sharp (SMART)

Times on www.mylaps.com & www.smart-timing.co.uk

Printed: 10/09/2012 20:30:47

www.amb-it.com www.mylaps.com

Legends

Qualifying 2

Qualify (10:00 Time) started at 9:47:10

Lap	Lap Tm	Diff	Time of Day
(91) Daniel M	McKAY		
1			9:48:26.059
2	1:03.138	+1.694	9:49:29.197
3	1:02.339	+0.895	9:50:31.536
4	1:01.923	+0.479	9:51:33.459
5	1:01.444		9:52:34.903
6	1:02.546	+1.102	9:53:37.449
7	1:02.556	+1.112	9:54:40.005
8	1:02.608	+1.164	9:55:42.613
9	1:08.694	+7.250	9:56:51.307
10	1:02.301	+0.857	9:57:53.608
(26) Scott H	YNDS		
1	4 0 4 005	4.040	9:48:31.317
2	1:04.235	+1.810	9:49:35.552
3	1:04.456	+2.031	9:50:40.008
4	1:03.775	+1.350	9:51:43.783
5	1:02.946	+0.521	9:52:46.729
6	1:03.252	+0.827	9:53:49.981
7	1:02.825	+0.400	9:54:52.806
8	1:02.425		9:55:55.231
9	1:15.074	+12.649	9:57:10.305
(5) Steven M	lcGILL		
1			9:48:21.065
2	1:03.950	+1.239	9:49:25.015
3	1:03.025	+0.314	9:50:28.040
4	1:02.976	+0.265	9:51:31.016
5	1:02.929	+0.218	9:52:33.945
6	1:03.177	+0.466	9:53:37.122
7	1:02.758	+0.047	9:54:39.880
8	1:02.714	+0.003	9:55:42.594
9	1:02.711		9:56:45.305
10	1:02.814	+0.103	9:57:48.119
(44) Andrew	DONALD		
1			9:48:20.398
2	1:04.279	+1.501	9:49:24.677
3	1:03.918	+1.140	9:50:28.595
4	1:03.000	+0.222	9:51:31.595
5	1:02.778		9:52:34.373
6	1:03.238	+0.460	9:53:37.611
7	1:14.095	+11.317	9:54:51.706
(17) Billy WA	AIT		
1	-		9:48:27.057
2	1:03.883	+0.947	9:49:30.940
3	1:03.489	+0.553	9:50:34.429
4	1:03.093	+0.157	9:51:37.522
5	1:11.824	+8.888	9:52:49.346
6	1:58.172	+55.236	9:54:47.518
7	1:03.224	+0.288	9:55:50.742
8	1:05.628	+2.692	9:56:56.370
9	1:02.936		9:57:59.306
(2) Kieran G	ALLACHER		
1			9:48:28.920
2	1:06.288	+3.020	9:49:35.208
3	1:06.117	+2.849	9:50:41.325

Knockhill 1.280 Miles

09/09/2012 09:20

Lap

Lap Tm

Diff

Time of Day

Clerk of the Course - Steve Burns

1:04.723

Sig.

Chief Timekeeper - David Sharp (SMART)

Times on www.mylaps.com & www.smart-timing.co.uk

9:51:46.048

+1.455

Printed: 10/09/2012 20:31:09

www.amb-it.com

Orbits 4

www.mylaps.com

Sorted on Best Lap time

Knockhill 1.280 Miles Open Saloon Enduro Qualifying 3

09/09/2012 09:40

Qualify (25:00 Time) started at 10:01:56

Pos	No.	Name	Make/Model	CC	Class	Laps	Best Tm	Diff	In Lap	Best Spd	2nd Best
1	15	R WYLIE / K THIRWELL	Mini Cooper	1600	MC	19	1:03.536		14	72.526	1:03.604
2	19	S BREWSTER / K BREWSTER	Mini Cooper	1600	MC	14	1:03.723	0.187	5	72.313	1:03.798
3	20	K REID / R BORTHWICK	Mini Cooper	1600	MC	21	1:03.862	0.326	4	72.156	1:04.049
4	35	J BAIRD / S FORREST	Mini Cooper	1600	MC	21	1:04.045	0.509	20	71.949	1:04.240
5	14	Alan WAUGH	Mini Cooper	1600	MC	17	1:04.071	0.535	17	71.920	1:04.163
6	25	E BRUCE / G ORR	Mini Cooper	1600	MC	22	1:04.131	0.595	18	71.853	1:04.256
7	9	S CLARKE / A LEITCH	Mini Cooper	1600	MC	16	1:04.165	0.629	15	71.815	1:04.193
8	7	Craig NOBLE	Mini Cooper	1600	MC	17	1:04.268	0.732	10	71.700	1:04.333
9	23	Struan ROBERTSON	Mini Cooper	1600	MC	17	1.04 497	0.961	14	71 445	1.04 510

Clerk of the Course - Steve Burns

Printed: 10/09/2012 20:34:07

Orbits 4

www.amb-it.com

Sig. Chief Timekeeper - David Sharp (SMART)

Times on www.mylaps.com & www.smart-timing.co.uk

www.mylaps.com Licensed to: SMART

Open Saloon Enduro

Qualifying 3

Qualify (25:00 Time) started at 10:01:56

Knockhill 1.280 Miles 09/09/2012 09:40



	, ,											
Lap	Lap Tm	Diff	Time of Day	Lap	Lap Tm	Diff	Time of Day	1	Lap	Lap Tm	Diff	Time of Day
•	•		•		RD / S FORREST	-	•			1:04.362	+0.231	10:24:30.435
(15) R WYI	.IE / K THIRWE	11		1	(B) OTORREOT		10:03:31.812		19 20	1:04.362	+0.268	10:24:30:435
1			10:03:46.643	2	1:42.802	+38.757	10:05:14.614		21	1:04.676	+0.545	10:26:39.510
2	1:22.015	+18.479	10:05:08.658	3	1:07.204	+3.159	10:06:21.818		22	1:04.468	+0.337	10:27:43.978
3	1:04.723	+1.187	10:06:13.381	4	1:06.290	+2.245	10:07:28.108		22	1.04.400	10.557	10.27.43.370
4	1:04.011	+0.475	10:07:17.392	5	1:05.599	+1.554	10:08:33.707	(0	a) S CLARI	KE / A LEITCH		
5	1:03.996	+0.460	10:08:21.388	6	1:05.913	+1.868	10:09:39.620	7.	1	ILL / ALLITOIT		10:03:17.974
6	1:08.371	+4.835	10:09:29.759	7	1:05.649	+1.604	10:10:45.269		2	1:04.791	+0.626	10:04:22.765
7	1:04.400	+0.864	10:10:34.159	8	1:12.165	+8.120	10:11:57.434		3	1:04.407	+0.242	10:05:27.172
8	1:27.405	+23.869	10:12:01.564	9	2:37.429	+1:33.384	10:14:34.863		4	1:04.193	+0.028	10:06:31.365
9	4:14.370	+3:10.834	10:16:15.934	10	1:05.177	+1.132	10:15:40.040		5	1:09.426	+5.261	10:07:40.791
10	1:04.007	+0.471	10:17:19.941	11	1:04.623	+0.578	10:16:44.663		6	2:24.316	+1:20.151	10:10:05.107
11	1:04.096	+0.560	10:18:24.037	12	1:04.568	+0.523	10:17:49.231		7	1:05.141	+0.976	10:11:10.248
12	1:04.120	+0.584	10:19:28.157	13	1:04.368	+0.323	10:18:53.599		8	1:04.400	+0.235	10:12:14.648
13	1:03.604	+0.068	10:20:31.761	14	1:04.334	+0.289	10:19:57.933		9	1:11.155	+6.990	10:13:25.803
14	1:03.536		10:21:35.297	15	1:04.788	+0.743	10:21:02.721		10	4:36.750	+3:32.585	10:18:02.553
15	1:03.846	+0.310	10:22:39.143	16	1:04.441	+0.396	10:22:07.162		11	4:28.676	+3:24.511	10:22:31.229
16	1:03.832	+0.296	10:23:42.975	17	1:04.861	+0.816	10:23:12.023		12	1:05.016	+0.851	10:23:36.245
17	1:07.568	+4.032	10:24:50.543	18	1:04.673	+0.628	10:24:16.696		13	1:04.551	+0.386	10:24:40.796
18	1:03.865	+0.329	10:25:54.408	19	1:04.298	+0.253	10:25:20.994		14	1:04.550	+0.385	10:25:45.346
19	1:13.159	+9.623	10:27:07.567	20	1:04.045		10:26:25.039		15	1:04.165		10:26:49.511
				21	1:04.240	+0.195	10:27:29.279		16	1:04.323	+0.158	10:27:53.834
(19) S BRE\	WSTER / K BR	EWSTER										
1			10:03:21.179	(14) Alan W	VAUGH			(7	7) Craig NO	OBLE		
2	1:09.818	+6.095	10:04:30.997	1			10:03:29.301	<u> </u>	1			10:03:47.371
3	1:04.130	+0.407	10:05:35.127	2	1:06.735	+2.664	10:04:36.036		2	1:12.938	+8.670	10:05:00.309
4	1:04.055	+0.332	10:06:39.182	3	1:04.593	+0.522	10:05:40.629		3	1:05.333	+1.065	10:06:05.642
5	1:03.723		10:07:42.905	4	1:04.483	+0.412	10:06:45.112		4	1:04.956	+0.688	10:07:10.598
6	1:17.649	+13.926	10:09:00.554	5	1:04.494	+0.423	10:07:49.606		5	1:04.591	+0.323	10:08:15.189
7	5:00.446	+3:56.723	10:14:01.000	6	1:04.931	+0.860	10:08:54.537		6	1:04.333	+0.065	10:09:19.522
8	1:03.798	+0.075	10:15:04.798	7	1:04.583	+0.512	10:09:59.120		7	1:04.441	+0.173	10:10:23.963
9	1:04.025	+0.302	10:16:08.823	8	1:20.750	+16.679	10:11:19.870		8	1:28.944	+24.676	10:11:52.907
10	1:04.172	+0.449	10:17:12.995	9	7:37.671	+6:33.600	10:18:57.541		9	6:13.611	+5:09.343	10:18:06.518
11	1:17.955	+14.232	10:18:30.950	10	1:04.297	+0.226	10:20:01.838		10	1:04.268		10:19:10.786
12	6:43.413	+5:39.690	10:25:14.363	11	1:04.412	+0.341	10:21:06.250		11	1:04.552	+0.284	10:20:15.338
13	1:04.589	+0.866	10:26:18.952	12	1:04.206	+0.135	10:22:10.456		12	1:23.687	+19.419	10:21:39.025
14	1:04.092	+0.369	10:27:23.044	13	1:04.444	+0.373	10:23:14.900		13	1:08.121	+3.853	10:22:47.146
				14	1:04.163	+0.092	10:24:19.063		14	1:05.384	+1.116	10:23:52.530
(20) K REID) / R BORTHWI	CK		15	1:04.290	+0.219	10:25:23.353		15	1:04.481	+0.213	10:24:57.011
1			10:03:24.074	16	1:05.979	+1.908	10:26:29.332		16	1:05.582	+1.314	10:26:02.593
2	2:39.817	+1:35.955	10:06:03.891	17	1:04.071		10:27:33.403		17	1:04.827	+0.559	10:27:07.420
3	1:14.071	+10.209	10:07:17.962									
4	1:03.862		10:08:21.824	(25) E BRU	JCE / G ORR			(2	23) Struan	ROBERTSON		
5	1:04.231	+0.369	10:09:26.055	1			10:03:34.296		1			10:03:38.631
6	1:04.388	+0.526	10:10:30.443	2	1:08.624	+4.493	10:04:42.920		2	1:09.943	+5.446	10:04:48.574
7	1:04.348	+0.486	10:11:34.791	3	1:07.935	+3.804	10:05:50.855		3	1:07.043	+2.546	10:05:55.617
8	1:04.393	+0.531	10:12:39.184	4	1:07.112	+2.981	10:06:57.967		4	1:05.825	+1.328	10:07:01.442
9	1:07.517	+3.655	10:13:46.701	5	1:06.962	+2.831	10:08:04.929		5	1:05.480	+0.983	10:08:06.922
10	2:03.812	+59.950	10:15:50.513	6	1:06.462	+2.331	10:09:11.391		6	1:20.056	+15.559	10:09:26.978
11	1:04.617	+0.755	10:16:55.130	7	1:06.125	+1.994	10:10:17.516		7	2:34.395	+1:29.898	10:12:01.373
12	1:06.352	+2.490	10:18:01.482	8	1:06.558	+2.427	10:11:24.074		8	1:05.538	+1.041	10:13:06.911
13	1:04.163	+0.301	10:19:05.645	9	1:10.561	+6.430	10:12:34.635		9	1:05.221	+0.724	10:14:12.132
14	1:05.072	+1.210	10:20:10.717	10	2:15.399	+1:11.268	10:14:50.034		10	1:04.902	+0.405	10:15:17.034
15	1:05.066	+1.204	10:21:15.783	11	1:04.869	+0.738	10:15:54.903		11	1:04.739	+0.242	10:16:21.773
16	1:04.153	+0.291	10:22:19.936	12	1:04.543	+0.412	10:16:59.446		12	1:04.979	+0.482	10:17:26.752
17	1:04.049	+0.187	10:23:23.985	13	1:04.675	+0.544	10:18:04.121		13	1:04.510	+0.013	10:18:31.262
18	1:04.400	+0.538	10:24:28.385	14	1:04.670	+0.539	10:19:08.791		14	1:04.497		10:19:35.759
19	1:04.254	+0.392	10:25:32.639	15	1:04.491	+0.360	10:20:13.282		15	1:04.670	+0.173	10:20:40.429
20	1:04.193	+0.331	10:26:36.832	16	1:04.256	+0.125	10:21:17.538		16	1:04.724	+0.227	10:21:45.153
21	1:04.609	+0.747	10:27:41.441	17	1:04.404	+0.273	10:22:21.942		17	1:11.976	+7.479	10:22:57.129
				18	1:04.131		10:23:26.073					

Clerk of the Course - Steve Burns

Orbits 4

Sig. Time
Chief Timekeeper - David Sharp (SMART)

Times on www.mylaps.com & www.smart-timing.co.uk

Times on www.myraps.com & www.smart-t

Printed: 10/09/2012 20:34:32

www.amb-it.com www.mylaps.com


Sorted on Best Lap time

Knockhill 1.280 Miles

Qualifying 4 - Classes A, B,C,D,E

Classics

Qualify (15:00 Time) started at 10:31:51



Pos	No.	Name	Make/Model	CC	Class	Laps	Best Tm	Diff	In Lap	Best Spd	2nd Best
1	8	Mike CONNON	Lotus 754	2000	SC	14	1:00.924		7	75.635	1:01.010
2	25	Willie ROBERTSON	Datsun 240Z	2300	SC	14	1:01.433	0.509	14	75.009	1:01.762
3	21	T WILSON / J CROW	Ford Escort Mk1	1600	SC	12	1:02.411	1.487	12	73.833	1:02.602
4	12	Warren DUNBAR	Jaguar XJS	4500	SC	8	1:02.767	1.843	7	73.414	1:02.847
5	39	Harry SIMPSON	Ginetta G4R	1600	SC	3	1:03.884	2.960	3	72.131	1:24.702
6	11	Ian MORTON	MG Midget	1500	SC	11	1:05.290	4.366	7	70.577	1:05.306
7	10	Andy WALKER	Triumph Sport	1600	SC	7	1:05.868	4.944	6	69.958	1:06.374
8	61	Steve UPHILL	Ford Fiesta MK1	1600	SC	12	1:06.363	5.439	6	69.436	1:06.499
9	33	Cameron GILMOUR	Austin A30	1340	SC	10	1:07.981	7.057	6	67.784	1:08.156

Clerk of the Course - Steve Burns

Orbits 4

Sig. Chief Timekeeper - David Sharp (SMART)

Times on www.mylaps.com & www.smart-timing.co.uk

Printed: 10/09/2012 20:15:12

www.amb-it.com www.mylaps.com

Classics

Qualifying 4 - Classes A, B,C,D,E

Qualify (15:00 Time) started at 10:31:51

09/09/2012 10:10

Knockhill 1.280 Miles

Lap	Lap Tm	Diff	Time of Day	Lap	Lap Tm	Diff	Time of Day		Lap	Lap Tm	Diff	Time of
(8) Mike CO	NNON			(11) lan N	MORTON							
1			10:33:22.603	1			10:33:37.285					
2	1:05.802	+4.878	10:34:28.405	2	1:09.435	+4.145	10:34:46.720					
3	1:02.991	+2.067	10:35:31.396	3	1:06.453	+1.163	10:35:53.173					
4	1:01.759	+0.835	10:36:33.155	4	1:06.188	+0.898	10:36:59.361					
5	1:03.595	+2.671	10:37:36.750	5	1:09.684	+4.394	10:38:09.045					
6	1:01.412	+0.488	10:38:38.162	6	1:06.048	+0.758	10:39:15.093					
7	1:00.924		10:39:39.086	7	1:05.290		10:40:20.383					
8	1:01.186	+0.262	10:40:40.272	8	1:06.794	+1.504	10:41:27.177					
9	1:01.810	+0.886	10:41:42.082	9	1:05.626	+0.336	10:42:32.803					
10	1:03.485	+2.561	10:42:45.567	10	1:05.306	+0.016	10:43:38.109					
11	1:08.501	+7.577	10:43:54.068	11	1:25.359	+20.069	10:45:03.468					
12	1:03.899	+2.975	10:44:57.967									
13	1:01.010	+0.086	10:45:58.977	(10) Andy	/ WALKER							
14	1:12.411	+11.487	10:47:11.388	1			10:33:25.487					
				2	2:17.333	+1:11.465	10:35:42.820					
(25) Willie R	OBERTSON			3	1:06.374	+0.506	10:36:49.194					
1			10:33:01.329	4	1:07.942	+2.074	10:37:57.136					
2	1:04.718	+3.285	10:34:06.047	5	2:10.011	+1:04.143	10:40:07.147					
3	1:04.290	+2.857	10:35:10.337	6	1:05.868		10:41:13.015					
4	1:04.982	+3.549	10:36:15.319	7	1:09.767	+3.899	10:42:22.782					
5	1:06.316	+4.883	10:37:21.635									
6	1:09.004	+7.571	10:38:30.639	(61) Stev	e UPHILL							
7	1:03.715	+2.282	10:39:34.354	1			10:33:27.900					
8	1:03.836	+2.403	10:40:38.190	2	1:09.326	+2.963	10:34:37.226					
9	1:02.659	+1.226	10:41:40.849	3	1:06.927	+0.564	10:35:44.153					
10	1:03.483	+2.050	10:42:44.332	4	1:07.445	+1.082	10:36:51.598					
11	1:02.425	+0.992	10:43:46.757	5	1:09.716	+3.353	10:38:01.314					
12	1:02.697	+1.264	10:44:49.454	6	1:06.363		10:39:07.677					
13	1:01.762	+0.329	10:45:51.216	7	1:06.698	+0.335	10:40:14.375					
14	1:01.433		10:46:52.649	8	1:07.678	+1.315	10:41:22.053					
				9	1:09.185	+2.822	10:42:31.238					
(21) T WILS	ON / J CROW			10	2:29.886	+1:23.523	10:45:01.124					
1			10:33:21.613	11	1:06.499	+0.136	10:46:07.623					
2	1:08.913	+6.502	10:34:30.526	12	1:06.527	+0.164	10:47:14.150					
3	1:04.897	+2.486	10:35:35.423									
4	1:03.459	+1.048	10:36:38.882	(33) Carr	eron GILMOUR							
5	1:04.912	+2.501	10:37:43.794	1			10:33:27.583					
6	1:03.300	+0.889	10:38:47.094	2	1:12.921	+4.940	10:34:40.504					
7	1:03.056	+0.645	10:39:50.150	3	1:08.784	+0.803	10:35:49.288					
8	1:03.409	+0.998	10:40:53.559	4	1:09.733	+1.752	10:36:59.021					
9	1:17.162	+14.751	10:42:10.721	5	1:11.086	+3.105	10:38:10.107					
10	2:36.675	+1:34.264	10:44:47.396	6	1:07.981		10:39:18.088					
11	1:02.602	+0.191	10:45:49.998	7	1:16.353	+8.372	10:40:34.441					
12	1:02.411		10:46:52.409	8	1:08.984	+1.003	10:41:43.425					
				9	1:08.156	+0.175	10:42:51.581					
(12) Warren	DUNBAR			10	1:14.612	+6.631	10:44:06.193					
1			10:33:37.007									
2	1:07.117	+4.350	10:34:44.124									
3	1:02.847	+0.080	10:35:46.971									
4	1:02.891	+0.124	10:36:49.862									
5	1:08.896	+6.129	10:37:58.758	1								
6	1:03.020	+0.253	10:39:01.778	1								
7	1:02.767		10:40:04.545	1								
8	1:29.977	+27.210	10:41:34.522	1								
(==)												
(39) Harry S	IMPSON		40.00.00.000	1								
1	4.04.700	.00.010	10:33:20.306	1								
2	1:24.702	+20.818	10:34:45.008	1								
3	1:03.884		10:35:48.892	I				I				

Clerk of the Course - Steve Burns

Sig. Tim

Chief Timekeeper - David Sharp (SMART)

Times on www.mylaps.com & www.smart-timing.co.uk

Printed: 10/09/2012 20:15:21

www.amb-it.com www.mylaps.com

Orbits 4

KMSC Beatson Building Supplies Speedfair Knockhill 1.280 Miles Classics Race 3 - 1st Race 09/09/2012 13:15 Race (15 Laps) POLE POSITION 8 Mike CONNON 25 Willie ROBERTSON 1:00.924 1:01.433 3 21 T WILSON / J CROW 12 Warren DUNBAR 1:02.411 1:02.767 5 6 **39 Harry SIMPSON** 1:03.884 11 Ian MORTON 1:05.290 10 Andy WALKER 61 Steve UPHILL 1:05.868 1:06.363 33 Cameron GILMOUR

Clerk of the Course - Steve Burns

Printed: 10/09/2012 20:15:38

Sig.

1:07.981

Chief Timekeeper - David Sharp (SMART)

Times on www.mylaps.com & www.smart-timing.co.uk

Licensed to: SMART

www.amb-it.com

www.mylaps.com

Orbits 4

Sorted on Laps

Legends Race 1 - 1st Heat Knockhill 1.280 Miles

09/09/2012 11:30

Race (8 Laps) started at 11:37:37

Pos	No.	. Name	Make/Model	CC	Class	Laps	Total Tm	Diff	Best Tm	Best Spd
1	91	Daniel McKAY	Chevy Sedan	1250	L	8	8:27.817		1:02.266	74.005
2	2	Kieran GALLACHER	Ford Coupe	1250	L	8	8:31.560	3.743	1:02.789	73.389
3	44	Andrew DONALD	Ford Sedan	1250	L	8	8:35.851	8.034	1:02.380	73.870
4	17	Billy WAIT	Ford Saloon	1250	L	8	8:48.140	20.323	1:02.094	74.210
5	6	John BUSHBY	Chevy Salon	1250	L	8	8:49.701	21.884	1:04.988	70.905
6	90	Mark LEES	Dodge	1250	L	8	9:08.368	40.551	1:06.484	69.310
Not clas	sified	0								
DNF	5	Steven McGILL	Ford Coupe	1250	L	7	7:31.733	DNF	1:02.042	74.272
DNF	26	Scott HYNDS	Ford Coupe	1250	L	3	3:24.353	DNF	1:04.896	71.006
DNF	42	David MEIKLEIOHN	Ford Sedan	1250	1	2	2.19 720	DNF	1.06 754	69 030

Margin of Victory	Avg. Speed	Best Lap Tm	Best Spd	Best Lap by	
3.743	72.593	1:02.042	74.272	5 - Steven McGILL	

Clerk of the Course - Steve Burns

Sig.

Orbits 4

www.amb-it.com

www.mylaps.com

Chief Timekeeper - David Sharp (SMART)

Licensed to: SMART

Times on www.mylaps.com & www.smart-timing.co.uk Printed: 10/09/2012 20:32:20

Time

Legends

Race 1 - 1st Heat

Race (8 Laps) started at 11:37:37

Knockhill	1.2	280	Mi	les
09/09/	/20	12	11	:30

Lap Tm

Lap

Time of Day

Lap	Lap Tm	Diff	Time of Day
(91) Daniel I	McKAY		
1	1:08.407	+6.141	11:38:47.304
2	1:02.898	+0.632	11:39:50.202
3	1:02.446	+0.180	11:40:52.648
4	1:02.605	+0.339	11:41:55.253
5	1:02.266		11:42:57.519
6	1:02.432	+0.166	11:43:59.951
7	1:02.610	+0.344	11:45:02.561
8	1:02.407	+0.141	11:46:04.968
(2) Kieran G	ALLACHER		
1	1:08.711	+5.922	11:38:47.263
2	1:03.547	+0.758	11:39:50.810
3	1:02.921	+0.132	11:40:53.731
4	1:02.930	+0.141	11:41:56.661
5	1:02.789		11:42:59.450
6	1:02.880	+0.091	11:44:02.330
7	1:03.117	+0.328	11:45:05.447
8	1:03.264	+0.475	11:46:08.711
(44) Andrew	DONALD		
1	1:11.570	+9.190	11:38:51.157
2	1:05.309	+2.929	11:39:56.466
3	1:02.659	+0.279	11:40:59.125
4	1:02.845	+0.465	11:42:01.970
5	1:02.515	+0.135	11:43:04.485
6	1:02.380		11:44:06.865
7	1:02.845	+0.465	11:45:09.710
8	1:03.292	+0.912	11:46:13.002
(17) Billy W	AIT		
1	1:09.841	+7.747	11:38:49.246
2	1:04.203	+2.109	11:39:53.449
3	1:03.766	+1.672	11:40:57.215
4	1:03.515	+1.421	11:42:00.730
5	1:02.764	+0.670	11:43:03.494
6	1:02.695	+0.601	11:44:06.189
7	1:02.094		11:45:08.283
8	1:17.008	+14.914	11:46:25.291
(6) John BU			
1	1:10.250	+5.262	11:38:48.230
2	1:05.255	+0.267	11:39:53.485
3	1:06.703	+1.715	11:41:00.188
4	1:04.988		11:42:05.176
5	1:05.118	+0.130	11:43:10.294
6	1:05.111	+0.123	11:44:15.405
7	1:05.499	+0.511	11:45:20.904
8	1:05.948	+0.960	11:46:26.852
(90) Mark LE			
1	1:14.132	+7.648	11:38:52.097
2	1:06.484		11:39:58.581
3	1:06.706	+0.222	11:41:05.287
4	1:07.952	+1.468	11:42:13.239
5	1:08.518	+2.034	11:43:21.757
6	1:07.845	+1.361	11:44:29.602
7	1:08.120	+1.636	11:45:37.722
0	4 07 707	. 4 040	44 40 45 540

Lap	Lap Tm	Diff	Time of Day
(5) Steven N	/lcGILL		
1	1:09.088	+7.046	11:38:49.147
2	1:04.044	+2.002	11:39:53.191
3	1:03.939	+1.897	11:40:57.130
4	1:03.486	+1.444	11:42:00.616
5	1:03.296	+1.254	11:43:03.912
6	1:02.930	+0.888	11:44:06.842
7	1:02.042		11:45:08.884
(26) Scott H	YNDS		
1	1:09.277	+4.381	11:38:48.423
2	1:04.896		11:39:53.319
3	1:08.185	+3.289	11:41:01.504
(42) David N	MEIKLEJOHN		
1	1:11.699	+4.945	11:38:50.117
2	1:06.754		11:39:56.871

Clerk of the Course - Steve Burns

1:07.797

Sig. Tin

Chief Timekeeper - David Sharp (SMART)

Times on www.mylaps.com & www.smart-timing.co.uk

+1.313

11:46:45.519

Printed: 10/09/2012 20:32:44

Orbits 4

www.amb-it.com www.mylaps.com

Lapchart

Legends

Race 1 - 1st Heat

Race (8 Laps) started at 11:37:37

Knockhill 1.280 Miles 09/09/2012 11:30



Competitors		Lap	s							
		0	1	2	3	4	5	6	7	
Mark LEES (90)	1	90	2	91	91	91	91	91	91	Ş
John BUSHBY (6)	2	6	91	2	2	2	2	2	2	
David MEIKLEJOHN (42)	3	42	6	5	5	5	17	17	17	4
Kieran GALLACHER (2)	4	2	26	26	17	17	5	5	5	1
Daniel McKAY (91)	5	91	5	17	44	44	44	44	44	
Scott HYNDS (26)	6	26	17	6	6	6	6	6	6	ç
Billy WAIT (17)	7	17	42	44	26	90	90	90	90	
Andrew DONALD (44)	8	44	44	42	90					
Steven McGILL (5)	9	5	90	90						

Clerk of the Course - Steve Burns

Time

Chief Timekeeper - David Sharp (SMART)

Times on www.mylaps.com & www.smart-timing.co.uk

Printed: 10/09/2012 20:32:52

Sig.

Orbits 4 www.amb-it.com

www.mylaps.com Licensed to: SMART

Sorted on Laps

David Leslie Formula Ford

Knockhill 1.280 Miles

Race 2 - 1st Race

09/09/2012 11:50

Race (10 Laps) started at 11:56:47

Pos	No.	Name	Make/Model	CC	Class Code	Laps	Total Tm	Diff	Best Tm	Best Spd
1	33	Graham CARROLL	Van Diemen RF91	1600	FF16	10	9:26.529		56.036	82.233
2	70	Ali DOW	Ray GRS09	1600	FF16	10	9:33.769	7.240	56.426	81.664
3	74	Ross McEWEN	Van Diemen RF92	1600	FF16	10	9:34.281	7.752	56.281	81.875
4	19	Michael GRAY	Vector	1600	FF16	10	9:34.947	8.418	56.431	81.657
5	27	Andrew PATERSON	Van Diemen RF92	1600	FF16	10	9:47.695	21.166	57.867	79.631
6	42	Scott HYNDS	Van Diemen	1600	FF16	10	9:55.735	29.206	58.079	79.340
7	22	Jonathan SINCLAIR	Ray GR07	1600	FF16	10	9:56.823	30.294	58.092	79.322
8	73	Kerr McEWEN	Van Diemen RF92	1600	FF16	10	10:01.566	35.037	58.328	79.002
9	8	Paul KOPEC	Ray GR08	1600	FF16	10	10:03.216	36.687	57.748	79.795
Not class	sified	0								
DNS	92	Matthew CHISHOLM	Van Diemen RF	1600	FF16			DNS		-

Margin of Victory Avg. Speed **Best Lap Tm Best Spd** Best Lap by 7.240 81.337 56.036 82.233 33 - Graham CARROLL

Clerk of the Course - Steve Burns

Sig.

Orbits 4

Chief Timekeeper - David Sharp (SMART)

Times on www.mylaps.com & www.smart-timing.co.uk

Time

Printed: 10/09/2012 20:24:56


www.amb-it.com www.mylaps.com

David Leslie Formula Ford

Race 2 - 1st Race

Race (10 Laps) started at 11:56:47

Knockhill 1.280 Miles 09/09/2012 11:50



Lap	Lap Tm	Diff	Time of Day	Lap	Lap Tm	Diff	Time of Day	1	_ap	Lap Tm	Diff	Time
				(42) Scott H	YNDS				-	•		
(33) Graham	CARROLL			1			11:57:53.663					
1			11:57:47.062	2	59.339	+1.260	11:58:53.002					
2	56.500	+0.464	11:58:43.562	3	58.622	+0.543	11:59:51.624					
3	56.557	+0.521	11:59:40.119	4	59.096	+1.017	12:00:50.720					
4	56.302	+0.266	12:00:36.421	5	59.488	+1.409	12:01:50.208					
5	56.063	+0.027	12:01:32.484	6	59.035	+0.956	12:02:49.243					
6	56.222	+0.186	12:02:28.706	7	58.878	+0.799	12:03:48.121					
7	56.554	+0.518	12:03:25.260	8	58.320	+0.241	12:04:46.441					
8	56.159	+0.123	12:04:21.419	9	58.301	+0.222	12:05:44.742					
9	56.160	+0.124	12:05:17.579	10	58.079		12:06:42.821					
10	56.036		12:06:13.615	(22) Jonatha	n SINCLAIR							
(70) Ali DOW				1	III SINCLAIN		11:57:53.993					
1			11:57:48.137	2	1:00.256	+2.164	11:58:54.249					
2	57.162	+0.736	11:58:45.299	3	1:00.350	+2.258	11:59:54.599					
3	56.554	+0.128	11:59:41.853	4	58.645	+0.553	12:00:53.244					
4	56.426		12:00:38.279	5	58.269	+0.177	12:01:51.513					
5	57.150	+0.724	12:01:35.429	6	58.887	+0.795	12:02:50.400					
6	57.745	+1.319	12:02:33.174	7	58.339	+0.247	12:03:48.739					
7	56.654	+0.228	12:03:29.828	8	58.313	+0.221	12:04:47.052					
8	57.185	+0.759	12:04:27.013	9	58.765	+0.673	12:05:45.817					
9	57.352	+0.926	12:05:24.365	10	58.092		12:06:43.909					
10	56.490	+0.064	12:06:20.855									
				(73) Kerr Mo	EWEN							
(74) Ross McI	EWEN			1			11:57:52.808					
1			11:57:47.957	2	59.978	+1.650	11:58:52.786					
2	57.057	+0.776	11:58:45.014	3	1:02.465	+4.137	11:59:55.251					
3	56.555	+0.274	11:59:41.569	4	1:00.117	+1.789	12:00:55.368					
4	56.523	+0.242	12:00:38.092	5	59.044	+0.716	12:01:54.412					
5	57.202	+0.921	12:01:35.294	6	58.944	+0.616	12:02:53.356					
6	57.486	+1.205	12:02:32.780	7	59.861	+1.533	12:03:53.217					
7	56.724	+0.443	12:03:29.504	8	58.637	+0.309	12:04:51.854					
8	57.374	+1.093	12:04:26.878	9	58.470	+0.142	12:05:50.324					
9	58.208	+1.927	12:05:25.086	10	58.328		12:06:48.652					
10	56.281		12:06:21.367									
(40) Mishaal	2047			(8) Paul KOI	PEC		44.57.50.500					
(19) Michael (JRAY		44.57.40.000	1	4.00.000	.0.545	11:57:53.590					
1	E7.00E	.0.624	11:57:48.896	2	1:00.263	+2.515	11:58:53.853					
2	57.065 56.874	+0.634	11:58:45.961	3	58.770 58.310	+1.022	11:59:52.623					
3 4	56.874 56.684	+0.443	11:59:42.835	4 5	58.310 59.451	+0.562 +1.703	12:00:50.933					
5	57.186	+0.253 +0.755	12:00:39.519 12:01:36.705	6	59.451 1:00.059	+2.311	12:01:50.384 12:02:50.443					
6	57.133	+0.755	12:01:36.705	7	1:00.059	+6.616	12:02:50:443					
7	56.431	+0.702	12:03:30.269	8	58.813	+1.065	12:04:53.620					
8	56.989	+0.558	12:04:27.258	9	57.748	+1.005	12:04:55:51					
9	58.268	+1.837	12:04:27:236	10	58.934	+1.186	12:06:50.302					
10	56.507	+0.076	12:06:22.033	10	36.934	+1.100	12.00.50.502					
10	30.307	+0.070	12.00.22.033									
(27) Andrew F	PATERSON											
1			11:57:50.571									
2	58.732	+0.865	11:58:49.303									
3	58.478	+0.611	11:59:47.781									
4	58.348	+0.481	12:00:46.129									
5	58.392	+0.525	12:01:44.521									
6	58.271	+0.404	12:02:42.792									
7	57.959	+0.092	12:03:40.751									
8	57.867		12:04:38.618									
9	58.102	+0.235	12:05:36.720									
10	58.061	+0.194	12:06:34.781					1				
10	00.001	10.10-1	12.00.04.701									

Clerk of the Course - Steve Burns

Time

Chief Timekeeper - David Sharp (SMART)

Times on www.mylaps.com & www.smart-timing.co.uk

Printed: 10/09/2012 20:25:40

Sig.

www.amb-it.com www.mylaps.com

Orbits 4


Lapchart

David Leslie Formula Ford

Race 2 - 1st Race

Race (10 Laps) started at 11:56:47

Knockhill 1.280 Miles 09/09/2012 11:50



Competitors		Lap	s								
		1	2	3	4	5	6	7	8	9	10
Graham CARROLL (33)	1	33	33	33	33	33	33	33	33	33	33
Ross McEWEN (74)	2	74	74	74	74	74	74	74	74	70	70
Ali DOW (70)	3	70	70	70	70	70	70	70	70	74	74
Michael GRAY (19)	4	19	19	19	19	19	19	19	19	19	19
Andrew PATERSON (27)	5	27	27	27	27	27	27	27	27	27	27
Kerr McEWEN (73)	6	73	73	42	42	42	42	42	42	42	42
Paul KOPEC (8)	7	8	42	8	8	8	22	22	22	22	22
Scott HYNDS (42)	8	42	8	22	22	22	8	73	73	73	73
Jonathan SINCLAIR (22)	9	22	22	73	73	73	73	8	8	8	8
_	10										

Clerk of the Course - Steve Burns

Time

Chief Timekeeper - David Sharp (SMART)

Times on www.mylaps.com & www.smart-timing.co.uk

Printed: 10/09/2012 20:25:50

Sig.

www.amb-it.com www.mylaps.com

Orbits 4

KMSC Beatson Building Supplies Speedfair Knockhill 1.280 Miles David Leslie Formula Ford Race 5 - 2nd Race 09/09/2012 14:00 Race (10 Laps) POLE POSITION 33 Graham CARROLL 70 Ali DOW 3 74 Ross McEWEN 19 Michael GRAY 5 6 27 Andrew PATERSON 42 Scott HYNDS 10 22 Jonathan SINCLAIR 73 Kerr McEWEN 10 8 Paul KOPEC 92 Matthew CHISHOLM

Clerk of the Course - Steve Burns

Sig.

Chief Timekeeper - David Sharp (SMART)

Times on www.mylaps.com & www.smart-timing.co.uk

Printed: 10/09/2012 20:26:10

Orbits 4 www.amb-it.com

www.mylaps.com

Sorted on Laps

Knockhill 1.280 Miles **Classics** Race 3 - 1st Race

09/09/2012 13:15

Race (15 Laps) started at 13:22:54

Pos	No.	Name	Make/Model	CC	Class	Laps	Total Tm	Diff	Best Tm	Best Spd
1	8	Mike CONNON	Lotus 754	2000	SC	15	15:29.053		1:01.109	75.406
2	25	Willie ROBERTSON	Datsun 240Z	2300	SC	15	15:41.609	12.556	1:01.798	74.566
3	21	Tom WILSON	Ford Escort Mk1	1600	SC	15	16:25.120	56.067	1:03.051	73.084
4	10	Andy WALKER	Triumph Sport	1600	SC	15	16:26.385	57.332	1:03.603	72.449
5	11	Ian MORTON	MG Midget	1500	SC	15	16:28.759	59.706	1:04.604	71.327
6	61	Steve UPHILL	Ford Fiesta MK1	1600	SC	14	15:40.439	1 Lap	1:06.053	69.762
7	33	Cameron GILMOUR	Austin A30	1340	SC	14	16:04.591	1 Lap	1:07.856	67.909
Not class	sified	0								
DNF	12	Warren DUNBAR	Jaguar XJS	4500	SC	9	9:37.967	DNF	1:03.051	73.084
DNS	39	Harry SIMPSON	Ginetta G4R	1600	SC			DNS		-

Margin of Victory	Avg. Speed	Best Lap Tm	Best Spd	Best Lap by
12.556	74.398	1:01.109	75.406	8 - Mike CONNON

Clerk of the Course - Steve Burns

Sig.

Orbits 4

www.mylaps.com Licensed to: SMART

www.amb-it.com

Chief Timekeeper - David Sharp (SMART) Times on www.mylaps.com & www.smart-timing.co.uk Printed: 10/09/2012 20:36:29

Time

Classics

Race 3 - 1st Race

Race (15 Laps) started at 13:22:54

	•						
Lap	Lap Tm	Diff	Time of Day	Lap	Lap Tm	Diff	Time of Day
				9	1:06.105	+2.502	13:32:51.919
(8) Mike COI	NON			10	1:06.007	+2.404	13:33:57.926
1			13:23:59.086	11	1:05.476	+1.873	13:35:03.402
2	1:01.297	+0.188	13:25:00.383	12	1:04.749	+1.146	13:36:08.151
3	1:01.109		13:26:01.492	13	1:04.606	+1.003	13:37:12.757
4	1:01.438	+0.329	13:27:02.930	14	1:03.603		13:38:16.360
5	1:01.493	+0.384	13:28:04.423	15	1:04.805	+1.202	13:39:21.165
6	1:01.664	+0.555	13:29:06.087				
7	1:01.913	+0.804	13:30:08.000	(11) Ian MO	RTON		
8	1:01.552	+0.443	13:31:09.552	1			13:24:05.685
9	1:01.543	+0.434	13:32:11.095	2	1:05.675	+1.071	13:25:11.360
10	1:01.415	+0.306	13:33:12.510	3	1:05.619	+1.015	13:26:16.979
11	1:02.260	+1.151	13:34:14.770	4	1:06.316	+1.712	13:27:23.295
12	1:01.882	+0.773	13:35:16.652	5	1:06.033	+1.429	13:28:29.328
13	1:01.921	+0.812	13:36:18.573	6	1:05.121	+0.517	13:29:34.449
14	1:01.979	+0.870	13:37:20.552	7	1:04.898	+0.294	13:30:39.347
15	1:03.281	+2.172	13:38:23.833	8	1:06.905	+2.301	13:31:46.252
				9	1:06.332	+1.728	13:32:52.584
(25) Willie R	OBERTSON			10	1:05.864	+1.260	13:33:58.448
1			13:24:02.847	11	1:05.834	+1.230	13:35:04.282
2	1:02.669	+0.871	13:25:05.516	12	1:04.769	+0.165	13:36:09.051
3	1:02.188	+0.390	13:26:07.704	13	1:04.604		13:37:13.655
4	1:02.270	+0.472	13:27:09.974	14	1:04.908	+0.304	13:38:18.563
5	1:02.046	+0.248	13:28:12.020	15	1:04.976	+0.372	13:39:23.539
6	1:02.269	+0.471	13:29:14.289				
7	1:01.798		13:30:16.087	(61) Steve U	JPHILL		
8	1:02.447	+0.649	13:31:18.534	1			13:24:08.250
9	1:02.573	+0.775	13:32:21.107	2	1:07.080	+1.027	13:25:15.330
10	1:02.323	+0.525	13:33:23.430	3	1:06.835	+0.782	13:26:22.165
11	1:01.909	+0.111	13:34:25.339	4	1:07.320	+1.267	13:27:29.485
12	1:02.828	+1.030	13:35:28.167	5	1:06.679	+0.626	13:28:36.164
13	1:02.676	+0.878	13:36:30.843	6	1:06.751	+0.698	13:29:42.915
14	1:02.309	+0.511	13:37:33.152	7	1:06.420	+0.367	13:30:49.335
15	1:03.237	+1.439	13:38:36.389	8	1:07.423	+1.370	13:31:56.758
				9	1:06.072	+0.019	13:33:02.830
(21) Tom WI	LSON			10	1:06.232	+0.179	13:34:09.062
1			13:24:03.592	11	1:06.267	+0.214	13:35:15.329
2	1:03.349	+0.298	13:25:06.941	12	1:07.375	+1.322	13:36:22.704
3	1:03.301	+0.250	13:26:10.242	13	1:06.462	+0.409	13:37:29.166
4	1:03.405	+0.354	13:27:13.647	14	1:06.053		13:38:35.219
5	1:03.051		13:28:16.698	(0.0)			
6	1:03.284	+0.233	13:29:19.982	<u>` '</u>	on GILMOUR		
7	1:03.449	+0.398	13:30:23.431	1	4 00 400	0.000	13:24:10.124
8	1:03.169	+0.118	13:31:26.600	2	1:08.189	+0.333	13:25:18.313
9	1:03.570	+0.519	13:32:30.170	3	1:08.744	+0.888	13:26:27.057
10	1:13.470	+10.419	13:33:43.640	4	1:08.407	+0.551	13:27:35.464
11	1:08.862	+5.811	13:34:52.502	5	1:08.089	+0.233	13:28:43.553
12	1:11.291	+8.240	13:36:03.793	6	1:08.349	+0.493	13:29:51.902
13	1:06.972	+3.921	13:37:10.765	7	1:08.275	+0.419	13:31:00.177
14	1:03.889	+0.838	13:38:14.654	8	1:07.975	+0.119	13:32:08.152
15	1:05.246	+2.195	13:39:19.900	9	1:08.641	+0.785	13:33:16.793
(10) 1	AL KED			10	1:07.856	11 140	13:34:24.649
(10) Andy W	ALNEK		10,04,07,004	11	1:08.998	+1.142	13:35:33.647
1	1.04.057	14.054	13:24:07.281	12	1:08.454	+0.598	13:36:42.101
2	1:04.957	+1.354	13:25:12.238	13	1:08.375	+0.519	13:37:50.476
3	1:05.315	+1.712	13:26:17.553	14	1:08.895	+1.039	13:38:59.371
4	1:05.407	+1.804	13:27:22.960	(40) 14/-	DUNDAD		
5	1:05.370	+1.767	13:28:28.330	(12) Warren	DUNRAK		12:24:04 024
6	1:05.066	+1.463	13:29:33.396	1	1.02 407	.0.440	13:24:04.631
7 o	1:05.409	+1.806	13:30:38.805	2	1:03.497	+0.446	13:25:08.128

Lap	Lap Tm	Diff	Time of Day
4	1:03.295	+0.244	13:27:14.646
5	1:03.051		13:28:17.697
6	1:03.313	+0.262	13:29:21.010
7	1:03.447	+0.396	13:30:24.457
8	1:03.658	+0.607	13:31:28.115
9	1:04.632	+1.581	13:32:32.747

Knockhill 1.280 Miles

09/09/2012 13:15

Clerk of the Course - Steve Burns

1:07.009

Sig. Tim

Chief Timekeeper - David Sharp (SMART)

Times on www.mylaps.com & www.smart-timing.co.uk

+3.406

13:31:45.814

1:03.223

+0.172

13:26:11.351

Printed: 10/09/2012 20:36:46

Orbits 4

www.amb-it.com www.mylaps.com

Lapchart

Knockhill 1.280 Miles **Classics** Race 3 - 1st Race

09/09/2012 13:15

Race (15 Laps) started at 13:22:54

Competitors		Lap	s													
		1	2	3	4	5	6	7	8	9	10	11	12	13	14	15
Mike CONNON (8)	1	8	8	8	8	8	8	8	8	8	8	8	8	8	8	8
Willie ROBERTSON (25)	2	25	25	25	25	25	25	25	25	25	25	25	25	25	25	25
Tom WILSON (21)	3	21	21	21	21	21	21	21	21	21	21	21	21	21	21	21
Warren DUNBAR (12)	4	12	12	12	12	12	12	12	12	12	10	10	10	10	10	10
Ian MORTON (11)	5	11	11	11	10	10	10	10	10	10	11	11	11	11	11	11
Andy WALKER (10)	6	10	10	10	11	11	11	11	11	11	61	61	61	61	61	
Steve UPHILL (61)	7	61	61	61	61	61	61	61	61	61	33	33	33	33	33	
Cameron GILMOUR (33)	8	33	33	33	33	33	33	33	33	33	='					
-	9															

Clerk of the Course - Steve Burns

Chief Timekeeper - David Sharp (SMART)

Times on www.mylaps.com & www.smart-timing.co.uk

Printed: 10/09/2012 20:36:56

Sig.

Orbits 4 www.amb-it.com

www.mylaps.com Licensed to: SMART

KMSC Beatson Building Supplies Speedfair Knockhill 1.280 Miles Classics Race 7 - Final 09/09/2012 15:30 Race (15 Laps) started at 15:33:23 POLE POSITION 8 Mike CONNON 25 Willie ROBERTSON 3 10 Andy WALKER 11 Ian MORTON 6 61 Steve UPHILL 33 Cameron GILMOUR 12 Warren DUNBAR 39 Harry SIMPSON

21 Jimmy CROW 15

Orbits 4

Sig.

Chief Timekeeper - David Sharp (SMART)

Times on www.mylaps.com & www.smart-timing.co.uk

Printed: 10/09/2012 20:37:39

www.amb-it.com www.mylaps.com

Sorted on Laps

Race 4 - 2nd Heat

Legends

Knockhill 1.280 Miles

09/09/2012 13:40

Race (8 Laps) started at 13:44:38

Pos	No.	Name	Make/Model	CC	Class	Laps	Total Tm	Diff	Best Tm	Best Spd
1	91	Daniel McKAY	Chevy Sedan	1250	L	8	8:25.078		1:02.154	74.138
2	44	Andrew DONALD	Ford Sedan	1250	L	8	8:33.057	7.979	1:01.824	74.534
3	5	Steven McGILL	Ford Coupe	1250	L	8	8:33.438	8.360	1:02.250	74.024
4	17	Billy WAIT	Ford Saloon	1250	L	8	8:43.344	18.266	1:02.792	73.385
5	2	Kieran GALLACHER	Ford Coupe	1250	L	8	8:47.921	22.843	1:03.125	72.998
6	6	John BUSHBY	Chevy Salon	1250	L	8	8:56.994	31.916	1:05.791	70.040
7	42	David MEIKLEJOHN	Ford Sedan	1250	L	8	9:06.539	41.461	1:04.901	71.000
8	90	Mark LEES	Dodge	1250	L	8	9:07.898	42.820	1:07.272	68.498
Not class	sified	0								
DNS	26	Scott HYNDS	Ford Coupe	1250	1			DNS		_

Announcements

AMENDED RESULT - Car No 5 total time includes 1 second penalty.

Margin of Victory	Avg. Speed	Best Lap Tm	Best Spd	Best Lap by	
7.979	72.987	1:01.824	74.534	44 - Andrew DONALD	

Clerk of the Course - Steve Burns

Orbits 4

Sig. Time

Chief Timekeeper - David Sharp (SMART)

Times on www.mylaps.com & www.smart-timing.co.uk

Printed: 10/09/2012 20:33:05

www.amb-it.com www.mylaps.com

Legends

Race 4 - 2nd Heat

Race (8 Laps) started at 13:44:38

09/09/	′2012 ·	13:40
_		

Knockhill 1.280 Miles

Lap	Lap Tm	Diff	Time of Day	Lap	Lap Tm	Diff	Time of Day	Lap	Lap Tm
				(42) David N	MEIKLEJOHN				
(91) Daniel				1	1:12.911	+8.010	13:45:52.844		
1	1:07.728	+5.574	13:45:47.161	2	1:06.765	+1.864	13:46:59.609		
2	1:02.364	+0.210	13:46:49.525	3	1:07.017	+2.116	13:48:06.626		
3	1:02.315	+0.161	13:47:51.840	4	1:04.901		13:49:11.527		
4	1:02.191	+0.037	13:48:54.031	5	1:15.611	+10.710	13:50:27.138		
5	1:02.484	+0.330	13:49:56.515	6	1:06.194	+1.293	13:51:33.332		
6	1:02.154		13:50:58.669	7	1:05.651	+0.750	13:52:38.983		
7	1:02.587	+0.433	13:52:01.256	8	1:06.222	+1.321	13:53:45.205		
8	1:02.488	+0.334	13:53:03.744						
				(90) Mark LE					
(44) Andrew				1	1:11.785	+4.513	13:45:52.426		
1	1:09.143	+7.319	13:45:48.134	2	1:07.975	+0.703	13:47:00.401		
2	1:03.791	+1.967	13:46:51.925	3	1:08.478	+1.206	13:48:08.879		
3	1:04.875	+3.051	13:47:56.800	4	1:07.375	+0.103	13:49:16.254		
4	1:03.215	+1.391	13:49:00.015	5	1:07.457	+0.185	13:50:23.711		
5	1:01.824		13:50:01.839	6	1:07.272		13:51:30.983		
6	1:03.614	+1.790	13:51:05.453	7	1:07.912	+0.640	13:52:38.895		
7	1:02.599	+0.775	13:52:08.052	8	1:07.669	+0.397	13:53:46.564		
8	1:03.671	+1.847	13:53:11.723						
(5) Steven M			10.15.10.000						
1	1:08.140	+5.890	13:45:48.938						
2	1:03.080	+0.830	13:46:52.018						
3	1:04.401	+2.151	13:47:56.419						
4	1:03.042	+0.792	13:48:59.461						
5	1:02.250		13:50:01.711						
6	1:03.088	+0.838	13:51:04.799						
7	1:02.849	+0.599	13:52:07.648						
8	1:03.456	+1.206	13:53:11.104						
(17) Billy W.		.6.266	13:45:48.078						
1	1:09.058	+6.266							
2	1:03.466	+0.674	13:46:51.544						
3	1:14.446	+11.654	13:48:05.990						
4	1:03.512	+0.720	13:49:09.502						
5	1:03.263	+0.471	13:50:12.765						
6	1:03.114	+0.322	13:51:15.879						
7	1:02.792	0.545	13:52:18.671						
8	1:03.339	+0.547	13:53:22.010						
(2) Kieran G	SALLACHER								
1	1:20.245	+17.120	13:45:59.871						
2	1:03.757	+0.632	13:47:03.628						
3	1:04.302	+1.177	13:48:07.930						
4	1:03.125		13:49:11.055						
5	1:05.125	+2.169	13:50:16.349						
6	1:03.179	+0.054	13:51:19.528						
7	1:03.179	+0.054	13:52:22.709						
r R	1:03.161	+0.056	13:53:26.587						
0	1.03.070	+0.733	10.00.20.001						
(6) John BU	JSHBY								
1	1:10.599	+4.808	13:45:50.843						
2	1:05.975	+0.184	13:46:56.818						
3	1:07.077	+1.286	13:48:03.895						
4	1:06.501	+0.710	13:49:10.396						
5	1:05.848	+0.057	13:50:16.244						
-	1:06.111	+0.320	13:51:22.355						
6									
6 7	1:07.514	+1.723	13:52:29.869						

Clerk of the Course - Steve Burns

Sig. Tir

Chief Timekeeper - David Sharp (SMART)

Times on www.mylaps.com & www.smart-timing.co.uk

Printed: 10/09/2012 20:33:15

Orbits 4

Time of Day

www.amb-it.com www.mylaps.com

Lapchart

Legends

Race 4 - 2nd Heat

Race (8 Laps) started at 13:44:38

Knockhill 1.280 Miles

09/09/2012 13:40

(Competitors
	Andrew DONALD (44)
	Billy WAIT (17)
	Daniel McKAY (91)
	Kieran GALLACHER (2)
	David MEIKLEJOHN (42)
,	John BUSHBY (6)
	Mark LEES (90)
	Steven McGILL (5)

	Lap	s							
	0	1	2	3	4	5	6	7	8
1	44	91	91	91	91	91	91	91	91
2	17	17	17	5	5	5	5	5	5
3	91	44	44	44	44	44	44	44	44
4	2	5	5	6	17	17	17	17	17
5	42	6	6	17	6	6	2	2	2
6	6	90	42	42	2	2	6	6	6
7	90	42	90	2	42	90	90	90	42
8	5	2	2	90	90	42	42	42	90
9									

Clerk of the Course - Steve Burns

Chief Timekeeper - David Sharp (SMART)

Times on www.mylaps.com & www.smart-timing.co.uk

Printed: 10/09/2012 20:33:26

Sig.

Orbits 4 www.amb-it.com

www.mylaps.com Licensed to: SMART

Sorted on Laps

David Leslie Formula Ford

Knockhill 1.280 Miles

Race 5 - 2nd Race

09/09/2012 14:00

Race (10 Laps) started at 14:03:11

Pos	No.	Name	Make/Model	CC	Class Code	Laps	Total Tm	Diff	Best Tm	Best Spd
1	33	Graham CARROLL	Van Diemen RF91	1600	FF16	10	9:26.443		55.926	82.395
2	70	Ali DOW	Ray GRS09	1600	FF16	10	9:28.864	2.421	56.270	81.891
3	19	Michael GRAY	Vector	1600	FF16	10	9:38.985	12.542	56.842	81.067
4	74	Ross McEWEN	Van Diemen RF92	1600	FF16	10	9:39.333	12.890	57.056	80.763
5	27	Andrew PATERSON	Van Diemen RF92	1600	FF16	10	9:52.327	25.884	58.104	79.306
6	22	Jonathan SINCLAIR	Ray GR07	1600	FF16	10	9:57.734	31.291	58.330	78.999
7	42	Scott HYNDS	Van Diemen	1600	FF16	10	10:01.108	34.665	58.358	78.961
8	73	Kerr McEWEN	Van Diemen RF92	1600	FF16	10	10:07.123	40.680	58.755	78.427
Not clas	sified	0								
DNF	8	Paul KOPEC	Ray GR08	1600	FF16	7	7:01.958	DNF	58.810	78.354
DNS	92	Matthew CHISHOLM	Van Diemen RF	1600	FF16			DNS		-

Margin of Victory	Avg. Speed	Best Lap Tm	Best Spd	Best Lap by
2.421	81.350	55.926	82.395	33 - Graham CARROLL

Clerk of the Course - Steve Burns

Orbits 4

Sig. Time

Chief Timekeeper - David Sharp (SMART)

Times on www.mylaps.com & www.smart-timing.co.uk

Printed: 10/09/2012 20:29:25


www.amb-it.com www.mylaps.com

David Leslie Formula Ford

Race 5 - 2nd Race

Race (10 Laps) started at 14:03:11

Knockhill 1.280 Miles 09/09/2012 14:00



Time of Day

Diff

Race (io Laps)	Starteu a	t 14:03:11								_
Lap	Lap Tm	Diff	Time of Day		Lap	Lap Tm	Diff	Time of Day	 Lap	Lap Tm	
				(22)	Jonatha	n SINCLAIR				·	
(33) Graham	CARROLL			<u> </u>	1			14:04:17.662			
1			14:04:11.510		2	58.947	+0.617	14:05:16.609			
2	56.260	+0.334	14:05:07.770		3	1:00.360	+2.030	14:06:16.969			
3	56.214	+0.288	14:06:03.984		4	59.389	+1.059	14:07:16.358			
4	56.178	+0.252	14:07:00.162		5	59.150	+0.820	14:08:15.508			
5	56.077	+0.151	14:07:56.239		6	59.450	+1.120	14:09:14.958			
6	56.278	+0.352	14:08:52.517		7	58.879	+0.549	14:10:13.837			
7	55.926		14:09:48.443		8	58.330		14:11:12.167			
8	56.091	+0.165	14:10:44.534		9	58.592	+0.262	14:12:10.759			
9	56.197	+0.271	14:11:40.731		10	58.965	+0.635	14:13:09.724			
10	57.702	+1.776	14:12:38.433								
(70) Ali DOW	,			(42)	Scott H\	ANDS		14:04:16.379			
1			14:04:12.006		2	59.890	+1.532	14:05:16.269			
2	56.862	+0.592	14:05:08.868		3	1:01.621	+3.263	14:06:17.890			
3	56.614	+0.344	14:06:05.482		4	1:01.678	+3.203	14:07:19.568			
4	56.592	+0.322	14:07:02.074		5	58.822	+0.464	14:08:18.390			
5	56.482	+0.212	14:07:58.556		6	59.412	+1.054	14:09:17.802			
6	56.405	+0.135	14:08:54.961		7	59.274	+0.916	14:10:17.076			
7	56.377	+0.107	14:09:51.338		8	58.446	+0.088	14:11:15.522			
8	56.274	+0.004	14:10:47.612		9	58.358		14:12:13.880			
9	56.972	+0.702	14:11:44.584		10	59.218	+0.860	14:13:13.098			
10	56.270		14:12:40.854								
				(73)	Kerr Mcl	EWEN					
(19) Michael	GRAY				1			14:04:24.037			
1			14:04:14.007		2	59.764	+1.009	14:05:23.801			
2	57.440	+0.598	14:05:11.447		3	59.307	+0.552	14:06:23.108			
3	57.176	+0.334	14:06:08.623		4	59.647	+0.892	14:07:22.755			
4	56.885	+0.043	14:07:05.508		5	59.822	+1.067	14:08:22.577			
5	56.842		14:08:02.350		6	59.826	+1.071	14:09:22.403			
6	57.106	+0.264	14:08:59.456		7	59.633	+0.878	14:10:22.036			
7	57.432	+0.590	14:09:56.888		8	59.487	+0.732	14:11:21.523			
8	57.456	+0.614	14:10:54.344		9	58.755	. 0.000	14:12:20.278			
9 10	58.893 57.738	+2.051 +0.896	14:11:53.237 14:12:50.975		10	58.835	+0.080	14:13:19.113			
10	31.130	+0.696	14.12.50.975	(8) F	aul KOF	PEC					
(74) Ross Mo	EWEN			(0)	1			14:04:17.312			
1			14:04:13.254		2	59.625	+0.815	14:05:16.937			
2	57.323	+0.267	14:05:10.577		3	59.704	+0.894	14:06:16.641			
3	57.056		14:06:07.633		4	59.757	+0.947	14:07:16.398			
4	57.231	+0.175	14:07:04.864		5	59.293	+0.483	14:08:15.691			
5	57.192	+0.136	14:08:02.056		6	59.447	+0.637	14:09:15.138			
6	57.267	+0.211	14:08:59.323		7	58.810		14:10:13.948			
7	57.422	+0.366	14:09:56.745								
8	57.581	+0.525	14:10:54.326								
9	58.941	+1.885	14:11:53.267								
10	58.056	+1.000	14:12:51.323								
(27) Andrew	P∆TERSON										
1	, , , LINGOIN		14:04:15.508								
2	58.503	+0.399	14:05:14.011								
3	58.960	+0.856	14:06:12.971								
4	59.021	+0.917	14:07:11.992								
5	58.531	+0.427	14:08:10.523								
6	58.213	+0.109	14:09:08.736								
7	58.104		14:10:06.840								
8	58.354	+0.250	14:11:05.194								
9	59.249	+1.145	14:12:04.443								
10	59.874	+1.770	14:13:04.317								

Clerk of the Course - Steve Burns

Sig. Tir

Chief Timekeeper - David Sharp (SMART)

Times on www.mylaps.com & www.smart-timing.co.uk

Printed: 10/09/2012 20:29:35

Orbits 4

www.amb-it.com www.mylaps.com

Lapchart

David Leslie Formula Ford

Race 5 - 2nd Race

Race (10 Laps) started at 14:03:11

Knockhill 1.280 Miles 09/09/2012 14:00

Competitors
Graham CARROLL (33)
Ali DOW (70)
Ross McEWEN (74)
Michael GRAY (19)
Andrew PATERSON (27)
Scott HYNDS (42)
Paul KOPEC (8)
Jonathan SINCLAIR (22)
Kerr McEWEN (73)

	Lap	s								
	1	2	3	4	5	6	7	8	9	10
1	33	33	33	33	33	33	33	33	33	33
2	70	70	70	70	70	70	70	70	70	70
3	74	74	74	74	74	74	74	74	19	19
4	19	19	19	19	19	19	19	19	74	74
5	27	27	27	27	27	27	27	27	27	27
6	42	42	8	22	22	22	22	22	22	22
7	8	22	22	8	8	8	8	42	42	42
8	22	8	42	42	42	42	42	73	73	73
9	73	73	73	73	73	73	73			
10										

Printed: 10/09/2012 20:29:45

www.amb-it.com www.mylaps.com

KMSC Beatson Building Supplies Speedfair Knockhill 1.280 Miles David Leslie Formula Ford Race 8 - Final 09/09/2012 15:55 Race (10 Laps) started at 15:57:43 POLE POSITION 33 Graham CARROLL 70 Ali DOW 19 Michael GRAY 74 Ross McEWEN 5 6 27 Andrew PATERSON 22 Jonathan SINCLAIR 42 Scott HYNDS 73 Kerr McEWEN 10 8 Paul KOPEC 92 Matthew CHISHOLM

Clerk of the Course - Steve Burns

Chief Timekeeper - David Sharp (SMART)

Times on www.mylaps.com & www.smart-timing.co.uk

Printed: 10/09/2012 20:30:01

Sig.

Orbits 4 www.amb-it.com

www.mylaps.com

Sorted on Laps

Open Saloon Enduro Knockhill 1.280 Miles
Race 6 09/09/2012 14:20

Race (30 Laps) started at 14:25:02

- Redec	(apo, ota: tou at 1 1120102								
Pos	No.	Name	Make/Model	CC	Class	Laps	Total Tm	Diff	Best Tm	Best Spd
1	19	S BREWSTER / K BREWSTER	Mini Cooper	1600	MC	30	32:57.855		1:04.278	71.689
2	15	R WYLIE / K THIRWELL	Mini Cooper	1600	MC	30	33:09.500	11.645	1:04.014	71.984
3	9	S CLARKE / A LEITCH	Mini Cooper	1600	MC	30	33:17.117	19.262	1:04.199	71.777
4	20	K REID / R BORTHWICK	Mini Cooper	1600	MC	30	33:19.102	21.247	1:04.234	71.738
5	25	E BRUCE / G ORR	Mini Cooper	1600	MC	30	33:40.664	42.809	1:04.584	71.349
6	14	Alan WAUGH	Mini Cooper	1600	MC	30	33:44.310	46.455	1:04.650	71.276
7	7	Craig NOBLE	Mini Cooper	1600	MC	30	33:44.603	46.748	1:04.512	71.429
8	35	J BAIRD / S FORREST	Mini Cooper	1600	MC	30	33:59.841	1:01.986	1:04.826	71.083
Not class	sified	0								
DNF	23	Struan ROBERTSON	Mini Cooper	1600	MC	6	6:47.580	DNF	1:05.634	70.208

Margin of VictoryAvg. SpeedBest Lap TmBest SpdBest Lap by11.64569.8941:04.01471.98415 - R WYLIE / K THIRWELL

Clerk of the Course - Steve Burns

Orbits 4

Sig. Time

Chief Timekeeper - David Sharp (SMART)

Times on www.mylaps.com & www.smart-timing.co.uk

Printed: 10/09/2012 20:34:48

www.amb-it.com www.mylaps.com

Open Saloon Enduro

Race 6

Race (30 Laps) started at 14:25:02

Lap	Lap Tm	Diff	Time of Day	Lap	Lap Tm	Diff	Time of Day	Lap	Lap Tm	Diff	Time of Day
•	•			28	1:04.444	+0.430	14:56:02.595	25	1:04.845	+0.611	14:52:57.734
(19) S BREV	WSTER / K BRE	WSTER		29	1:04.875	+0.861	14:57:07.470	26	1:04.781	+0.547	14:54:02.515
1			14:26:11.946	30	1:04.950	+0.936	14:58:12.420	27	1:04.781	+0.190	14:55:06.939
2	1:05.127	+0.849	14:27:17.073					28	1:04.650	+0.416	14:56:11.589
3	1:04.278		14:28:21.351	(9) S CLA	ARKE / A LEITCH			29	1:04.967	+0.733	14:57:16.556
4	1:04.398	+0.120	14:29:25.749	1			14:26:12.804	30	1:05.466	+1.232	14:58:22.022
5	1:04.420	+0.142	14:30:30.169	2	1:05.196	+0.997	14:27:18.000				
6	1:04.586	+0.308	14:31:34.755	3	1:04.248	+0.049	14:28:22.248	(25) E BR	UCE / G ORR		
7	1:04.888	+0.610	14:32:39.643	4	1:04.199		14:29:26.447	1			14:26:15.454
8	1:04.524	+0.246	14:33:44.167	5	1:04.369	+0.170	14:30:30.816	2	1:05.266	+0.682	14:27:20.720
9	1:04.600	+0.322	14:34:48.767	6	1:04.774	+0.575	14:31:35.590	3	1:06.462	+1.878	14:28:27.182
10	1:04.525	+0.247	14:35:53.292	7	1:05.762	+1.563	14:32:41.352	4	1:05.657	+1.073	14:29:32.839
11	1:05.489	+1.211	14:36:58.781	8	1:06.480	+2.281	14:33:47.832	5	1:06.056	+1.472	14:30:38.895
12	1:04.613	+0.335	14:38:03.394	9	1:04.684	+0.485	14:34:52.516	6	1:05.611	+1.027	14:31:44.506
13	1:04.982	+0.704	14:39:08.376	10	1:05.265	+1.066	14:35:57.781	7	1:06.020	+1.436	14:32:50.526
14	1:04.907	+0.629	14:40:13.283	11	1:05.335	+1.136	14:37:03.116	8	1:06.210	+1.626	14:33:56.736
15	1:04.641	+0.363	14:41:17.924	12	1:04.552	+0.353	14:38:07.668	9	1:06.085	+1.501	14:35:02.821
16	1:05.460	+1.182	14:42:23.384	13	1:05.598	+1.399	14:39:13.266	10	1:09.041	+4.457	14:36:11.862
17	1:33.647	+29.369	14:43:57.031	14	1:43.709	+39.510	14:40:56.975	11	1:56.614	+52.030	14:38:08.476
18	1:05.101	+0.823	14:45:02.132	15	1:05.499	+1.300	14:42:02.474	12	1:05.029	+0.445	14:39:13.505
19	1:04.980	+0.702	14:46:07.112	16	1:06.871	+2.672	14:43:09.345	13	1:05.023	+0.439	14:40:18.528
20	1:04.924	+0.646	14:47:12.036	17	1:05.625	+1.426	14:44:14.970	14	1:04.613	+0.029	14:41:23.141
21	1:04.639	+0.361	14:48:16.675	18	1:05.019	+0.820	14:45:19.989	15	1:04.744	+0.160	14:42:27.885
22	1:05.284	+1.006	14:49:21.959	19	1:05.109	+0.910	14:46:25.098	16	1:04.610	+0.026	14:43:32.495
23	1:04.772	+0.494	14:50:26.731	20	1:05.029	+0.830	14:47:30.127	17	1:04.693	+0.109	14:44:37.188
24	1:04.728	+0.450	14:51:31.459	21	1:05.109	+0.910	14:48:35.236	18	1:04.762	+0.178	14:45:41.950
25	1:04.561	+0.283	14:52:36.020	22	1:05.070	+0.871	14:49:40.306	19	1:06.276	+1.692	14:46:48.226
26	1:04.532	+0.254	14:53:40.552	23	1:04.987	+0.788	14:50:45.293	20	1:05.723	+1.139	14:47:53.949
27	1:04.475	+0.197	14:54:45.027	24	1:05.233	+1.034	14:51:50.526	21	1:05.781	+1.197	14:48:59.730
28	1:04.472	+0.194	14:55:49.499	25	1:04.948	+0.749	14:52:55.474	22	1:04.804	+0.220	14:50:04.534
29	1:05.150	+0.872	14:56:54.649	26	1:04.901	+0.702	14:54:00.375	23	1:04.584		14:51:09.118
30	1:06.126	+1.848	14:58:00.775	27 28	1:04.989	+0.790	14:55:05.364	24	1:04.795	+0.211	14:52:13.913
(4E) D W/VI I	IE / K THIRWELI			29	1:04.783 1:04.851	+0.584 +0.652	14:56:10.147 14:57:14.998	25	1:04.978	+0.394	14:53:18.891
1	IE / K IHIKWELI	L	14:26:12.553	30	1:05.039	+0.840	14:58:20.037	26 27	1:04.791 1:05.196	+0.207 +0.612	14:54:23.682 14:55:28.878
2	1:05.335	+1.321	14:27:17.888	30	1.03.033	10.040	14.50.20.057	28	1:05.039	+0.455	14:56:33.917
3	1:05.017	+1.003	14:28:22.905	(20) K RF	EID / R BORTHWIG	CK C		29	1:04.677	+0.433	14:57:38.594
4	1:04.014		14:29:26.919	1	,		14:26:12.318	30	1:04.990	+0.406	14:58:43.584
5	1:04.270	+0.256	14:30:31.189	2	1:05.293	+1.059	14:27:17.611	00	1.04.000	10.400	14.00.40.004
6	1:04.649	+0.635	14:31:35.838	3	1:04.234		14:28:21.845	(14) Alan	WAUGH		
7	1:05.797	+1.783	14:32:41.635	4	1:04.353	+0.119	14:29:26.198	1			14:26:13.799
8	1:06.019	+2.005	14:33:47.654	5	1:04.331	+0.097	14:30:30.529	2	1:04.868	+0.218	14:27:18.667
9	1:04.304	+0.290	14:34:51.958	6	1:05.016	+0.782	14:31:35.545	3	1:05.040	+0.390	14:28:23.707
10	1:05.417	+1.403	14:35:57.375	7	1:05.727	+1.493	14:32:41.272	4	1:04.799	+0.149	14:29:28.506
11	1:04.889	+0.875	14:37:02.264	8	1:05.996	+1.762	14:33:47.268	5	1:04.650		14:30:33.156
12	1:04.285	+0.271	14:38:06.549	9	1:04.372	+0.138	14:34:51.640	6	1:05.010	+0.360	14:31:38.166
13	1:05.001	+0.987	14:39:11.550	10	1:05.890	+1.656	14:35:57.530	7	1:05.126	+0.476	14:32:43.292
14	1:04.511	+0.497	14:40:16.061	11	1:05.116	+0.882	14:37:02.646	8	1:04.929	+0.279	14:33:48.221
15	1:06.603	+2.589	14:41:22.664	12	1:05.369	+1.135	14:38:08.015	9	1:04.763	+0.113	14:34:52.984
16	1:46.655	+42.641	14:43:09.319	13	1:04.968	+0.734	14:39:12.983	10	1:05.334	+0.684	14:35:58.318
17	1:04.805	+0.791	14:44:14.124	14	1:05.283	+1.049	14:40:18.266	11	1:06.123	+1.473	14:37:04.441
18	1:04.044	+0.030	14:45:18.168	15	1:50.517	+46.283	14:42:08.783	12	2:08.911	+1:04.261	14:39:13.352
19	1:04.260	+0.246	14:46:22.428	16	1:05.565	+1.331	14:43:14.348	13	1:05.734	+1.084	14:40:19.086
20	1:04.308	+0.294	14:47:26.736	17	1:04.873	+0.639	14:44:19.221	14	1:05.140	+0.490	14:41:24.226
21	1:04.444	+0.430	14:48:31.180	18	1:04.582	+0.348	14:45:23.803	15	1:05.284	+0.634	14:42:29.510
22	1:04.477	+0.463	14:49:35.657	19	1:04.743	+0.509	14:46:28.546	16	1:04.961	+0.311	14:43:34.471
23	1:04.629	+0.615	14:50:40.286	20	1:04.819	+0.585	14:47:33.365	17	1:05.022	+0.372	14:44:39.493
24	1:04.222	+0.208	14:51:44.508	21	1:04.934	+0.700	14:48:38.299	18	1:05.104	+0.454	14:45:44.597
25 26	1:04.669 1:04.615	+0.655 +0.601	14:52:49.177 14:53:53 792	22	1:04.862 1:04.907	+0.628 +0.673	14:49:43.161 14:50:48.068	19	1:04.962	+0.312	14:46:49.559
/n		+0.000	14 2 1 2 1 / 4/	- /3		+110/3			1.UV 080	TU 310	77.77.67.678

Knockhill 1.280 Miles

09/09/2012 14:20

20

21

1:04.969

1:05.812

Clerk of the Course - Steve Burns

1:04.615

1:04.359

26

Sig. Chief Timekeeper - David Sharp (SMART)

+0.601

+0.345

14:53:53.792

14:54:58.151

23

1:04.907

1:04.821

+0.673

+0.587

14:50:48.068

14:51:52.889

Times on www.mylaps.com & www.smart-timing.co.uk

Printed: 10/09/2012 20:35:15

www.amb-it.com

14:47:54.528

14:49:00.340

www.mylaps.com Licensed to: SMART

+0.319

+1.162

Page 1/2

Orbits 4

Open Saloon Enduro

09/09/2012 14:20 Race 6 Race (30 Laps) started at 14:25:02 Lap Tm Diff Time of Day Lap Lap Tm Diff Time of Day Diff Lap Lap Tm Time of Day 22 1:05.024 +0.374 +0.222 14:47:07.487 14:50:05.364 19 1:05.048 23 1:05.017 +0.367 14:51:10.381 20 1:05.080 +0.254 14:48:12.567 24 1:05.446 +0.796 14:52:15.827 21 1:05.037 +0.211 14:49:17.604 1:04.984 +0.334 14:53:20.811 22 1:05.036 +0.210 14:50:22.640 26 1:06.077 +1.427 14:54:26.888 23 1:04.826 14:51:27.466 27 1:04.895 +0.245 14:55:31.783 24 1:05.074 +0.248 14:52:32.540 1:05.186 +0.536 14:56:36.969 25 1:04.976 28 +0.150 14:53:37.516 29 26 1:04.925 +0.275 14:57:41.894 1:04.852 +0.026 14:54:42.368 30 1:05.336 +0.686 14:58:47.230 27 1:04.906 +0.080 14:55:47.274 28 1:04.957 14:56:52.231 +0.131 (7) Craig NOBLE 29 1:05.061 +0.235 14:57:57.292 14:26:14.426 30 1:05.469 +0.643 14:59:02.761 1:05.145 +0.633 14:27:19.571 3 (23) Struan ROBERTSON 1:04.838 +0.326 14:28:24.409 4 1:04.902 +0.390 14:29:29.311 14:26:15.979 1:06.355 +0.721 14:27:22.334 1:04.512 14:30:33.823 6 1:04.849 +0.337 14:31:38.672 3 1:06.808 +1.174 14:28:29.142 1:04.989 +0.477 14:32:43.661 4 1:05.797 +0.163 14:29:34.939 1:04.982 +0.470 14:30:40.573 14:33:48.643 1:05.634 9 1:04.764 +0.252 14:34:53.407 1:09.927 +4.293 14:31:50.500 10 1:05.396 +0.884 14:35:58.803 1:06.300 11 +1.788 14:37:05.103 12 2:04.925 +1:00.413 14:39:10.028 13 1:05.305 +0.793 14:40:15.333 14 1:05.103 +0.591 14:41:20.436 15 1:05.588 +1.076 14:42:26.024 16 1:05.112 +0.600 14:43:31.136 1:04.981 17 +0.469 14:44:36.117 18 1:05.695 +1.183 14:45:41.812 1:06.258 19 +1.746 14:46:48.070 1:05.619 20 +1.107 14:47:53.689 21 1:06.346 +1.834 14:49:00.035 22 1:04.967 +0.455 14:50:05.002 1:05.248 +0.736 14:51:10.250 24 1:05.187 +0.675 14:52:15.437 25 1:05.356 +0.844 14:53:20.793 1:06.637 +2.125 14:54:27.430 27 1:04.736 +0.224 14:55:32.166 28 1:05.650 +1.138 14:56:37.816 29 1:04.869 +0.357 14:57:42.685 30 +0.326 1:04.838 14:58:47.523 (35) J BAIRD / S FORREST 14:26:14.984 2 1:05.873 +1.047 14:27:20.857 1:15.672 +10.846 14:28:36.529 +0.967 4 1:05.793 14:29:42.322 5 1:05.583 +0.757 14:30:47.905 1:05.869 +1.043 14:31:53.774 1:05.679 +0.853 14:32:59.453 8 1:06.181 +1.355 14:34:05.634 1:05.143 +0.317 14:35:10.777 10 1:08.302 +3.476 14:36:19.079 11 2:07.535 +1:02.709 14:38:26.614 12 1:05.291 +0.465 14:39:31.905 13 1:05.355 14:40:37.260 +0.529 14 1:05.135 +0.309 14:41:42.395 15 1:04.970 +0.144 14:42:47.365 16 1:05.023 +0.197 14:43:52.388 17 1:05.019 +0.193 14:44:57.407 1:05.032 +0.206 14:46:02.439

Knockhill 1.280 Miles

Clerk of the Course - Steve Burns

Sig. Time

Chief Timekeeper - David Sharp (SMART)

Times on www.mylaps.com & www.smart-timing.co.uk

Printed: 10/09/2012 20:35:15

www.amb-it.com www.mylaps.com

Licensed to: SMART

Orbits 4

Lapchart **KMSC Beatson Building Supplies Speedfair Knockhill 1.280 Miles Open Saloon Enduro** 09/09/2012 14:20 Race 6 Race (30 Laps) started at 14:25:02 Competitors Laps S BREWSTER / K BREWSTER (19) K REID / R BORTHWICK (20) R WYLIE / K THIRWELL (15) S CLARKE / A LEITCH (9) Alan WAUGH (14) Craig NOBLE (7)

Clerk of the Course - Steve Burns

Printed: 10/09/2012 20:35:26

J BAIRD / S FORREST (35)

E BRUCE / G ORR (25)

Struan ROBERTSON (23)

> Orbits 4 www.amb-it.com

www.mylaps.com

Sig. Chief Timekeeper - David Sharp (SMART)

Times on www.mylaps.com & www.smart-timing.co.uk


Lapchart

Open Saloon Enduro

Race 6

Race (30 Laps) started at 14:25:02

Knockhill 1.280 Miles 09/09/2012 14:20



Competitors		Lap	s			
		26	27	28	29	30
S BREWSTER / K BREWSTER (19)	1	19	19	19	19	19
K REID / R BORTHWICK (20)	2	15	15	15	15	15
R WYLIE / K THIRWELL (15)	3	9	9	9	9	9
S CLARKE / A LEITCH (9)	4	20	20	20	20	20
Alan WAUGH (14)	5	25	25	25	25	25
Craig NOBLE (7)	6	14	14	14	14	14
J BAIRD / S FORREST (35)	7	7	7	7	7	7
E BRUCE / G ORR (25)	8	35	35	35	35	35
Struan ROBERTSON (23)	9					

Clerk of the Course - Steve Burns

Orbits 4

Sig. Time

Chief Timekeeper - David Sharp (SMART)

Times on www.mylaps.com & www.smart-timing.co.uk

Printed: 10/09/2012 20:35:26

www.amb-it.com www.mylaps.com

Sorted on Laps

Knockhill 1.280 Miles **Classics** Race 7 - Final

09/09/2012 15:30

Pos	No.	Name	Make/Model	CC	Class	Laps	Total Tm	Diff	Best Tm	Best Spd
1	8	Mike CONNON	Lotus 754	2000	SC	15	15:28.762		1:01.285	75.190
2	25	Willie ROBERTSON	Datsun 240Z	2300	SC	15	15:45.723	16.961	1:00.875	75.696
3	11	Ian MORTON	MG Midget	1500	SC	15	16:20.153	51.391	1:04.225	71.748
4	21	Jimmy CROW	Ford Escort Mk1	1600	SC	15	16:20.910	52.148	1:04.140	71.843
5	33	Cameron GILMOUR	Austin A30	1340	SC	14	16:08.565	1 Lap	1:07.973	67.792
Not clas	sified	0								
DNF	10	Andy WALKER	Triumph Sport	1600	SC	14	15:17.696	DNF	1:04.097	71.891
DNF	61	Steve UPHILL	Ford Fiesta MK1	1600	SC	11	12:40.891	DNF	1:06.120	69.691
DNS	12	Warren DUNBAR	Jaguar XJS	4500	SC			DNS		-
DNS	39	Harry SIMPSON	Ginetta G4R	1600	SC			DNS		-

Margin of Victory	Avg. Speed	Best Lap Tm	Best Spd	Best Lap by	
16.961	74.422	1:00.875	75.696	25 - Willie ROBERTSON	

Clerk of the Course - Steve Burns

Orbits 4

Sig. Time

Chief Timekeeper - David Sharp (SMART)

Times on www.mylaps.com & www.smart-timing.co.uk

Printed: 10/09/2012 20:38:04

www.mylaps.com Licensed to: SMART

www.amb-it.com

Classics

Race 7 - Final

Race (15 Laps) started at 15:33:23

Lap	Lap Tm	Diff	Time of Day		Lap	Lap Tm	Diff	Time of Day
					9	1:04.640	+0.500	15:43:16.390
(8) Mike CC	NNON				10	1:05.011	+0.871	15:44:21.401
1			15:34:27.954		11	1:04.927	+0.787	15:45:26.328
2	1:01.643	+0.358	15:35:29.597		12	1:04.794	+0.654	15:46:31.122
3	1:01.764	+0.479	15:36:31.361		13	1:04.866	+0.726	15:47:35.988
4	1:01.413	+0.128	15:37:32.774		14	1:04.425	+0.285	15:48:40.413
5	1:01.514	+0.229	15:38:34.288		15	1:04.140		15:49:44.553
6	1:01.285		15:39:35.573					
7	1:01.743	+0.458	15:40:37.316	(3	33) Camero	n GILMOUR		
8	1:01.449	+0.164	15:41:38.765	<u> -</u>	1			15:34:39.279
9	1:01.611	+0.326	15:42:40.376		2	1:09.256	+1.283	15:35:48.535
10	1:01.853	+0.568	15:43:42.229		3	1:08.603	+0.630	15:36:57.138
11	1:01.670	+0.385	15:44:43.899		4	1:08.913	+0.940	15:38:06.051
12	1:02.141	+0.856	15:45:46.040		5	1:08.356	+0.383	15:39:14.407
13	1:01.289	+0.004	15:46:47.329		6	1:08.658	+0.685	15:40:23.065
14	1:01.398	+0.113	15:47:48.727		7	1:08.646	+0.673	15:41:31.711
15	1:03.678	+2.393	15:48:52.405		8	1:08.899	+0.926	15:42:40.610
					9	1:08.212	+0.239	15:43:48.822
(25) Willie F	ROBERTSON				10	1:07.973		15:44:56.795
1			15:34:30.557		11	1:08.510	+0.537	15:46:05.305
2	1:01.931	+1.056	15:35:32.488		12	1:08.223	+0.250	15:47:13.528
3	1:01.459	+0.584	15:36:33.947		13	1:09.195	+1.222	15:48:22.723
4	1:01.579	+0.704	15:37:35.526		14	1:09.485	+1.512	15:49:32.208
5	1:00.875		15:38:36.401					
6	1:01.597	+0.722	15:39:37.998	(1	10) Andy W	ALKER		
7	1:01.151	+0.276	15:40:39.149		1			15:34:36.441
8	1:02.722	+1.847	15:41:41.871		2	1:05.941	+1.844	15:35:42.382
9	1:02.448	+1.573	15:42:44.319		3	1:05.323	+1.226	15:36:47.705
10	1:02.406	+1.531	15:43:46.725		4	1:04.908	+0.811	15:37:52.613
11	1:02.594	+1.719	15:44:49.319		5	1:05.018	+0.921	15:38:57.631
12	1:03.838	+2.963	15:45:53.157		6	1:05.546	+1.449	15:40:03.177
13	1:03.087	+2.212	15:46:56.244		7	1:05.035	+0.938	15:41:08.212
14	1:04.893	+4.018	15:48:01.137		8	1:04.509	+0.412	15:42:12.721
15	1:08.229	+7.354	15:49:09.366		9	1:04.757	+0.660	15:43:17.478
					10	1:05.755	+1.658	15:44:23.233
(11) Ian MO	RTON				11	1:04.744	+0.647	15:45:27.977
1			15:34:32.763		12	1:04.351	+0.254	15:46:32.328
2	1:06.174	+1.949	15:35:38.937		13	1:04.097		15:47:36.425
3	1:06.108	+1.883	15:36:45.045		14	1:04.914	+0.817	15:48:41.339
4	1:05.132	+0.907	15:37:50.177					
5	1:05.377	+1.152	15:38:55.554	(6	31) Steve U	PHILL		
6	1:05.307	+1.082	15:40:00.861		1			15:34:36.987
7	1:05.032	+0.807	15:41:05.893		2	1:06.773	+0.653	15:35:43.760
8	1:05.075	+0.850	15:42:10.968		3	1:06.480	+0.360	15:36:50.240
9	1:04.225		15:43:15.193		4	1:07.266	+1.146	15:37:57.506
10	1:04.744	+0.519	15:44:19.937		5	1:06.610	+0.490	15:39:04.116
11	1:04.669	+0.444	15:45:24.606		6	1:06.120		15:40:10.236
12	1:05.120	+0.895	15:46:29.726		7	1:06.719	+0.599	15:41:16.955
13	1:04.681	+0.456	15:47:34.407		8	1:07.479	+1.359	15:42:24.434
14	1:04.653	+0.428	15:48:39.060		9	1:07.103	+0.983	15:43:31.537
15	1:04.736	+0.511	15:49:43.796		10	1:10.743	+4.623	15:44:42.280
(0.4) "	00014/				11	1:22.254	+16.134	15:46:04.534
(21) Jimmy	CROW		45.04.05.101					
1	4.05.000	. 4 700	15:34:35.491					
2	1:05.862	+1.722	15:35:41.353					
3	1:05.813	+1.673	15:36:47.166					
4	1:04.768	+0.628	15:37:51.934					
5	1:05.298	+1.158	15:38:57.232					
6	1:04.858	+0.718	15:40:02.090					

Lap Lap Tm Diff Time of Day

Knockhill 1.280 Miles

09/09/2012 15:30

Clerk of the Course - Steve Burns

1:04.920

1:04.740

Sig. Tim

Chief Timekeeper - David Sharp (SMART)

Times on www.mylaps.com & www.smart-timing.co.uk

+0.780

+0.600

15:41:07.010

15:42:11.750

Printed: 10/09/2012 20:38:13

7

Orbits 4 www.amb-it.com

www.mylaps.com

Lapchart

Knockhill 1.280 Miles **Classics** Race 7 - Final

09/09/2012 15:30

Race (15 Laps) started at 15:33:23

Competitors
Mike CONNON (8)
Willie ROBERTSON (25)
lan MORTON (11)
Jimmy CROW (21)
Andy WALKER (10)
Steve UPHILL (61)
Cameron GILMOUR (33)
-

	Lap	s													
	1	2	3	4	5	6	7	8	9	10	11	12	13	14	15
1	8	8	8	8	8	8	8	8	8	8	8	8	8	8	8
2	25	25	25	25	25	25	25	25	25	25	25	25	25	25	25
3	11	11	11	11	11	11	11	11	11	11	11	11	11	11	11
4	21	21	21	21	21	21	21	21	21	21	21	21	21	21	21
5	10	10	10	10	10	10	10	10	10	10	10	10	10	10	
6	61	61	61	61	61	61	61	61	61	61	61	33	33	33	
7	33	33	33	33	33	33	33	33	33	33	33				
8															

9

Clerk of the Course - Steve Burns

Chief Timekeeper - David Sharp (SMART)

Times on www.mylaps.com & www.smart-timing.co.uk

Printed: 10/09/2012 20:38:22

Sig.

Orbits 4 www.amb-it.com

www.mylaps.com Licensed to: SMART

Sorted on Laps

David Leslie Formula Ford

Knockhill 1.280 Miles

Race 8 - Final

09/09/2012 15:55

Race (10 Laps) started at 15:57:43

Pos	No.	Name	Make/Model	СС	Class Code	Laps	Total Tm	Diff	Best Tm	Best Spd
1	33	Graham CARROLL	Van Diemen RF91	1600	FF16	10	9:28.323		55.940	82.374
2	70	Ali DOW	Ray GRS09	1600	FF16	10	9:31.393	3.070	56.366	81.751
3	19	Michael GRAY	Vector	1600	FF16	10	9:37.168	8.845	57.003	80.838
4	74	Ross McEWEN	Van Diemen RF92	1600	FF16	10	9:44.864	16.541	57.014	80.822
5	27	Andrew PATERSON	Van Diemen RF92	1600	FF16	10	9:54.163	25.840	58.213	79.158
6	73	Kerr McEWEN	Van Diemen RF92	1600	FF16	10	9:59.095	30.772	58.465	78.816
7	42	Scott HYNDS	Van Diemen	1600	FF16	10	10:00.558	32.235	58.138	79.260
8	8	Paul KOPEC	Ray GR08	1600	FF16	10	10:03.740	35.417	58.754	78.429
Not class	sified	0								
DNF	22	Jonathan SINCLAIR	Ray GR07	1600	FF16	5	5:15.955	DNF	1:00.482	76.188
DNS	92	Matthew CHISHOLM	Van Diemen RF	1600	FF16			DNS		_

Margin of Victory	Avg. Speed	Best Lap Tm	Best Spd	Best Lap by
3.070	81.081	55.940	82.374	33 - Graham CARROLL

Clerk of the Course - Steve Burns

Orbits 4

Sig. Time Chief Timekeeper - David Sharp (SMART)

Times on www.mylaps.com & www.smart-timing.co.uk

Printed: 10/09/2012 20:30:16

www.amb-it.com www.mylaps.com Licensed to: SMART

David Leslie Formula Ford

Race 8 - Final

Race (10 Laps) started at 15:57:43

Knockhill 1.280 Miles 09/09/2012 15:55

Lap



Time of Day

Diff

Lap Tm

Lap	Lap Tm	Diff	Time of Day
(00) 0 1	0455011		
(33) Graham 1	CARROLL		15:58:43.537
2	56.555	+0.615	15:59:40.092
3	56.275	+0.335	16:00:36.367
4	56.265	+0.325	16:01:32.632
5	56.131	+0.191	16:02:28.763
6		+0.156	16:03:24.859
7	56.096		
	56.206	+0.266	16:04:21.065
8	55.940		16:05:17.005
9	56.059	+0.119	16:06:13.064
10	58.365	+2.425	16:07:11.429
70) Ali DOW			
1			15:58:44.564
2	56.970	+0.604	15:59:41.534
3	56.729	+0.363	16:00:38.263
4	56.443	+0.077	16:01:34.706
5	56.458	+0.092	16:02:31.164
6	56.366		16:03:27.530
7	56.470	+0.104	16:04:24.000
8	56.694	+0.328	16:05:20.694
9	56.392	+0.026	16:06:17.086
	57.413	+0.026	
10	57.413	+1.047	16:07:14.499
9) Michael (GRAY		
1			15:58:44.910
2	57.364	+0.361	15:59:42.274
3	57.408	+0.405	16:00:39.682
4	57.340	+0.337	16:01:37.022
5	57.227	+0.224	16:02:34.249
6	57.216	+0.213	16:03:31.465
7	57.164	+0.161	16:04:28.629
8	57.003		16:05:25.632
9	57.250	+0.247	16:06:22.882
10	57.392	+0.389	16:07:20.274
74) Ross Mc 1	EWEN		15:58:45.587
2	57.563	+0.549	15:59:43.150
3	57.546 57.122	+0.532	16:00:40.696
4	57.123	+0.109	16:01:37.819
5	57.215	+0.201	16:02:35.034
6	57.857	+0.843	16:03:32.891
7	57.216	+0.202	16:04:30.107
8	57.014		16:05:27.121
9	1:00.312	+3.298	16:06:27.433
10	1:00.537	+3.523	16:07:27.970
27) Andrew F	PATERSON		
1			15:58:47.397
2	59.922	+1.709	15:59:47.319
3	59.298	+1.085	16:00:46.617
4	58.586	+0.373	16:01:45.203
5	58.706	+0.493	16:02:43.909
6	58.447	+0.234	16:03:42.356
7	58.213	0.010	16:04:40.569
8	58.423	+0.210	16:05:38.992
9	58.658	+0.445	16:06:37.650
10	59.619	+1.406	16:07:37.269

(73) Kerr M	Lap Tm	Diff	Time of Day
	cEWEN		
1			15:58:47.807
2	1:03.305	+4.840	15:59:51.112
3	59.211	+0.746	16:00:50.323
4	58.510	+0.045	16:01:48.833
5	58.988	+0.523	16:02:47.821
6	59.041	+0.576	16:03:46.862
7	58.926	+0.461	16:04:45.788
8	58.465		16:05:44.253
9	59.034	+0.569	16:06:43.287
10	58.914	+0.449	16:07:42.201
(42) Scott F	IYNDS		
1			15:58:47.813
2	1:03.287	+5.149	15:59:51.100
3	59.736	+1.598	16:00:50.836
4	1:00.764	+2.626	16:01:51.600
5	58.949	+0.811	16:02:50.549
6	58.892	+0.754	16:03:49.441
7	59.155	+1.017	16:04:48.596
8	58.573	+0.435	16:05:47.169
9	58.138		16:06:45.307
10	58.357	+0.219	16:07:43.664
(8) Paul KC	PEC:		
1	1 20		15:58:49.404
2	1:01.107	+2.353	15:59:50.511
3	1:00.187	+1.433	16:00:50.698
4	1:02.152	+3.398	16:01:52.850
5	59.310	+0.556	16:02:52.160
6	59.297	+0.543	16:03:51.457
7	58.792	+0.038	16:04:50.249
8	58.921	+0.030	16:05:49.170
9	58.754	+0.107	16:06:47.924
10	58.922	+0.168	16:07:46.846
(00) 1 (1			
(22) Jonath 1	an SINCLAIR		15:58:49.136
2	1:00.986	+0.504	15:59:50.122
3	1:00.482		16:00:50.604
4	1:03.174	+2.692	16:01:53.778
5	1:05.283	+4.801	16:02:59.061

Clerk of the Course - Steve Burns

Tim

Chief Timekeeper - David Sharp (SMART)

Times on www.mylaps.com & www.smart-timing.co.uk

Printed: 10/09/2012 20:30:28

Sig.

Orbits 4

www.amb-it.com www.mylaps.com


Lapchart

David Leslie Formula Ford

Race 8 - Final

Race (10 Laps) started at 15:57:43

Knockhill 1.280 Miles 09/09/2012 15:55



Competitors
Graham CARROLL (33)
Ali DOW (70)
Michael GRAY (19)
Ross McEWEN (74)
Andrew PATERSON (27)
Kerr McEWEN (73)
Scott HYNDS (42)
Jonathan SINCLAIR (22)
Paul KOPEC (8)

	Laps										
	1	2	3	4	5	6	7	8	9	10	
1	33	33	33	33	33	33	33	33	33	33	
2	70	70	70	70	70	70	70	70	70	70	
3	19	19	19	19	19	19	19	19	19	19	
4	74	74	74	74	74	74	74	74	74	74	
5	27	27	27	27	27	27	27	27	27	27	
6	73	22	73	73	73	73	73	73	73	73	
7	42	8	22	42	42	42	42	42	42	42	
8	22	42	8	8	8	8	8	8	8	8	
9	8	73	42	22	22						
10											

Clerk of the Course - Steve Burns

Time

Chief Timekeeper - David Sharp (SMART)

Times on www.mylaps.com & www.smart-timing.co.uk

Printed: 10/09/2012 20:30:37

Sig.

Orbits 4 www.amb-it.com

www.mylaps.com Licensed to: SMART

Sorted on Laps

Legends Race 9 - Final Knockhill 1.280 Miles

09/09/2012 16:15

Race (10 Laps) started at 16:13:40

Pos	No.	Name	Make/Model	CC	Class	Laps	Total Tm	Diff	Best Tm	Best Spd
1	17	Billy WAIT	Ford Saloon	1250	L	10	10:37.726		1:02.081	74.226
2	91	Daniel McKAY	Chevy Sedan	1250	L	10	10:37.779	0.053	1:02.120	74.179
3	44	Andrew DONALD	Ford Sedan	1250	L	10	10:38.225	0.499	1:02.602	73.608
4	5	Steven McGILL	Ford Coupe	1250	L	10	10:42.002	4.276	1:02.631	73.574
5	2	Kieran GALLACHER	Ford Coupe	1250	L	10	10:43.465	5.739	1:02.685	73.510
6	42	David MEIKLEJOHN	Ford Sedan	1250	L	10	11:14.981	37.255	1:05.020	70.871
7	50	Mark LEES	Dodge	1250	L	10	11:36.147	58.421	1:07.863	67.902
Not clas	sified	0								
DNF	6	John BUSHBY	Chevy Salon	1250	L	6	6:38.772	DNF	1:05.012	70.879
DNS	26	Scott HYNDS	Ford Coupe	1250	L			DNS		_

Margin of Victory	Avg. Speed	Best Lap Tm	Best Spd	Best Lap by
0.053	72.257	1:02.081	74.226	17 - Billy WAIT

Clerk of the Course - Steve Burns

Sig. Chief Timekeeper - David Sharp (SMART)

Times on www.mylaps.com & www.smart-timing.co.uk

Time

Printed: 10/09/2012 20:33:37

www.mylaps.com Licensed to: SMART

www.amb-it.com


Orbits 4

Legends

Race 9 - Final

Race (10 Laps) started at 16:13:40

Knockhill 1.280 Miles 09/09/2012 16:15



Time of Day

Lap	Lap Tm	Diff	Time of Day	Lap	Lap Tm	Diff	Time of Day	Lap	Lap Tm
				(42) David	MEIKLEJOHN				
(17) Billy WA	AIT			1	1:11.902	+6.882	16:14:52.789		
1	1:08.626	+6.545	16:14:49.848	2	1:05.020		16:15:57.809		
2	1:03.766	+1.685	16:15:53.614	3	1:05.287	+0.267	16:17:03.096		
3	1:03.843	+1.762	16:16:57.457	4	1:06.251	+1.231	16:18:09.347		
4	1:03.326	+1.245	16:18:00.783	5	1:05.692	+0.672	16:19:15.039		
5	1:03.283	+1.202	16:19:04.066	6	1:12.658	+7.638	16:20:27.697		
6	1:02.081		16:20:06.147	7	1:07.739	+2.719	16:21:35.436		
7	1:02.686	+0.605	16:21:08.833	8	1:07.096	+2.076	16:22:42.532		
8	1:03.135	+1.054	16:22:11.968	9	1:06.360	+1.340	16:23:48.892		
9	1:03.088	+1.007	16:23:15.056	10	1:06.930	+1.910	16:24:55.822		
10	1:03.511	+1.430	16:24:18.567	(50) 14					
(91) Daniel M	Ack AV			(50) Mark	1:14.842	+6.979	16:14:55.684		
1	1:10.163	+8.043	16:14:52.233	2	1:07.863	10.575	16:16:03.547		
2	1:02.120	10.043	16:15:54.353	3	1:08.950	+1.087	16:17:12.497		
3	1:02.120	+0.787	16:16:57.260	4	1:08.571	+0.708	16:18:21.068		
4	1:03.184	+1.064	16:18:00.444	5	1:09.360	+1.497	16:19:30.428		
5	1:02.858	+0.738	16:19:03.302	6	1:08.149	+0.286	16:20:38.577		
6	1:02.304	+0.184	16:20:05.606	7	1:10.365	+2.502	16:21:48.942		
7	1:02.523	+0.403	16:21:08.129	8	1:09.863	+2.000	16:22:58.805		
8	1:03.526	+1.406	16:22:11.655	9	1:09.708	+1.845	16:24:08.513		
9	1:03.309	+1.189	16:23:14.964	10	1:08.475	+0.612	16:25:16.988		
10	1:03.656	+1.536	16:24:18.620						
				(6) John B	SUSHBY				
(44) Andrew	DONALD			1	1:11.889	+6.877	16:14:53.175		
1	1:08.169	+5.567	16:14:50.200	2	1:05.851	+0.839	16:15:59.026		
2	1:03.670	+1.068	16:15:53.870	3	1:05.173	+0.161	16:17:04.199		
3	1:03.959	+1.357	16:16:57.829	4	1:05.127	+0.115	16:18:09.326		
4	1:03.477	+0.875	16:18:01.306	5	1:05.275	+0.263	16:19:14.601		
5	1:02.742	+0.140	16:19:04.048	6	1:05.012		16:20:19.613		
6	1:02.682	+0.080	16:20:06.730						
7	1:02.602		16:21:09.332						
8	1:03.176	+0.574	16:22:12.508						
9	1:02.909	+0.307	16:23:15.417						
10	1:03.649	+1.047	16:24:19.066						
(5) Steven M	lcGILL								
1	1:10.639	+8.008	16:14:53.182						
2	1:03.623	+0.992	16:15:56.805	1					
3	1:03.583	+0.952	16:17:00.388	1					
4	1:02.719	+0.088	16:18:03.107	1					
5	1:02.961	+0.330	16:19:06.068	1					
6	1:02.631		16:20:08.699	1					
7	1:02.954	+0.323	16:21:11.653	1					
8	1:04.220	+1.589	16:22:15.873	1					
9	1:03.360	+0.729	16:23:19.233	1					
10	1:03.610	+0.979	16:24:22.843						
(2) Kieran G	ALLACHER								
1	1:11.652	+8.967	16:14:53.361						
2	1:03.962	+1.277	16:15:57.323	1					
3	1:03.318	+0.633	16:17:00.641						
4	1:03.223	+0.538	16:18:03.864						
5	1:03.129	+0.444	16:19:06.993	1					
6	1:02.685		16:20:09.678	1					
7	1:03.636	+0.951	16:21:13.314	1					
8	1:03.964	+1.279	16:22:17.278	1					
9	1:03.798	+1.113	16:23:21.076	1					
10	1:03.230	+0.545	16:24:24.306	1					
				I					

Clerk of the Course - Steve Burns

Sig. Tir

Chief Timekeeper - David Sharp (SMART)

Times on www.mylaps.com & www.smart-timing.co.uk

Printed: 10/09/2012 20:33:49

Orbits 4

www.amb-it.com www.mylaps.com

Lapchart

Legends

Race 9 - Final

Race (10 Laps) started at 16:13:40

Knockhill 1.280 Miles 09/09/2012 16:15



Competitors
Mark LEES (50)
David MEIKLEJOHN (42)
Billy WAIT (17)
John BUSHBY (6)
Kieran GALLACHER (2)
Andrew DONALD (44)
Daniel McKAY (91)
Steven McGILL (5)

	Lap	s									
	0	1	2	3	4	5	6	7	8	9	10
1	50	17	17	91	91	91	91	91	91	91	17
2	42	44	44	17	17	44	17	17	17	17	91
3	17	91	91	44	44	17	44	44	44	44	44
4	6	42	5	5	5	5	5	5	5	5	5
5	2	6	2	2	2	2	2	2	2	2	2
6	44	5	42	42	6	6	6	42	42	42	42
7	91	2	6	6	42	42	42	50	50	50	50
8	5	50	50	50	50	50	50	3			
_											

9

Clerk of the Course - Steve Burns

Chief Timekeeper - David Sharp (SMART)

Times on www.mylaps.com & www.smart-timing.co.uk

Printed: 10/09/2012 20:33:58

Sig.

Orbits 4 www.amb-it.com

www.mylaps.com