

Knockhill

8th May 2022



S.M.A.R.T.

Scottish Motorsports Automatic Race Timing

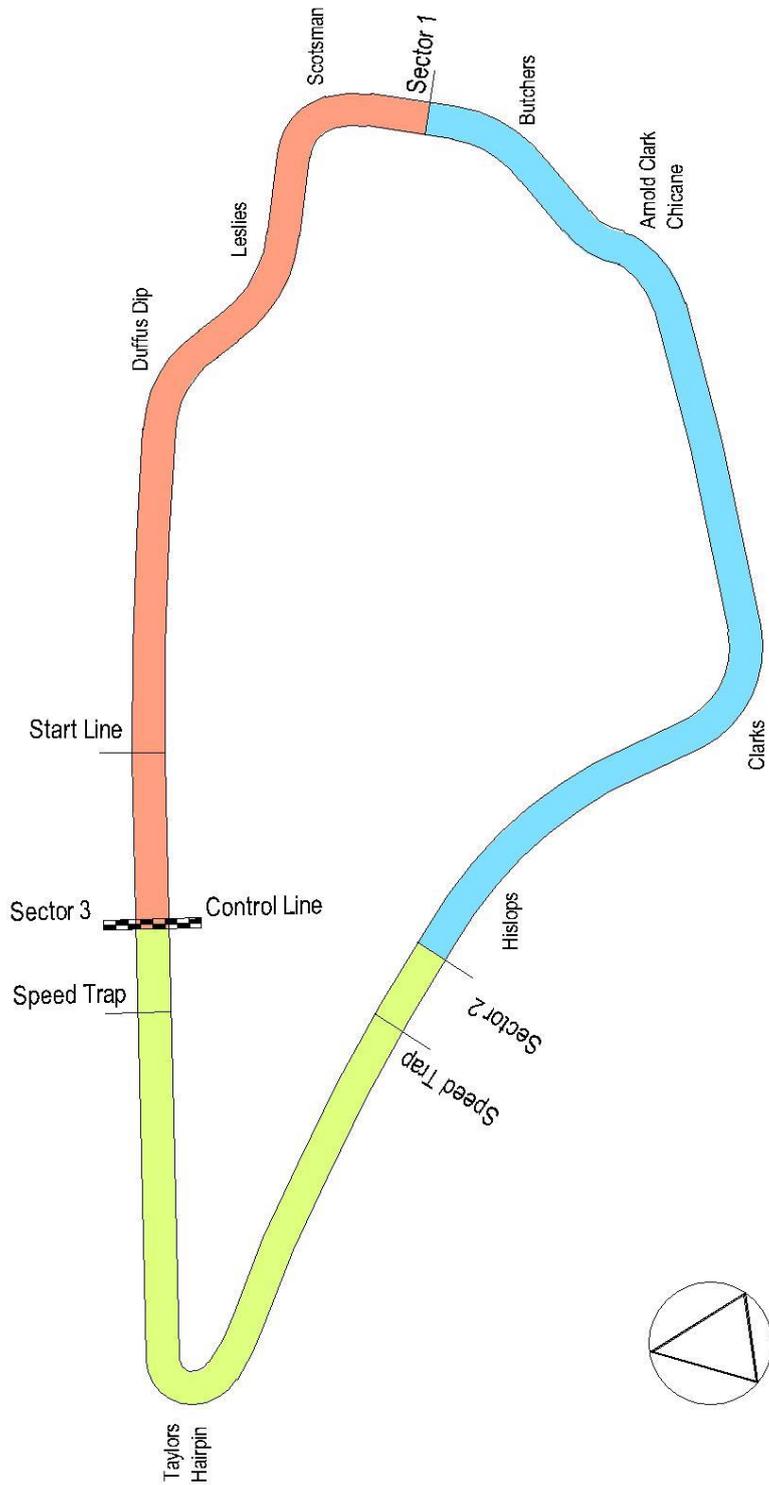
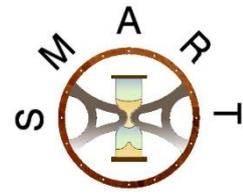
Ravenslea, Melrose Road, Galashiels, TD1 2AT

Telephone : 01896 – 752447

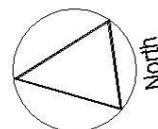
Scottish Motorsports Automatic Race Timing

Circuit layout

Knockhill – Clockwise



Sector	Length
Sector 1	0.433 Mile
Sector 2	0.503 Mile
Sector 3	0.334 Mile





Bulletin No. _____

SMRC May race meeting**Sorted on best lap time**

Scottish Mini Cooper / Mini Cooper S Cup

Knockhill 1.267 miles

Qualifying 1

08/05/2022 08:30

Practice (12:00 Time) started at 8:30:25

Pos	No.	Name	Make/Model	CC	Class	Laps	Best Tm	Diff	Best Speed	2nd Best
1	70	Oliver MORTIMER	Mini Cooper R53	1600	Guest	12	57.934		78.725	58.387
2	95	Craig BLAKE	Mini Cooper R53	1600	R53	11	58.243	0.309	78.307	58.254
3	97	Jamie BLAKE	Mini Cooper R53	1600	R53	11	58.383	0.449	78.119	58.510
4	5	Andrew LAMONT	Mini Cooper R53	1600	R53	11	58.797	0.863	77.569	58.800
5	1	Michael WEDDELL	Mini Cooper	1600	SM	11	1:02.152	4.218	73.382	1:02.224
6	111	Neil HOSE	Mini Cooper	1600	SM	11	1:02.253	4.319	73.263	1:02.258
7	25	Chad LITTLE	Mini Cooper	1600	SM	12	1:02.419	4.485	73.068	1:02.430
8	94	Ryan SMITH	Mini Cooper	1600	SM	11	1:02.528	4.594	72.941	1:02.609
9	23	Ian MUNRO	Mini Cooper	1600	SM	12	1:02.551	4.617	72.914	1:02.630
10	30	Gordon LONG	Mini Cooper	1600	SM	11	1:02.633	4.699	72.818	1:02.815
11	65	Jack IRVINE	Mini Cooper	1600	SMN	11	1:02.678	4.744	72.766	1:02.682
12	22	Finn MACHE	Mini Cooper	1600	SMN	10	1:02.872	4.938	72.542	1:03.232
13	18	Daniel PATTERSON	Mini Cooper	1600	SM	10	1:03.105	5.171	72.274	1:03.125
14	17	Chris COCKBURN	Mini Cooper	1600	SM	11	1:03.245	5.311	72.114	1:03.621
15	333	Ewan ROBERTSON	Mini Cooper	1600	SMN	11	1:03.248	5.314	72.110	1:03.470
16	28	David TAYLOR	Mini Cooper	1600	SM	11	1:03.643	5.709	71.663	1:03.819
17	50	Andrew BELL	Mini Cooper	1600	SM	11	1:03.953	6.019	71.315	1:04.039
18	76	Jamie BROWN	Mini Cooper	1600	SMN	11	1:04.222	6.288	71.017	1:04.892
19	19	Christopher WATT	Mini Cooper R53	1600	R53	1			-	

Clerk of the Course

Sig : Steve Burns Time :

Chief Timekeeper : Ian Sharp (SMART Timing)

Results available at www.smart-timing.co.uk and www.speedhive.com

Printed: 08/05/2022 08:54:38

Orbits



SMRC May race meeting

Scottish Mini Cooper / Mini Cooper S Cup

Knockhill 1.267 miles

Qualifying 1

08/05/2022 08:30

Practice (12:00 Time) started at 8:30:25

Lap	Time of Day	Lap Tm	S1	S2	S3	S2Spd	SFSpd	Lap	Time of Day	Lap Tm	S1	S2	S3	S2Spd	SFSpd
(70) Oliver MORTIMER								(25) Chad LITTLE							
1	8:31:32.481				17.877		87.8	7	8:38:46.927	1:02.440			19.078	86.6	76.8
2	8:32:31.064	58.583			18.106	97.4	88.0	8	8:39:49.185	1:02.258		22.992	19.182	87.0	77.2
3	8:33:33.731	1:02.667			19.538	77.9	88.0	9	8:40:51.700	1:02.515	20.036	23.054	19.425	86.7	76.8
4	8:34:34.795	1:01.064			18.334	93.7	87.2	10	8:41:54.589	1:02.889			19.574	86.4	77.9
5	8:35:33.182	58.387			17.901	95.5	85.8	11	8:43:02.794	1:08.205		23.098	24.928	86.9	23.4
6	8:36:36.124	1:02.942			18.935	84.3	86.6	(95) Craig BLAKE							
7	8:37:34.058	57.934			17.614	98.4	86.0	1	8:31:32.169				19.275	84.0	75.3
8	8:38:41.114	1:07.056			21.783		70.9	2	8:32:37.058	1:04.889			19.464	78.7	76.6
9	8:39:46.569	1:05.455			18.716	91.4	86.0	3	8:33:40.263	1:03.205			19.170	84.8	76.5
10	8:40:47.789	1:01.220			18.761	89.6	87.3	4	8:34:42.971	1:02.708			19.104	85.5	76.2
11	8:41:49.844	1:02.055			19.969		78.4	5	8:35:45.608	1:02.637			19.172	85.2	76.2
12	8:42:56.906	1:07.062			23.404	88.6	30.9	6	8:36:48.148	1:02.540			19.092	85.2	76.3
(95) Craig BLAKE								7	8:37:50.578	1:02.430			19.091	85.5	76.7
1	8:31:33.268		23.194	18.100	94.7	86.9		8	8:38:52.997	1:02.419			19.096	85.5	76.7
2	8:32:33.547	1:00.279	19.537	22.360	18.382	97.7	86.4	9	8:39:55.783	1:02.786			19.217	85.2	76.8
3	8:33:31.859	58.312	18.920	21.769	17.623	98.0	87.2	10	8:40:58.427	1:02.644			19.182	85.6	76.4
4	8:34:53.422	1:21.563	37.132	26.329	18.102	93.7	86.7	11	8:42:00.924	1:02.497			19.176	85.9	76.6
5	8:35:57.391	1:03.969	19.435	23.050	21.484	70.2	87.7	12	8:43:07.790	1:06.866			23.444	85.7	26.9
6	8:36:55.645	58.254	18.760	21.726	17.768	97.1	86.1	(94) Ryan SMITH							
7	8:37:53.888	58.243	18.875	21.716	17.652	97.0	87.5	1	8:31:49.471			24.048	19.600	84.9	75.8
8	8:38:54.886	1:00.998	18.911	21.793	20.294	98.0	37.3	2	8:32:52.832	1:03.361	20.685	23.291	19.385	86.3	76.0
9	8:40:48.507	1:53.621	1:09.540	25.054	19.027	85.7	88.5	3	8:33:55.802	1:02.970	20.439	23.156	19.375	86.3	76.4
10	8:41:46.818	58.311	18.743	21.923	17.645	98.0	87.0	4	8:34:59.597	1:03.795	20.901	23.591	19.303	85.7	76.9
11	8:42:51.110	1:04.292	18.851	21.757	23.684	88.9	34.4	5	8:36:02.125	1:02.528	20.210	23.192	19.126	86.4	77.0
(97) Jamie BLAKE								6	8:37:04.785	1:02.660	20.274	23.101	19.285	86.6	76.6
1	8:31:35.624			17.860	92.9	87.7		7	8:38:07.394	1:02.609	20.259	23.110	19.240	86.7	76.7
2	8:32:34.994	59.370		17.651	97.3	86.7		8	8:39:12.459	1:05.065	20.340	23.452	21.273	86.0	32.3
3	8:33:36.106	1:01.112	21.368	22.228	17.516	98.3	87.4	9	8:41:00.075	1:47.616	1:05.029	23.303	19.284	86.5	77.0
4	8:34:35.873	59.767	20.234	21.833	17.700	98.0	87.0	10	8:42:02.706	1:02.631	20.174	23.169	19.288	86.0	77.0
5	8:35:34.659	58.786		17.619	98.5	87.5		11	8:43:10.313	1:07.607	20.230	23.178	24.199	86.5	22.0
6	8:36:40.155	1:05.496		24.259	18.700	90.0	87.5	(23) Ian MUNRO							
7	8:37:38.538	58.883		17.653	97.1	86.3		1	8:31:52.104				19.522	82.5	75.6
8	8:38:37.048	58.510		17.615	97.4	86.6		2	8:32:55.538	1:03.434	20.626	23.390	19.418	85.2	75.6
9	8:39:35.726	58.678		17.725	98.4	86.9		3	8:33:58.758	1:03.220	20.356	23.649	19.215	85.2	75.6
10	8:40:34.512	58.786		17.774	97.7	85.5		4	8:35:01.717	1:02.959	20.419	23.379	19.161	85.4	75.7
11	8:41:42.375	1:07.863	20.630	24.812	22.421	89.8	29.3	5	8:36:04.545	1:02.828	20.251	23.310	19.267	85.7	75.5
(5) Andrew LAMONT								6	8:37:07.364	1:02.819	20.272	23.301	19.246	85.5	75.8
1	8:32:32.925		35.290	25.089	55.5	70.7		7	8:38:09.994	1:02.630	20.204	23.244	19.182	85.6	76.1
2	8:33:35.439	1:02.514	21.398	22.896	18.220	97.1	85.5	8	8:39:12.545	1:02.551	20.181	23.210	19.160	85.8	75.7
3	8:34:35.683	1:00.244	19.907	22.335	18.002	97.7	85.9	9	8:40:15.279	1:02.734	20.266	23.179	19.289	85.3	75.9
4	8:35:34.480	58.797	18.998	22.024	17.775	97.5	85.8	10	8:41:19.105	1:03.826	20.242	23.669	19.915	81.0	76.1
5	8:36:33.280	58.800	19.023	21.973	17.804	97.1	84.1	11	8:42:22.132	1:03.027	20.272	23.337	19.418	84.6	75.7
6	8:37:32.268	58.988	19.105	21.907	17.976	96.7	83.9	12	8:43:25.119	1:02.987	20.284	23.345	19.358	84.9	75.7
7	8:38:31.298	59.030	19.069	22.025	17.936	95.5	85.1	(30) Gordon LONG							
8	8:39:30.604	59.306	19.217	22.073	18.016	96.0	84.2	1	8:31:54.785				19.616	84.5	77.0
9	8:40:30.465	59.861	19.279	22.376	18.206	96.1	84.5	2	8:32:58.938	1:04.153			19.401	87.0	76.8
10	8:41:32.637	1:02.172	19.922	23.846	18.404	93.2	84.0	3	8:34:03.461	1:04.523	20.568	24.572	19.383	84.7	77.5
11	8:42:32.611	59.974	19.310	22.441	18.223	95.2	83.2	4	8:35:06.613	1:03.152			19.145	86.6	77.5
(1) Michael WEDDELL								5	8:36:09.729	1:03.116			19.124	86.6	77.5
1	8:31:48.021			19.428		75.7		6	8:37:12.728	1:02.999	20.456	23.409	19.134	86.8	77.5
2	8:32:51.386	1:03.365		19.236	86.1	75.9		7	8:38:15.543	1:02.815			19.136	86.9	77.5
3	8:33:54.060	1:02.674		19.362	75.7			8	8:39:18.488	1:02.945			19.174	86.7	77.9
4	8:34:58.278	1:04.218		19.419	84.8	76.3		9	8:40:21.121	1:02.633			19.167	86.9	77.5
5	8:36:00.632	1:02.354		19.276	85.8	75.7		10	8:41:23.945	1:02.824			19.231	86.1	77.3
6	8:37:02.856	1:02.224		19.247	75.7			11	8:42:34.853	1:10.908	23.224	28.007	19.677	77.8	73.3
7	8:38:05.008	1:02.152		19.179	86.5	76.4		(65) Jack IRVINE							
8	8:39:15.852	1:10.844		21.555	68.8	76.8		1	8:31:58.953			24.948	19.590	84.3	76.3
9	8:40:18.161	1:02.309		19.425	75.6			2	8:33:02.373	1:03.420	20.716	23.386	19.318	86.0	77.1
10	8:41:20.416	1:02.255		19.251	76.3			3	8:34:06.747	1:04.374	20.388	24.713	19.273	84.6	77.5
11	8:42:39.588	1:19.172		22.676	29.2			4	8:35:09.429	1:02.682			19.203	87.3	77.9
(111) Neil HOSE								5	8:36:12.914	1:03.485		23.655	19.387	85.5	76.5
1	8:32:25.639			21.751	67.1	76.5		6	8:37:15.592	1:02.678	20.288	23.109	19.281	86.0	76.3
2	8:33:28.443	1:02.804	20.399	23.256	19.149	86.0	77.2	7	8:38:18.636	1:03.044	20.373	23.150	19.521	86.3	76.9
3	8:34:31.076	1:02.633	20.322	22.989	19.322	86.4	77.0	8	8:39:21.720	1:03.084			19.388	86.3	76.6
4	8:35:33.628	1:02.552		19.209	86.6	77.2		9	8:40:32.532	1:10.812			23.776	57.3	75.1
5	8:36:42.234	1:08.606		25.505	19.473	86.8	77.2	10	8:41:36.590	1:04.058			19.152	86.6	

SMRC May race meeting

Scottish Mini Cooper / Mini Cooper S Cup

Knockhill 1.267 miles

Qualifying 1

08/05/2022 08:30

Practice (12:00 Time) started at 8:30:25

Lap	Time of Day	Lap Tm	S1	S2	S3	S2Spd	SFSpd
1	8:31:56.874				19.688	83.9	75.1
2	8:33:00.288	1:03.414	20.536	23.448	19.430	84.5	75.6
3	8:34:07.383	1:07.095	21.367	25.702	20.026	80.4	75.7
4	8:35:10.255	1:02.872			19.331	85.3	75.8
5	8:36:13.781	1:03.526		23.652	19.536	84.5	75.4
6	8:37:18.850	1:05.069			19.270	85.4	76.0
7	8:38:22.082	1:03.232			19.501	85.7	75.7
8	8:39:28.820	1:06.738			19.530	83.8	75.6
9	8:40:32.199	1:03.379	20.245	23.372	19.762	84.9	75.2
10	8:41:47.626	1:15.427	22.230	28.440	24.757	70.1	28.0

Lap	Time of Day	Lap Tm	S1	S2	S3	S2Spd	SFSpd
(76) Jamie BROWN							
1	8:32:33.720				23.840	52.3	74.6
2	8:33:41.554	1:07.834			19.589	84.4	74.8
3	8:34:46.910	1:05.356			19.663	84.3	74.8
4	8:35:52.333	1:05.423			19.563	83.9	74.6
5	8:36:57.818	1:05.485			19.722	83.4	75.7
6	8:38:03.478	1:05.660			19.695	83.7	75.7
7	8:39:09.159	1:05.681			19.659	83.4	75.2
8	8:40:14.051	1:04.892			19.551	83.8	75.3
9	8:41:19.766	1:05.715			19.677	83.7	75.1
10	8:42:23.988	1:04.222			19.532	84.6	75.5
11	8:43:30.871	1:06.883			21.850	83.9	35.5

(18) Daniel PATTERSON

1	8:32:38.085			34.790	26.295	52.1	57.5
2	8:33:54.858	1:16.773	26.032	27.139	23.602	71.2	56.6
3	8:35:12.981	1:18.123	27.032	26.511	24.580	61.9	64.5
4	8:36:26.396	1:13.415	26.642	26.602	20.171	77.8	75.4
5	8:37:29.670	1:03.274	20.613	23.248	19.413	84.9	75.2
6	8:38:32.775	1:03.105	20.462	23.222	19.421	84.1	75.4
7	8:39:35.900	1:03.125	20.403	23.357	19.365	85.2	75.5
8	8:40:39.960	1:04.060	20.602	23.786	19.672	83.6	74.3
9	8:41:43.200	1:03.240	20.529	23.308	19.403	84.9	75.2
10	8:42:46.529	1:03.329	20.365	23.251	19.713	84.9	75.1

(19) Christopher WATT

1	8:32:16.508				30.797	21.786	81.3	77.8
---	-------------	--	--	--	---------------	---------------	-------------	-------------

(17) Chris COCKBURN

1	8:31:55.680				19.801	84.4	75.2
2	8:32:59.739	1:04.059	20.820	23.429	19.810	85.2	74.0
3	8:34:05.147	1:05.408	20.963	24.439	20.006	83.9	75.5
4	8:35:09.171	1:04.024	20.567	23.823	19.634	84.9	75.2
5	8:36:13.604	1:04.433	21.070	23.632	19.731	84.6	75.1
6	8:37:17.440	1:03.836	20.669	23.584	19.583	84.3	74.8
7	8:38:21.061	1:03.621	20.517	23.571	19.533	84.8	74.8
8	8:39:24.306	1:03.245	20.288	23.517	19.440	84.2	75.1
9	8:40:30.236	1:05.930	20.537	24.169	21.224	81.2	72.7
10	8:41:34.838	1:04.602	20.909	23.826	19.867	82.4	73.3
11	8:42:42.994	1:08.156			21.874	81.3	31.3

(333) Ewan ROBERTSON

1	8:31:52.936			25.912	19.909	83.2	75.4
2	8:32:59.640	1:06.704	21.537	24.970	20.197	84.2	75.7
3	8:34:04.213	1:04.573	20.889	24.084	19.600	85.7	77.0
4	8:35:08.557	1:04.344	20.729	24.181	19.434	85.4	76.3
5	8:36:13.568	1:05.011	20.900	24.262	19.849	85.7	75.3
6	8:37:18.120	1:04.552	21.226	24.033	19.293	85.6	76.5
7	8:38:21.590	1:03.470	20.629	23.596	19.245	86.5	77.0
8	8:39:24.838	1:03.248	20.564	23.414	19.270	86.1	76.4
9	8:40:29.293	1:04.455	20.874	24.008	19.573	85.5	75.6
10	8:41:33.934	1:04.641	20.819	24.260	19.562	84.4	77.0
11	8:42:38.771	1:04.837	21.110	24.227	19.500	85.1	75.7

(28) David TAYLOR

1	8:32:02.477			26.610	20.600	77.1	74.9
2	8:33:07.442	1:04.965	21.253	23.820	19.892	84.7	75.1
3	8:34:12.139	1:04.697	20.971	23.955	19.771	84.5	75.8
4	8:35:16.119	1:03.980	20.724	23.510	19.746	84.4	75.7
5	8:36:20.377	1:04.258	20.813	23.912	19.533	84.5	75.9
6	8:37:24.258	1:03.881	20.612	23.694	19.575	84.3	76.0
7	8:38:28.341	1:04.083	20.637	23.845	19.601	83.9	75.7
8	8:39:32.160	1:03.819	20.668	23.542	19.609	84.9	76.3
9	8:40:35.803	1:03.643	20.562	23.552	19.529	85.1	76.2
10	8:41:42.173	1:06.370	20.697	25.935	19.738	81.7	76.2
11	8:42:46.059	1:03.886	20.690	23.580	19.616	84.2	75.9

(50) Andrew BELL

1	8:32:03.694				21.065	68.7	74.5
2	8:33:09.656	1:05.962	21.608	24.651	19.703	83.8	75.0
3	8:34:14.430	1:04.774	20.942	24.117	19.715	83.8	74.8
4	8:35:18.700	1:04.270	20.882	23.804	19.584	84.3	74.4
5	8:36:23.006	1:04.306	20.951	23.816	19.539	84.9	75.1
6	8:37:27.241	1:04.235	20.672	23.944	19.619	84.2	74.6
7	8:38:31.280	1:04.039	20.725	23.667	19.647	84.6	74.9
8	8:39:35.233	1:03.953			19.514	85.1	75.1
9	8:40:42.443	1:07.210		25.264	21.090	74.7	75.1
10	8:41:50.643	1:08.200	21.344	25.509	21.347	73.3	75.9
11	8:43:00.267	1:09.624	20.846	24.003	24.775	84.3	25.4

Clerk of the Course

Sig : Steve Burns Time :

Chief Timekeeper : Ian Sharp (SMART Timing)

 Results available at www.smart-timing.co.uk and www.speedhive.com

Printed: 08/05/2022 08:50:31

Orbits



SMRC May race meeting

Scottish Mini Cooper / Mini Cooper S Cup

Knockhill 1.267 miles

Race 1 - 1st Race

08/05/2022 10:40

Race (12 Laps)

POLE POSITION

2
95 Craig BLAKE 58.243

1
70 Oliver MORTIMER 57.934

1

4
5 Andrew LAMONT 58.797

3
97 Jamie BLAKE 58.383

2

6
19 Christopher WATT

5
19 Christopher WATT

3

8
111 Neil HOSE 1:02.253

7
1 Michael WEDDELL 1:02.152

4

10
94 Ryan SMITH 1:02.528

9
25 Chad LITTLE 1:02.419

5

12
30 Gordon LONG 1:02.633

11
65 Jack IRVINE 1:02.678

6

14
22 Finn MACHE 1:02.872

13
18 Daniel PATTERSON 1:03.105

7

16
17 Chris COCKBURN 1:03.245

15
23 Ian MUNRO 1:02.551

8

18
17 Chris COCKBURN 1:03.245

17
65 Jack IRVINE 1:02.678

9

20
17 Chris COCKBURN 1:03.245

19
18 Daniel PATTERSON 1:03.105

10

Clerk of the Course

Sig : Steve Burns Time :

Chief Timekeeper : Ian Sharp (SMART Timing)

Results available at www.smart-timing.co.uk and www.speedhive.com

Printed: 08/05/2022 08:49:19

Orbits





Bulletin No. _____

SMRC May race meeting


Scottish Mini Cooper / Mini Cooper S Cup

Knockhill 1.267 miles

Race 1 - 1st Race

08/05/2022 10:40

Race (12 Laps)



22

28 David TAYLOR
1:03.643

21

333 Ewan ROBERTSON
1:03.248

11

24

76 Jamie BROWN
1:04.222

23

50 Andrew BELL
1:03.953

12

Clerk of the Course

Sig : Steve Burns Time :

Chief Timekeeper : Ian Sharp (SMART Timing)

Results available at www.smart-timing.co.uk and www.speedhive.com

Printed: 08/05/2022 08:49:19

Orbits



SMRC May race meeting
Sorted on best lap time

Modified Ford Series

Knockhill 1.267 miles

Qualifying 2

08/05/2022 08:50

Practice (15:00 Time) started at 8:50:08

Pos	No.	Name	Make/Model	CC	Class	Laps	Best Tm	Diff	Best Speed	2nd Best
1	95	Dave COCKELL	Ford Escort Cosworth	2200T	A	11	52.268		87.259	52.750
2	59	Jack GADD	Ford Escort MK1 RSR	2600	SB	14	53.988	1.720	84.479	54.383
3	56	Piers GRANGE	Ford Escort Mk2	2600	B+	13	54.599	2.331	83.533	54.819
4	101	Malcolm HARDING	Ford Escort Mk2 Zakspeed	2600	B+	11	54.829	2.561	83.183	55.113
5	19	Graham WAIT	Ford Sapphire Cosworth	2000T	A	12	55.549	3.281	82.105	55.869
6	87	David MATTHIAS	Ford Escort Cosworth	2000T	A	15	55.620	3.352	82.000	55.645
7	3	Ashley SHELSWELL	Ford Sierra XR4i	3700	A	15	55.973	3.705	81.483	56.023
8	159	Gary WAIT	Ford Sapphire Cosworth	2000T	A	13	56.632	4.364	80.535	57.833
9	33	Paul NEVILL	Ford Escort Mk2	2300	B+	15	56.835	4.567	80.247	57.057
10	37	Paul DALY	Ford Focus	2000T	A	7	56.874	4.606	80.192	58.302
11	58	Dave GADD	Ford Escort Mk1	2700	B+	14	59.847	7.579	76.208	59.879
12	61	David GUTHRIE	Ford Fiesta	2000	B	14	1:00.159	7.891	75.813	1:00.653
13	57	Tony PAXMAN	Ford Escort Mk1	2000	B	15	1:00.253	7.985	75.695	1:00.509
14	124	Alex BOAM	Ford Fiesta	1600	C	14	1:00.471	8.203	75.422	1:00.502
15	9	Mark FREEMANTLE	Ford Escort Mk1		B	12	1:01.080	8.812	74.670	1:01.352
16	13	Dave BARRETT	Ford Fiesta Mk4	1600	C	14	1:02.286	10.018	73.224	1:02.613
17	63	Lloyd JAMESON	Ford Escort Cosworth	2000T	A	11	1:02.534	10.266	72.934	1:03.980
18	125	Dan COWAN	Ford Fiesta ST150	2000	B	11	1:03.196	10.928	72.170	1:03.622
19	21	Mark HADFIELD	Ford Puma	1600	C	14	1:03.433	11.165	71.900	1:03.754
20	76	Kevan HADFIELD	Ford Puma	1700	C	14	1:03.766	11.498	71.525	1:03.855
21	30	Richard SANDERS	Ford Fiesta ST150	2000	B	13	1:04.238	11.970	70.999	1:05.281

Clerk of the Course

Sig : Steve Burns Time :

Chief Timekeeper : Ian Sharp (SMART Timing)

 Results available at www.smart-timing.co.uk and www.speedhive.com

Printed: 08/05/2022 09:14:13

Orbits



SMRC May race meeting
Sorted on best lap time
Modified Ford Series
Knockhill 1.267 miles
Qualifying 2
08/05/2022 08:50
Practice (15:00 Time) started at 8:50:08

Pos	No.	Name	Make/Model	CC	Class	Laps	Best Tm	Diff	Best Speed	2nd Best
Modified Ford Series (A)										
1	95	Dave COCKELL	Ford Escort Cosworth	2200T	A	11	52.268		87.259	52.750
2	19	Graham WAIT	Ford Sapphire Cosworth	2000T	A	12	55.549	3.281	82.105	55.869
3	87	David MATTHIAS	Ford Escort Cosworth	2000T	A	15	55.620	3.352	82.000	55.645
4	3	Ashley SHELSWELL	Ford Sierra XR4i	3700	A	15	55.973	3.705	81.483	56.023
5	159	Gary WAIT	Ford Sapphire Cosworth	2000T	A	13	56.632	4.364	80.535	57.833
6	37	Paul DALY	Ford Focus	2000T	A	7	56.874	4.606	80.192	58.302
7	63	Lloyd JAMESON	Ford Escort Cosworth	2000T	A	11	1:02.534	10.266	72.934	1:03.980
Modified Ford Series (B)										
1	61	David GUTHRIE	Ford Fiesta	2000	B	14	1:00.159		75.813	1:00.653
2	57	Tony PAXMAN	Ford Escort Mk1	2000	B	15	1:00.253	0.094	75.695	1:00.509
3	9	Mark FREEMANTLE	Ford Escort Mk1		B	12	1:01.080	0.921	74.670	1:01.352
4	125	Dan COWAN	Ford Fiesta ST150	2000	B	11	1:03.196	3.037	72.170	1:03.622
5	30	Richard SANDERS	Ford Fiesta ST150	2000	B	13	1:04.238	4.079	70.999	1:05.281
Modified Ford Series (B+)										
1	56	Piers GRANGE	Ford Escort Mk2	2600	B+	13	54.599		83.533	54.819
2	101	Malcolm HARDING	Ford Escort Mk2 Zakspeed	2600	B+	11	54.829	0.230	83.183	55.113
3	33	Paul NEVILL	Ford Escort Mk2	2300	B+	15	56.835	2.236	80.247	57.057
4	58	Dave GADD	Ford Escort Mk1	2700	B+	14	59.847	5.248	76.208	59.879
Modified Ford Series (C)										
1	124	Alex BOAM	Ford Fiesta	1600	C	14	1:00.471		75.422	1:00.502
2	13	Dave BARRETT	Ford Fiesta Mk4	1600	C	14	1:02.286	1.815	73.224	1:02.613
3	21	Mark HADFIELD	Ford Puma	1600	C	14	1:03.433	2.962	71.900	1:03.754
4	76	Kevan HADFIELD	Ford Puma	1700	C	14	1:03.766	3.295	71.525	1:03.855
Modified Ford Series (SB)										
1	59	Jack GADD	Ford Escort MK1 RSR	2600	SB	14	53.988		84.479	54.383

Clerk of the Course

Sig : Steve Burns Time :

Chief Timekeeper : Ian Sharp (SMART Timing)

 Results available at www.smart-timing.co.uk and www.speedhive.com

Printed: 08/05/2022 09:12:46

Orbits


SMRC May race meeting

Modified Ford Series

Knockhill 1.267 miles

Qualifying 2

08/05/2022 08:50

Practice (15:00 Time) started at 8:50:08

Lap	Time of Day	Lap Tm	S1	S2	S3	S2Spd	SFSpd
(95) Dave COCKELL							
1	8:51:44.261			29.090	22.809	64.0	83.9
2	8:52:50.700	1:06.439	21.808	25.402	19.229	87.8	85.2
3	8:53:55.625	1:04.925	21.474	25.113	18.338	94.4	96.7
4	8:54:59.712	1:04.087	20.843	26.454	16.790	105.5	113.9
5	8:55:54.469	54.757	17.953	21.087	15.717	121.8	114.3
6	8:56:54.901	1:00.432	20.274	24.282	15.876	115.9	119.4
7	8:57:47.651	52.750	17.317	20.102	15.331	128.8	118.6
8	8:58:57.742	1:10.091	22.137	31.215	16.739	83.2	116.1
9	8:59:50.643	52.901	17.307	19.986	15.608	127.6	117.7
10	9:00:42.911	52.268	17.050	19.902	15.316	128.6	118.8
11	9:01:57.323	1:14.412	19.950	28.795	25.667	51.5	35.3

(59) Jack GADD							
1	8:52:00.232			21.419	72.1	106.9	
2	8:53:00.414	1:00.182		16.357	107.4		
3	8:53:58.247	57.833		16.867	107.0		
4	8:54:59.025	1:00.778		17.431	103.4		
5	8:55:54.036	55.011		16.206	107.0		
6	8:56:57.385	1:03.349		18.773	79.9	108.6	
7	8:57:52.160	54.775		15.976	116.7	107.4	
8	8:58:46.543	54.383		15.908	107.5		
9	8:59:47.737	1:01.194		19.268	106.2		
10	9:00:41.725	53.988		17.757	15.797	107.7	
11	9:01:56.861	1:15.136		20.754	62.2	105.3	
12	9:02:57.190	1:00.329		16.790	107.9		
13	9:03:55.996	58.806		20.038	32.1		
14	9:05:52.776	1:56.780		20.972	69.0		

(56) Piers GRANGE							
1	8:51:31.026			27.825	21.898	68.8	71.8
2	8:52:36.359	1:05.333	22.412	24.799	18.122	91.4	107.5
3	8:53:33.593	57.234	18.918	21.913	16.403	114.3	109.2
4	8:54:29.317	55.724	18.021	21.736	15.967	114.9	109.5
5	8:55:24.377	55.060	17.586	21.254	16.220	114.3	109.1
6	8:56:18.976	54.599	17.602	20.643	16.354	116.7	107.9
7	8:57:16.062	57.086		16.644	113.4	106.5	
8	8:58:12.191	56.129		21.134	16.425	114.7	107.2
9	8:59:08.645	56.454	18.166	21.900	16.388	112.4	106.2
10	9:00:04.646	56.001	17.774	22.028	16.199	113.5	107.0
11	9:00:59.465	54.819	17.914	20.945	15.960	115.1	107.7
12	9:01:54.820	55.355	17.828	21.112	16.415	113.5	107.0
13	9:03:03.644	1:08.824	19.604	24.412	24.808	95.3	34.8

(101) Malcolm HARDING							
1	8:51:15.478			25.922	17.056	107.5	102.8
2	8:52:11.382	55.904	18.273	21.346	16.285	113.9	103.1
3	8:53:07.970	56.588	18.770	21.196	16.622	114.3	105.5
4	8:54:03.733	55.763	17.850	21.716	16.197	113.2	103.2
5	8:55:00.834	57.101	18.267	22.308	16.526	113.5	105.7
6	8:55:55.663	54.829	17.886	21.025	15.918	115.1	105.3
7	8:56:52.044	56.381	18.716	21.909	15.756	113.9	105.0
8	8:57:47.157	55.113	17.925	21.177	16.011	113.9	105.7
9	8:58:43.418	56.261	18.233	21.365	16.663	113.7	93.9
10	8:59:39.068	55.650	18.391	20.901	16.358	114.1	104.2
11	9:00:39.461	1:00.393	18.143	21.264	20.986	112.4	30.8

(19) Graham WAIT							
1	8:53:23.987			23.686		65.1	
2	8:54:39.165	1:15.178		21.096		83.2	
3	8:55:48.463	1:09.298		19.981		84.2	
4	8:57:16.284	1:27.821		17.479		109.5	
5	8:58:20.028	1:03.744		20.032		99.4	
6	8:59:17.518	57.490		16.075		109.1	
7	9:00:13.974	56.456		15.958		110.4	
8	9:01:09.523	55.549		16.245		108.9	
9	9:02:06.219	56.696		16.255		107.5	
10	9:03:02.088	55.869		15.922		108.2	
11	9:04:07.137	1:05.049		18.964		85.9	
12	9:05:25.592	1:18.455		25.831		26.9	

(87) David MATTHIAS							
1	8:51:45.566						75.7

2	8:52:51.425	1:05.859					105.3
3	8:53:51.857	1:00.432					103.7
4	8:54:52.669	1:00.812					95.1
5	8:55:53.441	1:00.772					105.3
6	8:56:50.313	56.872					108.9
7	8:57:46.814	56.501					108.9
8	8:58:43.104	56.290					99.7
9	8:59:39.377	56.273					108.9
10	9:00:37.211	57.834					98.5
11	9:01:33.571	56.360					107.4
12	9:02:30.892	57.321					108.1
13	9:03:27.114	56.222					105.7
14	9:04:22.759	55.645					106.7
15	9:05:18.379	55.620					108.6

(3) Ashley SHELSWELL							
1	8:51:30.753		26.959	19.994	93.7	95.2	
2	8:52:34.862	1:04.109	21.829	24.067	18.213	107.5	103.2
3	8:53:34.055	59.193			17.287	112.4	105.8
4	8:54:31.456	57.401		22.071	16.713	112.2	105.7
5	8:55:28.027	56.571			17.000	113.7	103.7
6	8:56:24.974	56.947			16.675	112.8	103.9
7	8:57:21.558	56.584			16.655	113.0	104.5
8	8:58:17.839	56.281			16.717	115.3	105.7
9	8:59:15.127	57.288	18.701	21.995	16.592	112.2	105.8
10	9:00:13.782	58.655	19.240	22.862	16.553	111.7	104.7
11	9:01:10.322	56.540	18.788	21.346	16.406	114.1	105.2
12	9:02:07.658	57.336	18.499	21.997	16.840	112.8	104.2
13	9:03:03.681	56.023			16.417	113.9	104.9
14	9:03:59.654	55.973		21.173	16.506	114.3	105.5
15	9:05:13.719	1:14.065	20.063	29.887	24.115	78.0	38.2

(159) Gary WAIT							
1	8:51:52.218			21.668			85.5
2	8:52:58.970	1:06.752				18.291	90.6
3	8:54:03.962	1:04.992				19.796	81.6
4	8:55:05.441	1:01.479				17.713	102.9
5	8:56:05.965	1:00.524				18.332	93.6
6	8:57:04.027	58.062				17.492	101.8
7	8:58:04.265	1:00.238				17.082	100.3
8	8:59:00.897	56.632				16.871	103.9
9	8:59:58.730	57.833				16.974	101.1
10	9:01:04.792	1:06.062				20.088	79.1
11	9:02:16.819	1:12.027				23.991	21.7
12	9:03:53.697	1:36.878				18.015	94.5
13	9:05:05.930	1:12.233				26.583	31.8

(33) Paul NEVILL							
1	8:51:46.140			21.170			82.8
2	8:52:51.990	1:05.850		18.012			99.0
3	8:53:53.359	1:01.369		17.499			100.3
4	8:54:52.792	59.433		17.119			100.5
5	8:55:51.683	58.891		16.941			100.5
6	8:56:49.159	57.476		16.953			99.1
7	8:57:46.994	57.835		17.419			98.8
8	8:58:44.400	57.406		16.737			100.5
9	8:59:41.629	57.229		16.956			99.0
10	9:00:38.464	56.835		16.905			99.7
11	9:01:35.521	57.057		17.153			100.0
12	9:02:34.409	58.888		17.107			100.3
13	9:03:31.661	57.252		16.969			100.3
14	9:04:29.273	57.612		16.929			100.3
15	9:05:30.120	1:00.847		20.590			26.3

SMRC May race meeting

Modified Ford Series

Knockhill 1.267 miles

Qualifying 2

08/05/2022 08:50

Practice (15:00 Time) started at 8:50:08

Lap	Time of Day	Lap Tm	S1	S2	S3	S2Spd	SFSpd	Lap	Time of Day	Lap Tm	S1	S2	S3	S2Spd	SFSpd
1	8:51:52.405				19.431		98.3	10	9:01:17.466	1:01.534	20.293	23.113	18.128	100.8	92.6
2	8:52:57.366	1:04.961			17.434		103.2	11	9:02:19.501	1:02.035	20.370	23.647	18.018	101.7	92.4
3	8:54:00.436	1:03.070			17.886		103.9	12	9:03:33.397	1:13.896	20.502	25.917	27.477	69.4	32.4
4	8:55:03.199	1:02.763			17.735		104.0	(13) Dave BARRETT							
5	8:56:03.046	59.347			17.190		104.2	1	8:51:44.873				22.590	67.7	77.9
6	8:57:04.794	1:01.748			18.286		102.8	2	8:52:53.335	1:08.462			19.478		88.2
7	8:58:05.310	1:00.516			17.125		104.0	3	8:53:59.019	1:05.684			19.354		87.2
8	8:59:05.951	1:00.641			17.675		102.9	4	8:55:04.343	1:05.324			19.877		87.7
9	9:00:06.845	1:00.894			17.473		104.5	5	8:56:09.936	1:05.593			18.703		87.7
10	9:01:06.724	59.879			17.113		102.8	6	8:57:13.937	1:04.001			18.526		87.5
11	9:02:08.145	1:01.421			18.156		104.2	7	8:58:18.120	1:04.183			18.663		87.3
12	9:03:08.694	1:00.549			17.232		104.0	8	8:59:22.276	1:04.156			18.311		87.8
13	9:04:09.468	1:00.774			17.108		104.5	9	9:00:25.453	1:03.177			18.705		87.7
14	9:05:12.512	1:03.044			17.923		91.1	10	9:01:27.739	1:02.286			18.303	97.4	88.3
(61) David GUTHRIE								11	9:02:30.352	1:02.613			18.158	97.5	87.6
1	8:51:57.755			27.757	21.287	77.9	84.1	12	9:03:33.553	1:03.201			18.720	96.3	88.1
2	8:53:08.564	1:10.809	24.158	26.578	20.073	73.7	89.2	13	9:04:36.395	1:02.842			19.063	98.0	87.2
3	8:54:12.308	1:03.744	20.788	24.344	18.612	100.5	90.1	14	9:05:39.137	1:02.742			18.355	97.5	86.9
4	8:55:14.735	1:02.427	20.231	23.453	18.743	101.7	90.3	(63) Lloyd JAMESON							
5	8:56:16.737	1:02.002	20.164	23.603	18.235	101.1	89.2	1	8:51:28.815				22.331	77.7	81.0
6	8:57:23.435	1:06.698	21.916	24.141	20.641	94.3	89.4	2	8:52:41.758	1:12.943			20.626	98.5	84.7
7	8:58:24.205	1:00.770	19.990	22.878	17.902	101.7	90.6	3	8:53:52.275	1:10.517			20.763	78.8	85.7
8	8:59:24.858	1:00.653	19.745	22.718	18.190	102.3	90.9	4	8:55:05.085	1:12.810			22.630	84.6	69.0
9	9:00:26.145	1:01.287	19.412	22.950	18.925	101.8	89.7	5	8:56:12.966	1:07.881			18.965	97.1	90.4
10	9:01:31.038	1:04.893	20.160	25.399	19.334	68.8	89.1	6	8:57:18.295	1:05.329			19.552	96.4	87.0
11	9:02:32.164	1:01.126	20.010	22.361	18.755	86.7	91.3	7	8:58:22.275	1:03.980			18.979	100.8	87.6
12	9:03:32.323	1:00.159	19.180	22.917	18.062	100.6	92.4	8	8:59:24.809	1:02.534			18.427	103.9	88.0
13	9:04:33.957	1:01.634	19.679	24.161	17.794	100.0	90.0	9	9:00:30.955	1:06.146			18.991	102.0	87.5
14	9:05:39.579	1:05.622	19.356	22.871	23.395	101.8	25.1	10	9:01:35.245	1:04.290			20.327	95.5	86.7
(57) Tony PAXMAN								11	9:02:42.744	1:07.499			23.243	102.1	24.8
1	8:51:18.230			26.356	18.507	96.4	89.8	(125) Dan COWAN							
2	8:52:21.187	1:02.957	20.635	24.108	18.214	101.2	91.9	1	8:51:25.489			28.360	21.417	81.6	77.2
3	8:53:23.499	1:02.312	20.252	23.808	18.252	100.2	94.3	2	8:52:37.008	1:11.519	22.807	26.577	22.135	74.0	80.0
4	8:54:24.889	1:01.390	19.715	23.730	17.945	100.9	93.5	3	8:53:42.801	1:05.793	21.554	24.651	19.588	88.8	81.4
5	8:55:25.914	1:01.025	19.861	23.622	17.542	103.1	95.5	4	8:54:51.055	1:08.254	20.972	26.959	20.323	85.4	80.2
6	8:56:27.734	1:01.820	19.714	24.069	18.037	101.5	94.4	5	8:55:55.896	1:04.841	20.754	24.477	19.610	90.0	82.3
7	8:57:29.353	1:01.619	20.075	23.708	17.836	102.8	92.9	6	8:57:04.440	1:08.544	21.791	24.621	22.132	85.6	71.3
8	8:58:30.468	1:01.115	19.955	23.213	17.947	101.8	94.5	7	8:58:15.958	1:11.518	26.344	25.719	19.455	89.7	82.4
9	8:59:31.055	1:00.587	19.684	23.267	17.636	103.7	93.5	8	8:59:19.580	1:03.622	20.384	23.843	19.395	91.8	82.0
10	9:00:32.980	1:01.925	20.769	23.233	17.923	103.4	95.6	9	9:00:22.776	1:03.196	20.672	23.224	19.300	90.4	81.6
11	9:01:33.233	1:00.253	19.695	22.884	17.674	106.5	94.7	10	9:01:26.801	1:04.025	20.714	23.980	19.331	91.3	82.4
12	9:02:34.196	1:00.963	19.802	23.348	17.813	103.2	96.3	11	9:02:48.413	1:21.612	25.904	30.354	25.354	79.2	31.9
13	9:03:34.705	1:00.509	19.834	23.143	17.532	103.7	96.1	(21) Mark HADFIELD							
14	9:04:35.222	1:00.517	19.912	22.950	17.655	106.4	94.3	1	8:51:26.370				20.285	86.8	78.6
15	9:05:36.540	1:01.318	19.654	23.601	18.063	102.0	94.3	2	8:52:34.665	1:08.295			19.671	86.9	79.0
(124) Alex BOAM								3	8:53:41.480	1:06.815			19.623	90.6	79.9
1	8:51:56.183			28.169	20.625	82.2	82.4	4	8:54:47.936	1:06.456			19.583	89.7	79.3
2	8:53:07.431	1:11.248	22.906	28.666	19.676	82.1	84.2	5	8:55:55.114	1:07.178			20.437	89.1	78.9
3	8:54:09.672	1:02.241	19.897	23.612	18.732	95.6	85.7	6	8:57:00.515	1:05.401			19.353	90.8	79.9
4	8:55:10.265	1:00.593	19.490	22.598	18.505	96.1	85.2	7	8:58:07.064	1:06.549			19.898	89.8	80.3
5	8:56:10.961	1:00.696	19.402	22.901	18.393	95.5	85.2	8	8:59:11.597	1:04.533			19.322	90.9	79.3
6	8:57:12.484	1:01.523	20.435	22.668	18.420	95.9	84.8	9	9:00:17.987	1:06.390			19.231	91.1	79.8
7	8:58:14.081	1:01.597	19.675	22.663	19.259	95.3	84.7	10	9:01:21.420	1:03.433			18.992	90.4	79.6
8	8:59:14.583	1:00.502	19.425	22.554	18.523	97.0	85.2	11	9:02:25.254	1:03.834			19.193	90.4	79.1
9	9:00:27.460	1:12.877	20.758	25.291	26.828	66.3	86.7	12	9:03:29.372	1:04.118			19.391	90.1	79.1
10	9:01:38.097	1:10.637	19.568	28.953	22.116	52.7	86.1	13	9:04:33.126	1:03.754			19.176	90.9	79.5
11	9:02:38.779	1:00.682	19.174	22.952	18.556	95.7	84.9	14	9:05:36.963	1:03.837			19.331	91.2	78.9
12	9:03:39.250	1:00.471	19.349	22.548	18.574	96.3	84.1	(76) Kevan HADFIELD							
13	9:04:47.312	1:08.062	20.965	25.424	21.673	74.4	87.4	1	8:51:35.063				20.107	86.9	81.4
14	9:05:48.042	1:00.730	19.293	22.855	18.582	95.5	84.4	2	8:52:44.379	1:09.316			20.280	82.8	83.0
(9) Mark FREEMANTLE								3	8:53:50.426	1:06.047			19.136	89.0	80.9
1	8:51:57.531			27.692	20.262	82.7	94.8	4	8:54:55.020	1:04.594			19.022	91.8	82.8
2	8:53:02.208	1:04.677	22.026	25.076	17.575	99.9	96.8	5	8:55:59.366	1:04.346			18.961	91.9	82.3
3	8:54:03.560	1:01.352	20.242	23.440	17.670	103.9	96.0	6	8:57:04.361	1:04.995			19.503	91.8	83.9
4	8:55:04.931	1:01.371	20.121	23.491	17.759	104.9	95.9	7	8:58:08.577	1:04.216			18.723	93.2	83.3
5	8:56:06.920	1:01.989	20.183	24.132	17.674	104.9	93.6	8	8:59:13.009	1:04.432			19.008	92.7	82.8
6	8:57:08.000	1:01.080	20.374	23.120	17.586	105.0	94.0	9	9:00:18.650	1:05.641			18.902	93.3	83.9
7	8:58:10.080	1:02.080	21.084	23.204	17.792	102.8	93.7	10	9:01:22.416	1:03.766			18.726	92.8	83.2
8	8:59:12.650	1:02.570	20.813	23.775	17.982	103.4	92.8	11	9:02:26.271	1:03.855			19.063	93.2	83.4
9	9:00:15.932	1:03.282	20.458	24.811	18.013	100.0	92.8								

SMRC May race meeting

Modified Ford Series

Knockhill 1.267 miles

Qualifying 2

08/05/2022 08:50

Practice (15:00 Time) started at 8:50:08

Lap	Time of Day	Lap Tm	S1	S2	S3	S2Spd	SFSpd	Lap	Time of Day	Lap Tm	S1	S2	S3	S2Spd	SFSpd
12	9:03:30.551	1:04.280			19.084	93.3	83.4								
13	9:04:36.171	1:05.620			19.614	90.8	84.1								
14	9:05:50.173	1:14.002			27.616	83.6	27.2								
(30) Richard SANDERS															
1	8:51:48.947			29.686	22.233	84.8	77.1								
2	8:53:01.475	1:12.528	24.107	27.715	20.706	75.0	79.3								
3	8:54:09.100	1:07.625	22.068	25.911	19.646	86.8	79.8								
4	8:55:14.816	1:05.716	21.653	24.633	19.430	88.9	79.6								
5	8:56:20.097	1:05.281	21.124	24.486	19.671	88.2	78.9								
6	8:57:26.918	1:06.821			19.612	87.3	79.5								
7	8:58:33.502	1:06.584		25.453	19.642	87.7	77.7								
8	8:59:41.662	1:08.160	21.664	24.961	21.535	87.8	78.6								
9	9:00:47.858	1:06.196	21.581	25.032	19.583	88.4	78.8								
10	9:01:52.096	1:04.238			19.143	89.0	79.9								
11	9:03:02.671	1:10.575		27.666	21.599	77.4	72.0								
12	9:04:09.209	1:06.538	22.095	25.037	19.406	88.1	79.8								
13	9:05:27.995	1:18.786	22.028	27.783	28.975	67.5	22.6								

Clerk of the Course

Sig : Steve Burns Time :

Chief Timekeeper : Ian Sharp (SMART Timing)

Results available at www.smart-timing.co.uk and www.speedhive.com

Printed: 08/05/2022 09:13:25

Orbits



SMRC May race meeting

Modified Ford Series

Knockhill 1.267 miles

Race 2 - 1st Race

08/05/2022 11:05

Race (15:00 Time)

POLE POSITION

2 59 Jack GADD 53.988
4 101 Malcolm HARDING 54.829
6 87 David MATTHIAS 55.620
8 159 Gary WAIT 56.632
10 37 Paul DALY 56.874
12 61 David GUTHRIE 1:00.159
14 124 Alex BOAM 1:00.471
16 13 Dave BARRETT 1:02.286
18 125 Dan COWAN 1:03.196
20 76 Kevan HADFIELD 1:03.766

1 95 Dave COCKELL 52.268
3 56 Piers GRANGE 54.599
5 19 Graham WAIT 55.549
7 3 Ashley SHELSWELL 55.973
9 33 Paul NEVILL 56.835
11 58 Dave GADD 59.847
13 57 Tony PAXMAN 1:00.253
15 9 Mark FREEMANTLE 1:01.080
17 63 Lloyd JAMESON 1:02.534
19 21 Mark HADFIELD 1:03.433

1
2
3
4
5
6
7
8
9
10



SMRC May race meeting

Modified Ford Series	Knockhill 1.267 miles
Race 2 - 1st Race	08/05/2022 11:05
Race (15:00 Time)	



21
30 Richard SANDERS
1:04.238

11

SMRC May race meeting
Sorted on best lap time
Scottish C1 Cup
Knockhill 1.267 miles
Qualifying 3
08/05/2022 09:10
Practice (12:00 Time) started at 9:10:42

Pos	No.	Name	Make/Model	CC	Class	Laps	Best Tm	Diff	Best Speed	2nd Best
1	1	Ross DUNN	Citroen C1	1000	C1	11	1:09.618		65.512	1:09.646
2	23	Thomas COMBER	Citroen C1	1000	C1	11	1:09.843	0.225	65.301	1:10.041
3	70	Andrew DAVIDSON	Citroen C1	1000	C1	10	1:09.965	0.347	65.187	1:10.040
4	13	Finlay BRUNTON	Citroen C1	1000	C1	10	1:10.073	0.455	65.087	1:10.186
5	17	Kyle NISBET	Citroen C1	1000	C1	10	1:10.080	0.462	65.080	1:10.462
6	68	Sam CORSON	Citroen C1	1000	C1	10	1:10.199	0.581	64.970	1:10.249
7	822	Paul WINFIELD	Citroen C1	1000	C1N	10	1:10.227	0.609	64.944	1:11.123
8	529	James HITCHEN	Citroen C1	1000	C1N	10	1:10.320	0.702	64.858	1:10.454
9	24	Ayden WILSON	Citroen C1	1000	C1N	11	1:10.459	0.841	64.730	1:10.645
10	117	Marc NISBET	Citroen C1	1000	C1N	10	1:10.521	0.903	64.674	1:10.806
11	110	Calum CONWAY	Citroen C1	1000	C1	10	1:10.623	1.005	64.580	1:10.871
12	497	Max WATT	Citroen C1	1000	C1N	10	1:10.734	1.116	64.479	1:10.734
13	88	Henry GILLIESPIE	Citroen C1	1000	C1N	10	1:10.782	1.164	64.435	1:11.358
14	77	Lazo BANAE	Citroen C1	1000	C1N	10	1:11.165	1.547	64.088	1:11.279
15	14	Rich FLETT	Citroen C1	1000	C1	10	1:11.210	1.592	64.048	1:11.256
16	75	Donald ROSS	Citroen C1	1000	C1	10	1:11.264	1.646	63.999	1:11.602
17	61	Ian COCHRANE	Citroen C1	1000	C1N	10	1:13.628	4.010	61.944	1:13.838
18	460	John PROCTOR	Citroen C1	1000	C1	10	1:14.964	5.346	60.840	1:15.379
19	60	Gordon DUNDEE	Citroen C1	1000	C1	9	1:15.222	5.604	60.632	1:15.575

Announcements

Car No.14 - Selected lap times disallowed - Exceeding track limits.

Clerk of the Course

Sig : Steve Burns Time :

Chief Timekeeper : Ian Sharp (SMART Timing)

 Results available at www.smart-timing.co.uk and www.speedhive.com

Printed: 08/05/2022 09:25:52

Orbits


SMRC May race meeting

Scottish C1 Cup

Knockhill 1.267 miles

Qualifying 3

08/05/2022 09:10

Practice (12:00 Time) started at 9:10:42

Lap	Time of Day	Lap Tm	S1	S2	S3	S2Spd	SFSpd
(1) Ross DUNN							
1	9:12:06.058			28.846	22.386	73.0	64.5
2	9:13:16.569	1:10.511	22.946	25.659	21.906	75.1	65.1
3	9:14:26.430	1:09.861	22.639	25.543	21.679	75.7	65.7
4	9:15:37.345	1:10.915	22.428	26.472	22.015	72.3	65.0
5	9:16:47.045	1:09.700	22.507	25.558	21.635	75.8	65.9
6	9:17:56.938	1:09.893	22.472	25.557	21.864	76.4	64.7
7	9:19:07.106	1:10.168	22.564	25.756	21.848	75.1	64.8
8	9:20:16.752	1:09.646	22.534	25.458	21.654	75.8	65.6
9	9:21:27.811	1:11.059	23.540	25.814	21.705	75.7	65.7
10	9:22:37.429	1:09.618	22.379	25.581	21.658	75.6	65.1
11	9:23:47.542	1:10.113	22.653	25.696	21.764	75.4	65.3

Lap	Time of Day	Lap Tm	S1	S2	S3	S2Spd	SFSpd
(822) Paul WINFIELD							
1	9:12:17.882			27.329	22.875	73.1	64.0
2	9:13:31.026	1:13.144	23.541	26.976	22.627	74.7	65.5
3	9:14:43.024	1:11.998	23.268	26.543	22.187	74.2	65.0
4	9:15:55.176	1:12.152	23.201	26.556	22.395	74.2	64.8
5	9:17:06.386	1:11.210	23.178	25.929	22.103	75.3	65.2
6	9:18:17.720	1:11.334	23.114	26.005	22.215	75.5	65.3
7	9:19:28.949	1:11.229	23.033	25.987	22.209	75.1	63.5
8	9:20:40.072	1:11.123	23.701	25.730	21.692	76.3	66.1
9	9:21:50.299	1:10.227	22.620	25.755	21.852	76.3	66.1
10	9:23:03.744	1:13.445	24.130	26.358	22.957	75.6	65.6

(23) Thomas COMBER							
1	9:12:02.036			22.558		64.0	
2	9:13:13.866	1:11.830	22.376	22.376	63.5	63.5	
3	9:14:24.873	1:11.007	22.114	22.114	64.1	64.1	
4	9:15:35.831	1:10.958	21.930	21.930	64.4	64.4	
5	9:16:46.525	1:10.694	21.966	74.8	64.7	64.7	
6	9:17:57.340	1:10.815	22.519	22.519	65.2	65.2	
7	9:19:08.145	1:10.805	22.120	22.120	65.0	65.0	
8	9:20:17.988	1:09.843	21.703	21.703	65.0	65.0	
9	9:21:30.528	1:12.540	21.987	21.987	64.6	64.6	
10	9:22:40.766	1:10.238	21.722	21.722	65.0	65.0	
11	9:23:50.807	1:10.041	21.652	21.652	64.7	64.7	

(529) James HITCHEN							
1	9:12:33.867			27.449	22.729	70.4	63.4
2	9:13:45.712	1:11.845	23.114	26.219	22.512	74.2	63.9
3	9:14:56.956	1:11.244	22.924	25.990	22.330	74.4	61.7
4	9:16:08.908	1:11.952	23.292	26.053	22.607	74.4	64.2
5	9:17:21.800	1:12.892	23.418	26.808	22.666	72.9	64.5
6	9:18:32.677	1:10.877	22.823	25.904	22.150	75.1	64.8
7	9:19:42.997	1:10.520	22.493	25.773	22.054	75.3	64.8
8	9:20:53.924	1:10.927	22.774	25.982	22.171	75.1	64.8
9	9:22:04.378	1:10.454	22.564	25.841	22.049	74.9	65.0
10	9:23:15.496	1:11.118	22.896	26.001	22.221	74.8	65.2

(70) Andrew DAVIDSON							
1	9:12:11.036			28.528	22.289	71.8	64.5
2	9:13:22.590	1:11.554	23.657	25.980	21.917	75.2	65.3
3	9:14:32.555	1:09.965	22.697	25.500	21.768	76.2	65.6
4	9:15:42.784	1:10.229	22.755	25.723	21.751	76.2	66.1
5	9:16:52.824	1:10.040	22.585	25.604	21.851	75.9	65.3
6	9:18:02.943	1:10.119	22.584	25.604	21.931	76.1	65.3
7	9:19:13.354	1:10.411	22.925	25.603	21.883	75.9	65.5
8	9:20:24.215	1:10.861	22.793	25.995	22.073	74.8	65.4
9	9:21:34.613	1:10.398	22.760	25.742	21.896	75.7	65.5
10	9:22:46.078	1:11.465	22.858	26.791	21.816	75.8	65.1

(24) Ayden WILSON							
1	9:11:53.645			26.478	22.704	73.3	63.1
2	9:13:05.342	1:11.697	23.239	26.108	22.350	73.5	63.8
3	9:14:16.537	1:11.195	22.820	26.184	22.191	74.0	63.9
4	9:15:27.668	1:11.131	22.770	26.244	22.117	73.7	64.2
5	9:16:41.407	1:13.739	22.819	27.364	23.556	74.7	62.7
6	9:17:52.191	1:10.784	22.996	25.777	22.011	75.1	64.5
7	9:19:02.836	1:10.645	22.685	25.902	22.058	75.1	64.0
8	9:20:15.499	1:12.663	23.083	26.873	22.707	75.4	63.5
9	9:21:26.583	1:11.084	22.869	26.003	22.212	74.8	64.5
10	9:22:38.234	1:11.651	22.668	26.160	22.823	68.8	65.5
11	9:23:48.693	1:10.459	22.682	25.889	21.888	75.5	65.2

(13) Finlay BRUNTON							
1	9:12:09.203			26.438	23.633	75.1	64.1
2	9:13:20.803	1:11.600	23.429	25.990	22.181	75.3	65.2
3	9:14:31.678	1:10.875	22.825	25.890	22.160	75.4	65.3
4	9:15:41.864	1:10.186	22.657	25.749	21.780	75.5	65.6
5	9:16:53.413	1:11.549	22.631	26.495	22.423	69.5	66.1
6	9:18:03.486	1:10.073	22.500	25.621	21.952	76.7	66.3
7	9:19:14.213	1:10.727	22.812	25.719	22.196	76.1	66.3
8	9:20:24.685	1:10.472	22.594	25.812	22.066	76.0	66.0
9	9:21:35.693	1:11.008	22.650	25.824	22.534	73.4	65.9
10	9:22:46.621	1:10.928	22.423	26.308	22.197	75.4	65.2

(117) Marc NISBET							
1	9:12:29.091			29.235	23.228	72.9	64.2
2	9:13:42.548	1:13.457	23.530	27.078	22.849	73.7	64.5
3	9:14:54.066	1:11.518	23.066	26.283	22.169	73.9	64.9
4	9:16:05.022	1:10.956	22.874	25.905	22.177	76.2	64.8
5	9:17:15.828	1:10.806	22.782	25.984	22.040	75.2	65.0
6	9:18:26.745	1:10.917	22.770	26.216	21.931	75.1	65.3
7	9:19:37.266	1:10.521	22.760	25.832	21.929	75.1	65.3
8	9:20:48.343	1:11.077	22.931	26.093	22.053	75.3	65.4
9	9:21:59.224	1:10.881	22.615	26.043	22.223	75.0	65.4
10	9:23:22.008	1:22.784	23.498	28.325	21.961	75.7	65.5

(17) Kyle NISBET							
1	9:12:27.816			27.168	22.686	73.0	64.8
2	9:13:39.377	1:11.561	23.009	26.387	22.165	74.3	65.7
3	9:14:50.585	1:11.208	22.729	26.202	22.277	74.7	65.1
4	9:16:01.209	1:10.624	22.852	25.903	21.869	74.8	65.5
5	9:17:11.289	1:10.080	22.451	25.859	21.770	75.3	65.3
6	9:18:21.751	1:10.462	22.566	25.988	21.908	74.9	65.2
7	9:19:32.561	1:10.810	22.514	25.951	22.345	75.1	64.3
8	9:20:43.514	1:10.953	22.870	26.012	22.071	74.6	64.3
9	9:21:54.130	1:10.616	22.621	26.013	21.982	74.5	64.6
10	9:23:04.764	1:10.634	22.615	26.000	22.019	74.8	64.4

(110) Calum CONWAY							
1	9:12:25.102			27.342	22.870	72.7	63.9
2	9:13:37.682	1:12.580	23.476	26.322	22.782	74.2	64.4
3	9:14:49.153	1:11.471	22.943	26.350	22.178	74.2	64.2
4	9:16:00.053	1:10.900	22.956	25.879	22.065	75.4	64.6
5	9:17:10.924	1:10.871	22.789	25.953	22.129	75.2	64.5
6	9:18:31.020	1:20.096	27.825	30.105	22.166	73.7	64.5
7	9:19:41.897	1:10.877	22.783	25.998	22.096	74.7	63.8
8	9:20:52.520	1:10.623	22.681	25.888	22.054	74.8	63.7
9	9:22:03.491	1:10.971	22.857	25.978	22.136	74.6	63.8
10	9:23:14.865	1:11.374	22.968	26.145	22.261	74.2	63.9

(68) Sam CORSON							
1	9:12:22.298			26.625	22.985	73.7	65.2
2	9:13:32.731	1:10.433	22.822	25.835	21.776	75.1	65.4
3	9:14:44.125	1:11.394	23.215	26.155	22.024	74.7	65.8
4	9:15:56.933	1:12.808	22.569	26.628	23.611	73.3	65.5
5	9:17:07.132	1:10.199	22.493	25.882	21.824	75.2	66.0
6	9:18:18.951	1:11.819	22.794	26.035	22.990	71.8	65.9
7	9:19:29.260	1:10.309	22.631	25.731	21.947	75.7	65.9
8	9:20:39.609	1:10.349	22.738	25.781	21.830	75.0	65.5
9	9:21:49.858	1:10.249	22.565	25.748	21.936	75.7	65.8
10	9:23:01.080	1:11.222	23.315	25.933	21.974	74.7	64.8

(497) Max WATT							
1	9:12:03.169			27.160	22.615	73.0	64.4
2	9:13:14.592	1:11.423	23.240	26.198	21.985	74.6	65.0
3	9:14:25.326	1:10.73					

SMRC May race meeting

Scottish C1 Cup

Knockhill 1.267 miles

Qualifying 3

08/05/2022 09:10

Practice (12:00 Time) started at 9:10:42

Lap	Time of Day	Lap Tm	S1	S2	S3	S2Spd	SFSpd	Lap	Time of Day	Lap Tm	S1	S2	S3	S2Spd	SFSpd
(88) Henry GILLIESPIE															
1	9:12:34.982			29.360	22.980	70.9	64.3	2	9:13:55.050	1:19.292	26.085	29.010	24.197	70.4	60.6
2	9:13:47.432	1:12.450	23.531	26.613	22.306	74.7	65.0	3	9:15:12.027	1:16.977	25.392	28.791	22.794	70.8	63.2
3	9:14:59.010	1:11.578	23.147	26.360	22.071	74.9	64.9	4	9:16:27.602	1:15.575	24.860	28.172	22.543	71.8	63.1
4	9:16:10.368	1:11.358	23.063	26.312	21.983	75.1	65.2	5	9:17:43.809	1:16.207	25.418	28.100	22.689	72.0	63.1
5	9:17:22.147	1:11.779	23.262	26.249	22.268	75.7	65.0	6	9:18:59.031	1:15.222	24.604	28.210	22.408	71.9	63.2
6	9:18:33.959	1:11.812	23.547	26.331	21.934	75.4	65.3	7	9:20:15.933	1:16.902	24.698	28.598	23.606	71.8	63.0
7	9:19:44.741	1:10.782	22.802	26.036	21.944	75.1	65.5	8	9:21:31.844	1:15.911	24.940	28.397	22.574	72.0	64.0
8	9:20:56.164	1:11.423	23.074	26.225	22.124	75.2	65.3	9	9:22:47.497	1:15.653	24.460	27.872	23.321	72.6	63.7
9	9:22:08.631	1:12.467	23.252	27.281	21.934	74.6	65.0								
10	9:23:20.194	1:11.563	23.204	26.316	22.043	74.6	64.8								

(77) Lazo BANAEF															
1	9:12:11.929			26.652	22.649	72.3	63.9								
2	9:13:24.046	1:12.117	23.288	26.466	22.363	71.8	64.4								
3	9:14:35.484	1:11.438	23.200	26.006	22.232	74.2	64.3								
4	9:15:46.649	1:11.165	22.991	26.096	22.078	73.8	64.2								
5	9:16:57.928	1:11.279	23.056	26.074	22.149	73.4	64.4								
6	9:18:09.233	1:11.305	23.149	25.987	22.169	74.2	64.1								
7	9:19:20.581	1:11.348	22.987	26.220	22.141	72.9	62.8								
8	9:20:31.904	1:11.323	22.958	25.902	22.463	73.8	64.0								
9	9:21:43.366	1:11.462	23.083	25.974	22.405	74.0	63.9								
10	9:22:54.737	1:11.371	23.043	26.168	22.160	73.9	64.3								

(14) Rich FLETT															
1	9:12:22.167			27.746	23.868	72.9	59.6								
2	9:13:34.890	1:12.723	24.106	26.307	22.310	73.9	64.9								
3	9:14:47.705	1:12.815	23.182	27.067	22.566	72.5	64.8								
4	9:15:59.108	1:11.403	23.286	25.820	22.297	74.5	64.8								
5	9:17:09.893	1:10.785	22.739	25.800	22.246	74.8	64.4								
6	9:18:21.149	1:11.256	22.920	25.969	22.367	74.6	64.8								
7	9:19:32.541	1:11.392	22.791	25.902	22.699	74.5	60.1								
8	9:20:44.005	1:11.464	23.592	25.756	22.116	74.6	64.8								
9	9:21:55.215	1:11.210	22.892	26.138	22.180	73.9	64.9								
10	9:23:07.096	1:11.881	23.084	26.266	22.531	73.6	64.3								

(75) Donald ROSS															
1	9:12:09.010			27.533	24.886	73.1	63.4								
2	9:13:27.335	1:18.325	25.508	30.160	22.657	73.6	64.3								
3	9:14:39.103	1:11.768	23.407	26.382	21.979	74.9	65.0								
4	9:15:50.727	1:11.624	23.144	26.319	22.161	74.8	64.1								
5	9:17:03.064	1:12.337	23.339	26.974	22.024	74.1	64.7								
6	9:18:14.741	1:11.677	23.098	26.692	21.887	73.9	64.8								
7	9:19:26.005	1:11.264	22.975	26.164	22.125	75.1	64.2								
8	9:20:38.243	1:12.238	23.382	26.643	22.213	71.7	65.0								
9	9:21:49.845	1:11.602	23.121	26.335	22.146	74.8	63.9								
10	9:23:02.295	1:12.450	24.046	26.436	21.968	75.3	65.3								

(61) Ian COCHRANE															
1	9:12:38.810			28.449	23.509	70.3	59.2								
2	9:13:54.365	1:15.555	24.322	27.867	23.366	71.5	60.0								
3	9:15:08.834	1:14.469	24.498	27.358	22.613	71.8	61.2								
4	9:16:22.772	1:13.938	24.065	27.115	22.758	72.2	60.9								
5	9:17:36.767	1:13.995	24.189	27.356	22.450	72.2	61.3								
6	9:18:50.605	1:13.838	24.063	27.350	22.425	71.9	61.6								
7	9:20:04.233	1:13.628	24.008	27.184	22.436	72.5	61.6								
8	9:21:18.310	1:14.077	23.999	27.609	22.469	72.0	62.1								
9	9:22:32.288	1:13.978	23.800	27.613	22.565	71.6	62.1								
10	9:23:46.695	1:14.407	24.028	27.918	22.461	72.2	60.9								

(460) John PROCTOR															
1	9:12:13.233			29.538	23.717	69.3	61.0								
2	9:13:30.983	1:17.750	25.102	28.826	23.822	69.9	60.6								
3	9:14:49.916	1:18.933	25.632	29.556	23.745	69.8	61.5								
4	9:16:06.123	1:16.207	24.921	27.873	23.413	70.9	61.5								
5	9:17:23.149	1:17.026	25.104	28.500	23.422	72.1	62.3								
6	9:18:38.528	1:15.379	24.664	27.602	23.113	71.4	61.3								
7	9:19:54.221	1:15.693	24.615	28.169	22.909	70.0	61.7								
8	9:21:11.419	1:17.198	24.949	29.320	22.929	70.8	62.0								
9	9:22:27.821	1:16.402	24.674	28.610	23.118	70.5	62.0								
10	9:23:42.785	1:14.964	24.439	27.644	22.881	70.6	61.8								

(60) Gordon DUNDEE															
1	9:12:35.758			30.151	23.947	69.8	62.7								

Clerk of the Course

Sig : Steve Burns Time :

Chief Timekeeper : Ian Sharp (SMART Timing)

Results available at www.smart-timing.co.uk and www.speedhive.com

Printed: 08/05/2022 09:29:19

Orbits



SMRC May race meeting

Scottish C1 Cup

Knockhill 1.267 miles

Race 3 - 1st Race

08/05/2022 11:35

Race (10 Laps)

POLE POSITION

2	1	1
23 Thomas COMBER 1:09.843	1 Ross DUNN 1:09.618	1
4	3	2
13 Finlay BRUNTON 1:10.073	70 Andrew DAVIDSON 1:09.965	2
6	5	3
68 Sam CORSON 1:10.199	17 Kyle NISBET 1:10.080	3
8	7	4
529 James HITCHEN 1:10.320	822 Paul WINFIELD 1:10.227	4
10	9	5
117 Marc NISBET 1:10.521	24 Ayden WILSON 1:10.459	5
12	11	6
497 Max WATT 1:10.734	110 Calum CONWAY 1:10.623	6
14	13	7
77 Lazo BANAEI 1:11.165	88 Henry GILLIESPIE 1:10.782	7
16	15	8
75 Donald ROSS 1:11.264	14 Rich FLETT 1:11.210	8
18	17	9
460 John PROCTOR 1:14.964	61 Ian COCHRANE 1:13.628	9
	19	10
	60 Gordon DUNDEE 1:15.222	10

Clerk of the Course

Sig : Steve Burns Time :

Chief Timekeeper : Ian Sharp (SMART Timing)

 Results available at www.smart-timing.co.uk and www.speedhive.com

Printed: 08/05/2022 09:28:43

Orbits



SMRC May race meeting

Sorted on best lap time

Scottish Fiesta ST Cup

Knockhill 1.267 miles

Qualifying 4

08/05/2022 09:30

Practice (12:00 Time) started at 9:28:06

Pos	No.	Name	Make/Model	CC	Class	Laps	Best Tm	Diff	Best Speed	2nd Best
1	24	Steven GRAY	Ford Fiesta ST	2000	ST	12	1:01.238		74.477	1:01.391
2	31	Brodgy ORR	Ford Fiesta ST	2000	ST	7	1:01.271	0.033	74.437	1:01.402
3	52	Dave COLVILLE	Ford Fiesta ST	2000	ST	11	1:01.284	0.046	74.421	1:01.324
4	62	Liam McGILL	Ford Fiesta ST	2000	ST	5	1:01.315	0.077	74.384	1:02.162
5	37	Russell MORGAN	Ford Fiesta ST	2000	ST	12	1:01.425	0.187	74.251	1:02.056
6	69	Mark DICKSON	Ford Fiesta ST	2000	ST	12	1:01.475	0.237	74.190	1:01.509
7	38	Ben CREANOR	Ford Fiesta ST	2000	STC	10	1:01.886	0.648	73.697	1:01.957
8	333	Iain BLACKLEY	Ford Fiesta ST	2000	ST	12	1:01.962	0.724	73.607	1:02.060
9	61	Peter CRUICKSHANK	Ford Fiesta ST	2000	ST	12	1:02.106	0.868	73.436	1:02.363
10	21	Kieren PREEDY	Ford Fiesta ST	2000	STC	12	1:02.106	0.868	73.436	1:02.575
11	55	Stephen WARD	Ford Fiesta ST	2000	ST	12	1:02.570	1.332	72.892	1:02.574
12	68	Arran WARD	Ford Fiesta ST	2000	Gues	11	1:03.840	2.602	71.442	1:04.159
13	23	Lucy HALES-MAVER	Ford Fiesta ST	2000	ST	11	1:04.642	3.404	70.555	1:04.687
14	5	Wendy THORNE	Ford Fiest ST	2000	Gues	11	1:05.640	4.402	69.483	1:05.863

Announcements

Car No.61 - Selected lap times disallowed - Exceeding track limits

Clerk of the Course

Sig : Steve Burns Time :

Chief Timekeeper : Ian Sharp (SMART Timing)

 Results available at www.smart-timing.co.uk and www.speedhive.com

Printed: 08/05/2022 09:45:43

Orbits





SMRC May race meeting

Scottish Fiesta ST Cup

Knockhill 1.267 miles

Qualifying 4

08/05/2022 09:30

Practice (12:00 Time) started at 9:28:06

Lap	Time of Day	Lap Tm	S1	S2	S3	S2Spd	SFSpd	Lap	Time of Day	Lap Tm	S1	S2	S3	S2Spd	SFSpd
8	9:37:00.479	1:04.734			19.257	90.4	80.2								
9	9:38:04.926	1:04.447			19.234	90.9	80.8								
10	9:39:08.766	1:03.840			19.221	91.1	80.9								
11	9:40:13.344	1:04.578			19.725	91.1	79.8								

(23) Lucy HALES-MAVER

1	9:29:33.072			28.256	20.402	79.3	80.9
2	9:30:41.183	1:08.111	22.655	25.870	19.586	88.3	81.0
3	9:31:47.633	1:06.450	21.793	25.452	19.205	88.9	81.3
4	9:32:52.875	1:05.242	21.466	24.802	18.974	89.1	81.4
5	9:33:58.489	1:05.614	21.543	24.735	19.336	89.2	81.4
6	9:35:03.333	1:04.844	21.250	24.584	19.010	90.0	81.5
7	9:36:08.650	1:05.317	21.398	24.602	19.317	89.7	80.7
8	9:37:13.895	1:05.245	21.293	24.830	19.122	89.2	81.0
9	9:38:18.582	1:04.687	21.242	24.322	19.123	89.4	80.9
10	9:39:23.224	1:04.642	21.212	24.291	19.139	89.7	80.9
11	9:40:27.980	1:04.756	21.374	24.259	19.123	89.6	81.0

(5) Wendy THORNE

1	9:29:29.630			20.424	86.6	76.5
2	9:30:38.170	1:08.540		19.836	87.2	80.6
3	9:31:45.318	1:07.148		19.544	88.6	79.0
4	9:32:54.430	1:09.112		19.304	89.1	81.3
5	9:34:01.945	1:07.515		19.515	88.1	81.0
6	9:35:08.608	1:06.663		19.477	88.6	80.5
7	9:36:15.044	1:06.436		19.105	88.6	80.7
8	9:37:20.907	1:05.863		19.235	88.2	80.1
9	9:38:27.212	1:06.305		19.191	87.8	79.9
10	9:39:32.852	1:05.640		19.132	88.3	80.0
11	9:40:39.353	1:06.501		19.762	76.8	80.0

SMRC May race meeting

Scottish Fiesta ST Cup

Knockhill 1.267 miles

Race 4 - 1st Race

08/05/2022 12:00

Race (12 Laps)

POLE POSITION

2
31 Broddy ORR 1:01.271
4
62 Liam McGILL 1:01.315
6
69 Mark DICKSON 1:01.475
8
333 Iain BLACKLEY 1:01.962
10
21 Kieren PREEDY 1:02.106
12
68 Arran WARD 1:03.840
14
5 Wendy THORNE 1:05.640

1
24 Steven GRAY 1:01.238
3
52 Dave COLVILLE 1:01.284
5
37 Russell MORGAN 1:01.425
7
38 Ben CREANOR 1:01.886
9
61 Peter CRUICKSHANK 1:02.106
11
55 Stephen WARD 1:02.570
13
23 Lucy HALES-MAVER 1:04.642

1
2
3
4
5
6
7

Clerk of the Course

Sig : Steve Burns Time :

Chief Timekeeper : Ian Sharp (SMART Timing)

Results available at www.smart-timing.co.uk and www.speedhive.com

Printed: 08/05/2022 09:44:50

Orbits





Bulletin No. _____

SMRC May race meeting**Sorted on best lap time**

Super Touring Trophy

Knockhill 1.267 miles

Qualifying 5

08/05/2022 09:50

Practice (20:00 Time) started at 9:49:16

Pos	No.	Name	Make/Model	CC	Class	Laps	Best Tm	Diff	Best Speed	2nd Best
1	98	John CLELAND	Vauxhall Vectra	1998	STT	11	54.831		83.180	55.152
2	23	Conrad MURRAY	Ford Focus	2000	STT	14	55.302	0.471	82.472	55.326
3	1	Steffan IRMLER	Vauxhall Astra	2000	STT	16	57.538	2.707	79.267	57.590
4	67	Tony ABSOLOM	Vauxhall Cavalier	2000	STT	12	58.256	3.425	78.290	58.396
5	44	Allister McMILLAN	Nissan Primera	2000	STT	4	1:03.169	8.338	72.201	1:05.390

Announcements

Car No.98 - No working transponder - Please fix before 1st Race

Clerk of the Course

Sig : Steve Burns Time :

Chief Timekeeper : Ian Sharp (SMART Timing)

Results available at www.smart-timing.co.uk and www.speedhive.com

Printed: 08/05/2022 10:11:48

Orbits



**SMRC May race meeting****Super Touring Trophy**

Knockhill 1.267 miles

Qualifying 5

08/05/2022 09:50

Practice (20:00 Time) started at 9:49:16

Lap	Time of Day	Lap Tm	S1	S2	S3	S2Spd	SFSpd	Lap	Time of Day	Lap Tm	S1	S2	S3	S2Spd	SFSpd
(98) John CLELAND															
1	9:50:38.118														
2	9:51:39.592	1:01.474													
3	9:52:37.365	57.773													
4	9:53:33.698	56.333													
5	9:54:29.798	56.100													
6	9:55:24.950	55.152													
7	9:56:33.591	1:08.641													
8	10:00:24.739	3:51.148													
9	10:01:20.403	55.664													
10	10:02:15.234	54.831													
11	10:03:19.205	1:03.971													
(23) Conrad MURRAY															
1	9:52:02.235			39.981	28.299	52.3	61.6								
2	9:53:17.380	1:15.145	28.070	28.052	19.023	82.3	99.7								
3	9:54:17.739	1:00.359	19.936	23.055	17.368	112.4	103.9								
4	9:55:15.255	57.516	18.939	21.786	16.791	114.3	102.8								
5	9:56:11.879	56.624	18.342	21.704	16.578	113.2	103.2								
6	9:57:07.847	55.968	18.099	21.100	16.769	113.7	101.8								
7	9:58:03.383	55.536	18.074	20.879	16.583	113.9	103.6								
8	9:58:58.943	55.560	18.012	20.876	16.672	114.3	102.9								
9	9:59:54.269	55.326	18.115	20.846	16.365	114.1	104.7								
10	10:00:49.843	55.574	18.148	20.969	16.457	113.9	105.0								
11	10:01:45.145	55.302	17.905	20.966	16.431	115.7	104.5								
12	10:02:40.506	55.361	18.201	20.833	16.327	115.1	104.2								
13	10:03:36.955	56.449	17.782	20.859	17.808	114.3	70.9								
14	10:05:20.366	1:43.411	28.175	35.353	39.883	51.9	16.9								
(1) Steffan IRMLER															
1	9:50:41.540			26.791	19.953	90.0	86.9								
2	9:51:44.046	1:02.506	20.807	24.028	17.671	96.4	94.0								
3	9:52:44.364	1:00.318	19.513	23.436	17.369	101.2	94.4								
4	9:53:44.280	59.916	19.521	22.880	17.515	101.8	93.6								
5	9:54:43.771	59.491	19.419	22.856	17.216	102.3	94.4								
6	9:55:43.521	59.750	19.750	22.566	17.434	102.6	94.5								
7	9:56:42.160	58.639	19.171	22.374	17.094	103.1	94.7								
8	9:57:48.255	1:06.095	19.457	22.472	24.166	97.4	35.0								
9	10:00:05.464	2:17.209	1:36.025	23.329	17.855	100.2	93.7								
10	10:01:03.507	58.043	19.046	22.119	16.878	102.9	95.1								
11	10:02:01.539	58.032	19.059	21.919	17.054	103.4	94.3								
12	10:02:59.077	57.538	18.803	21.929	16.806	103.2	94.7								
13	10:03:56.667	57.590	18.660	21.926	17.004	103.7	93.5								
14	10:04:54.752	58.085	18.826	22.128	17.131	103.2	94.0								
15	10:05:52.440	57.688	18.586	22.042	17.060	102.5	94.1								
16	10:07:01.087	1:08.647	18.721	23.217	26.709	79.2	32.0								
(67) Tony ABSOLOM															
1	9:50:38.822			25.584	19.565	95.1	83.0								
2	9:51:41.946	1:03.124	21.406	23.900	17.818	102.8	95.7								
3	9:52:43.022	1:01.076	20.396	23.133	17.547	102.9	96.3								
4	9:53:43.271	1:00.249	19.882	22.725	17.642	103.1	95.9								
5	9:54:42.288	59.017	19.489	22.352	17.176	103.6	96.0								
6	9:55:41.682	59.394	19.473	22.199	17.722	103.4	95.1								
7	9:56:40.887	59.205	19.540	22.378	17.287	104.5	96.3								
8	9:57:39.444	58.557	19.373	21.838	17.346	104.4	96.3								
9	9:58:37.700	58.256	19.233	22.013	17.010	105.7	96.4								
10	9:59:36.096	58.396	19.056	22.230	17.110	103.6	96.7								
11	10:00:36.801	1:00.705	19.717	23.341	17.647	103.7	96.3								
12	10:01:40.230	1:03.429	19.775	22.796	20.858	105.0	36.1								
(44) Allister McMILLAN															
1	9:51:16.183			29.720	21.950	76.3	90.6								
2	9:52:19.352	1:03.169	20.715	23.418	19.036	101.1	90.1								
3	9:53:24.742	1:05.390	21.499	25.025	18.866	98.8	92.2								
4	9:54:37.239	1:12.497	20.271	25.729	26.497	69.2	33.0								

Clerk of the Course

Sig : Steve Burns Time :

Chief Timekeeper : Ian Sharp (SMART Timing)

Results available at www.smart-timing.co.uk and www.speedhive.com

Printed: 08/05/2022 10:12:15

Orbits

SMRC May race meeting

Super Touring Trophy

Knockhill 1.267 miles

Race 5 - 1st Race - David Leslie Trophy

08/05/2022 13:00

Race (15:00 Time)

POLE POSITION

2
23 Conrad MURRAY
55.302

1
98 John CLELAND
54.831

1

4
67 Tony ABSOLOM
58.256

3
1 Steffan IRMLER
57.538

2
6

5
44 Allister McMILLAN
1:03.169

3
8
7
4
10
9
5
12
11
6
14
13
7

56 Piers GRANGE

59 Jack GADD

16
15
8

19 Graham WAIT

101 Malcolm HARDING

18
17
9

159 Gary WAIT

3 Ashley SHELSWELL

20
19
10

58 Dave GADD

33 Paul NEVILL

Clerk of the Course

Orbits

Sig : Steve Burns Time :

Chief Timekeeper : Ian Sharp (SMART Timing)


 Results available at www.smart-timing.co.uk and www.speedhive.com




Bulletin No. _____

SMRC May race meeting

Super Touring Trophy	Knockhill 1.267 miles
Race 5 - 1st Race - David Leslie Trophy	08/05/2022 13:00
Race (15:00 Time)	



22
9 Mark FREEMANTLE

21
57 Tony PAXMAN

11

Clerk of the Course Orbits

Sig : Steve Burns Time :

Chief Timekeeper : Ian Sharp (SMART Timing)

Results available at www.smart-timing.co.uk and www.speedhive.com

Printed: 08/05/2022 10:16:59





Bulletin No. _____

SMRC May race meeting**Sorted on best lap time****Scottish Classic Sports & Saloon Championship****Knockhill 1.267 miles****Qualifying 6****08/05/2022 10:15****Practice (12:00 Time) started at 10:10:43**

Pos	No.	Name	Make/Model	CC	Class	Laps	Best Tm	Diff	Best Speed	2nd Best
1	63	John KINMOND	Rover 3500	3500	CE	11	56.993		80.025	57.128
2	78	Andrew GRAHAM	Triumph TR8	3900	CE	11	57.434	0.441	79.410	57.589
3	13	Alastair BAPTIE	MGB GT V8	3500	CE	10	58.074	1.081	78.535	58.405
4	73	Elliot PATERSON	Morgan 8	3500	CD	10	58.781	1.788	77.590	58.836
5	4	Charlie COPE	VW Golf Gti	1800	CB	9	58.958	1.965	77.357	59.658
6	51	Jimmy CROW	MGB GT V8	3500	CE	10	1:00.230	3.237	75.724	1:00.930
7	91	Craig HOUSTON	Lotus Excel	2174	CB	11	1:01.073	4.080	74.678	1:01.301
8	173	Kenneth BROWN	TVR Griffith		CC	4	1:01.191	4.198	74.534	1:01.760
9	2	Alasdair COATES	Ford Escort	2000	CB	11	1:02.009	5.016	73.551	1:02.015
10	11	Iain MITCHELL	Vauxhall Nova	1300	CA	11	1:04.508	7.515	70.702	1:04.890
11	27	Mario FERRARI	Alfa Sprint Trofeo	1498	CA	3	1:05.049	8.056	70.114	1:18.274
12	64	Adam KINMOND	Rover Vitesse		CD	4	1:05.566	8.573	69.561	1:07.867
13	66	Duncan O'NEILL	Ford Fiesta XR2	1600	XR	10	1:05.918	8.925	69.190	1:06.746
14	69	Niki DICKSON	Lotus Cortina Mk1	1600	CB	8	1:06.301	9.308	68.790	1:06.692
15	71	Paul BOWERS	Fiat 128	1300	CA	9	1:06.591	9.598	68.490	1:06.833
16	40	Ian MORTON	Austin A40 Farina	1360	CA	10	1:06.753	9.760	68.324	1:07.421
17	5	Michael LONGSTAFFE	MG Midget	1380	CA	2	1:09.907	12.914	65.242	
18	36	David REILLY	Ford Fiesta XR2	1600	XR	9	1:11.489	14.496	63.798	1:11.828

Clerk of the Course

Sig : Steve Burns Time :

Chief Timekeeper : Ian Sharp (SMART Timing)

Results available at www.smart-timing.co.uk and www.speedhive.com

Printed: 08/05/2022 10:37:55

Orbits





Bulletin No. _____

SMRC May race meeting

Scottish Classic Sports & Saloon Championship

Knockhill 1.267 miles

Qualifying 6

08/05/2022 10:15

Practice (12:00 Time) started at 10:10:43

Lap	Time of Day	Lap Tm	S1	S2	S3	S2Spd	SFSpd
(63) John KINMOND							
1	10:12:18.823			27.534	20.078	89.6	95.3
2	10:13:24.883	1:06.060	22.067	25.463	18.530	103.7	102.9
3	10:14:23.658	58.775	19.169	22.010	17.596	113.0	105.2
4	10:15:21.218	57.560	18.636	21.634	17.290	113.2	103.9
5	10:23:51.775	6:55.916		25.920	18.500	89.5	102.8
6	10:24:50.998	59.223	19.113	22.197	17.913	112.6	103.6
7	10:25:48.126	57.128	18.597	21.675	16.856	113.2	103.7
8	10:26:45.119	56.993	18.527	21.456	17.010	114.9	102.6
9	10:27:42.333	57.214	18.564	21.621	17.029	113.7	104.0
10	10:28:40.372	58.039	18.932	21.844	17.263	112.8	103.2
11	10:29:39.082	58.710	19.268	22.196	17.246	113.4	103.9

Lap	Time of Day	Lap Tm	S1	S2	S3	S2Spd	SFSpd
(78) Andrew GRAHAM							
1	10:12:05.272				19.015	99.3	101.5
2	10:13:04.688	59.416			17.287	114.1	104.0
3	10:14:03.620	58.932			17.456	113.0	102.3
4	10:15:03.373	59.753			18.209	113.9	102.1
5	10:23:36.730	7:07.405			17.233	112.0	102.3
6	10:24:34.720	57.990			17.193	113.4	102.1
7	10:25:32.154	57.434			16.957	113.4	102.6
8	10:26:29.743	57.589			16.860	112.8	102.8
9	10:27:27.506	57.763			16.983	113.2	103.1
10	10:28:25.408	57.902			17.020	113.2	102.3
11	10:29:23.998	1:16.590			24.653	75.4	28.2

Lap	Time of Day	Lap Tm	S1	S2	S3	S2Spd	SFSpd
(13) Alastair BAPTIE							
1	10:13:37.183			27.004	22.630	76.6	68.0
2	10:14:46.210	1:09.027	23.616	25.750	19.661	81.3	91.1
3	10:23:28.886	7:32.912		23.030	17.815	97.3	92.6
4	10:24:27.291	58.405		21.892	17.296	102.6	94.8
5	10:25:25.365	58.074	18.859	21.896	17.319	101.1	94.8
6	10:26:24.367	59.002	19.516	22.145	17.341	104.7	94.4
7	10:27:23.420	59.053	18.855	22.618	17.580	100.5	95.9
8	10:28:21.866	58.446	18.823	22.163	17.460	102.3	93.5
9	10:29:21.457	59.591	19.047	23.069	17.475	101.4	92.3
10	10:30:25.261	1:03.804	19.498	21.644	22.662	99.3	23.5

Lap	Time of Day	Lap Tm	S1	S2	S3	S2Spd	SFSpd
(73) Elliot PATERSON							
1	10:12:04.245			26.603	19.469	86.6	89.5
2	10:13:04.995	1:00.750	20.181	22.244	18.325	102.1	89.6
3	10:14:04.904	59.909	19.874	22.026	18.009	104.2	91.8
4	10:15:04.602	59.698	19.244	22.076	18.378	103.6	92.2
5	10:23:38.573	7:07.240		24.380	18.393	100.6	91.2
6	10:24:40.398	1:01.825		23.939	17.900	100.8	92.6
7	10:25:39.234	58.836	19.207	22.013	17.616	101.7	92.1
8	10:26:38.015	58.781	19.246	21.930	17.605	102.1	92.6
9	10:27:37.026	59.011	19.209	22.173	17.629	102.6	92.1
10	10:28:35.262	1:50.036	19.021	22.567	1:08.448	97.0	25.4

Lap	Time of Day	Lap Tm	S1	S2	S3	S2Spd	SFSpd
(4) Charlie COPE							
1	10:12:00.348				18.801	94.1	87.5
2	10:13:00.943	1:00.595			17.862	99.6	90.3
3	10:14:05.497	1:04.554			21.088	88.4	91.1
4	10:15:05.155	59.658			18.162	101.1	92.6
5	10:23:42.468	7:04.325			19.347	76.7	91.3
6	10:24:41.426	58.958			17.610	100.8	90.9
7	10:25:41.955	1:00.529			17.802	97.4	90.2
8	10:26:42.230	1:00.275			17.696	98.7	90.7
9	10:27:55.953	1:13.723			27.205	81.7	31.7

Lap	Time of Day	Lap Tm	S1	S2	S3	S2Spd	SFSpd
(51) Jimmy CROW							
1	10:12:15.909			29.577	22.032	77.0	80.2
2	10:13:23.870	1:07.961	23.006	25.739	19.216	91.9	85.3
3	10:14:28.560	1:04.690	21.979	23.991	18.720	97.0	89.0
4	10:15:30.641	1:02.081	20.582	23.364	18.135	100.2	92.2
5	10:23:57.133	6:45.346		24.384	18.697	96.6	89.4
6	10:24:58.063	1:00.930	19.924	23.096	17.910	100.9	91.9
7	10:25:59.185	1:01.122	19.823	23.427	17.872	100.3	91.3
8	10:26:59.415	1:00.230	19.615	22.681	17.934	101.4	93.1
9	10:28:01.169	1:01.754	19.713	24.082	17.959	99.4	92.4
10	10:29:06.521	1:05.352	19.815	23.356	22.181	100.5	37.1

Lap	Time of Day	Lap Tm	S1	S2	S3	S2Spd	SFSpd
(91) Craig HOUSTON							
1	10:12:12.667				23.611	63.4	78.7
2	10:13:20.231	1:07.564			19.829	96.3	85.1
3	10:14:23.822	1:03.591			19.065	96.3	86.0
4	10:15:24.895	1:01.073			18.611	96.7	85.5
5	10:23:54.255	6:50.643			19.635	85.9	86.3
6	10:24:55.673	1:01.418			18.699	96.1	86.4
7	10:26:00.015	1:04.342			19.052	95.3	84.8
8	10:27:01.316	1:01.301			19.103	96.3	84.7
9	10:28:02.697	1:01.381			18.844	95.9	86.0
10	10:29:04.192	1:01.495			18.820	96.0	86.7
11	10:30:19.023	1:14.831			28.198	70.2	26.0

Lap	Time of Day	Lap Tm	S1	S2	S3	S2Spd	SFSpd
(173) Kenneth BROWN							
1	10:11:56.117				27.287	19.311	94.8
2	10:12:59.541	1:03.424	20.955	24.554	17.915	105.8	96.6
3	10:14:01.301	1:01.760	20.309	23.821	17.630	108.6	91.9
4	10:15:02.492	1:01.191	20.159	22.975	18.057	109.8	97.5

Lap	Time of Day	Lap Tm	S1	S2	S3	S2Spd	SFSpd
(2) Alasdair COATES							
1	10:11:54.217			25.454	18.848	95.2	90.2
2	10:12:56.434	1:02.217	20.426	23.181	18.610	99.6	89.7
3	10:14:00.071	1:03.637	20.775	23.901	18.961	97.5	89.6
4	10:15:02.279	1:02.208	20.227	23.267	18.714	100.9	88.9
5	10:23:39.861	7:06.074		24.244	18.992	98.5	90.2
6	10:24:42.504	1:02.643		23.606	18.863	98.0	89.5
7	10:25:44.672	1:02.168	19.986	23.443	18.739	99.9	88.4
8	10:26:46.687	1:02.015	20.287	23.185	18.543	100.2	90.3
9	10:27:48.830	1:02.143	20.052	23.479	18.612	101.7	88.9
10	10:28:50.839	1:02.009	20.364	23.080	18.565	101.5	88.8
11	10:29:53.084	1:02.245	20.197	23.333	18.715	101.5	89.1

Lap	Time of Day	Lap Tm	S1	S2	S3	S2Spd	SFSpd
(11) Iain MITCHELL							
1	10:12:04.672			26.756	20.223	86.3	73.9
2	10:13:10.379	1:05.707	21.684	24.652	19.371	88.4	79.4
3	10:14:14.887	1:04.508	20.907	24.365	19.236	88.8	79.5
4	10:15:20.577	1:05.690	21.293	25.018	19.379	88.0	79.0
5	10:23:53.756	6:52.789		25.250	19.788	88.6	79.0
6	10:24:59.089	1:05.333	21.290	24.387	19.656	89.6	79.8
7	10:26:03.979	1:04.890	20.983	24.543	19.364	89.5	81.4
8	10:27:09.322	1:05.343	21.299	24.713	19.331	87.8	79.7
9	10:28:14.772	1:05.450	21.292	24.948	19.210	87.7	79.7
10	10:29:19.794	1:05.022	20.962	24.678	19.382	88.5	80.5
11	10:30:30.274	1:10.480	21.600	24.783	24.097	88.8	21.8

Lap	Time of Day	Lap Tm	S1	S2	S3	S2Spd	SFSpd
(27) Mario FERRARI							
1	10:12:11.741			30.347	24.091	62.7	71.5
2	10:13:30.015	1:18.274	26.431	29.071	22.772	75.7	81.4
3	10:14:35.064	1:05.049	22.710	23.546	18.793	93.3	84.5

Lap	Time of Day	Lap Tm	S1	S2	S3	S2Spd	SFSpd
(64) Adam KINMOND							
1	10:12:17.288				21.985	80.6	87.5
2	10:13:25.155	1:07.867			19.983	88.5	89.0
3	10:14:30.721	1:05.566			18.224	100.9	91.6
4	10:24:40.720	7:25.885			28.633	62.7	25.8

Lap	Time of Day	Lap Tm	S1	S2	S3	S2Spd	SFSpd
(66) Duncan O'NEILL							
1	10:12:28.943			29.653	22.332	73.3	70.9
2	10:13:39.850	1:10.907	23.532	26.724	20.651	80.8	72.3
3	10:14:49.814	1:09.964	22.856	25.826	21.282	81.3	71.8
4	10:23:46.433	7:35.845		30.427	21.112	76.2	72.2
5	10:24:56.002	1:09.569		25.866	20.342	81.6	72.8
6	10:26:03.862						



Bulletin No. _____

SMRC May race meeting

Scottish Classic Sports & Saloon Championship

Knockhill 1.267 miles

Qualifying 6

08/05/2022 10:15

Practice (12:00 Time) started at 10:10:43

Lap	Time of Day	Lap Tm	S1	S2	S3	S2Spd	SFSpd	Lap	Time of Day	Lap Tm	S1	S2	S3	S2Spd	SFSpd
6	10:27:22.825	1:22.505	24.393	38.098	20.014	81.0	77.5								
7	10:28:32.214	1:09.389	25.814	24.406	19.169	93.3	83.0								
8	10:30:09.250	1:37.036	35.182	29.801	32.053	84.7	21.6								

(71) Paul BOWERS

1	10:12:08.152				23.779	82.3	74.6
2	10:13:21.223	1:13.071			22.211	88.3	80.8
3	10:14:32.820	1:11.597			20.266	88.6	80.0
4	10:23:35.578	7:49.216			19.817	87.8	79.7
5	10:24:43.624	1:08.046			19.834	89.8	81.4
6	10:25:50.457	1:06.833			19.566	88.9	81.1
7	10:26:57.048	1:06.591			19.622	89.7	80.2
8	10:28:04.840	1:07.792	21.611	26.632	19.549	88.5	79.2
9	10:29:18.079	1:13.239			26.334	90.7	21.6

(40) Ian MORTON

1	10:12:25.555			28.927	21.655	77.0	74.9
2	10:13:37.270	1:11.715	24.083	27.056	20.576	82.1	76.6
3	10:14:46.223	1:08.953	22.821	25.751	20.381	82.5	75.9
4	10:23:42.048	7:34.196		27.422	21.468	79.1	74.8
5	10:24:52.418	1:10.370		26.236	20.946	83.0	75.7
6	10:26:03.769	1:11.351	23.456	27.122	20.773	82.3	73.8
7	10:27:11.827	1:08.058	23.181	25.196	19.681	84.7	77.6
8	10:28:18.580	1:06.753	21.885	25.100	19.768	85.3	77.7
9	10:29:26.001	1:07.421	21.725	25.266	20.430	85.6	76.3
10	10:30:33.931	1:07.930	22.075	25.753	20.102	84.3	75.8

(5) Michael LONGSTAFFE

1	10:12:28.683				21.441	75.4	84.5
2	10:13:38.590	1:09.907			20.758	91.1	78.3

(36) David REILLY

1	10:12:47.404				26.044	62.5	68.8
2	10:14:09.449	1:22.045			22.129	76.9	70.1
3	10:15:27.127	1:17.678			22.086	76.8	71.1
4	10:24:04.699	6:55.294			21.666	78.1	70.4
5	10:25:16.527	1:11.828			20.959	78.9	72.1
6	10:26:28.016	1:11.489			20.912	79.3	72.7
7	10:27:40.314	1:12.298			21.122	81.1	72.6
8	10:28:52.921	1:12.607			21.725	80.0	72.6
9	10:30:11.869	1:18.948			27.287	78.5	19.5

Clerk of the Course

Sig : Steve Burns Time :

Chief Timekeeper : Ian Sharp (SMART Timing)

Results available at www.smart-timing.co.uk and www.speedhive.com

Printed: 08/05/2022 10:38:30

Orbits





Bulletin No. _____

SMRC May race meeting

Scottish Classic Sports & Saloon Championship

Knockhill 1.267 miles

Race 6 - 1st Race

08/05/2022 13:30

Race (12 Laps)

POLE POSITION

2

78 Andrew GRAHAM
57.434

4

73 Elliot PATERSON
58.781

6

51 Jimmy CROW
1:00.230

8

173 Kenneth BROWN
1:01.191

10

11 Iain MITCHELL
1:04.508

12

64 Adam KINMOND
1:05.566

14

69 Niki DICKSON
1:06.301

16

40 Ian MORTON
1:06.753

18

36 David REILLY
1:11.489

1

63 John KINMOND
56.993

3

13 Alastair BAPTIE
58.074

5

4 Charlie COPE
58.958

7

91 Craig HOUSTON
1:01.073

9

2 Alasdair COATES
1:02.009

11

27 Mario FERRARI
1:05.049

13

66 Duncan O'NEILL
1:05.918

15

71 Paul BOWERS
1:06.591

17

5 Michael LONGSTAFFE
1:09.907

1

2

3

4

5

6

7

8

9

Clerk of the Course

Sig : Steve Burns Time :

Chief Timekeeper : Ian Sharp (SMART Timing)

Results available at www.smart-timing.co.uk and www.speedhive.com

Printed: 08/05/2022 10:39:02

Orbits



SMRC May race meeting
Sorted on Laps
Scottish Mini Cooper / Mini Cooper S Cup
Knockhill 1.267 miles
Race 1 - 1st Race
08/05/2022 10:40
Race (12 Laps) started at 10:42:07

Pos	No.	Name	Make/Model	CC	Class	Laps	Total Tm	Diff	Best Tm	In Lap	2nd Best
1	70	Oliver MORTIMER	Mini Cooper R53	1600	Gues	12	11:49.427		58.338	2	58.419
2	97	Jamie BLAKE	Mini Cooper R53	1600	R53	12	11:51.918	2.491	58.422	9	58.441
3	5	Andrew LAMONT	Mini Cooper R53	1600	R53	12	11:59.730	10.303	58.875	4	59.043
4	19	Christopher WATT	Mini Cooper R53	1600	R53	12	12:25.130	35.703	1:00.983	5	1:01.238
5	1	Michael WEDDELL	Mini Cooper	1600	SM	12	12:39.920	50.493	1:02.453	5	1:02.470
6	25	Chad LITTLE	Mini Cooper	1600	SM	12	12:44.597	55.170	1:02.520	4	1:02.641
7	23	Ian MUNRO	Mini Cooper	1600	SM	12	12:45.184	55.757	1:02.759	4	1:02.768
8	65	Jack IRVINE	Mini Cooper	1600	SMN	12	12:45.793	56.366	1:02.453	5	1:02.650
9	94	Ryan SMITH	Mini Cooper	1600	SM	12	12:46.198	56.771	1:02.638	5	1:02.710
10	22	Finn MACHE	Mini Cooper	1600	SMN	12	12:52.336	1:02.909	1:02.996	3	1:03.180
11	18	Daniel PATTERSON	Mini Cooper	1600	SM	11	11:53.332	1 Lap	1:03.124	4	1:03.264
12	17	Chris COCKBURN	Mini Cooper	1600	SM	11	11:58.761	1 Lap	1:03.818	6	1:03.854
13	50	Andrew BELL	Mini Cooper	1600	SM	11	12:00.965	1 Lap	1:03.996	6	1:04.068
14	333	Ewan ROBERTSON	Mini Cooper	1600	SMN	11	12:06.106	1 Lap	1:04.116	6	1:04.373
15	28	David TAYLOR	Mini Cooper	1600	SM	11	12:06.196	1 Lap	1:03.804	3	1:03.826
16	76	Jamie BROWN	Mini Cooper	1600	SMN	11	12:07.219	1 Lap	1:04.083	7	1:04.293
17	30	Gordon LONG	Mini Cooper	1600	SM	10	11:57.494	2 Laps	1:02.578	5	1:02.593
Not classified											
DNF	95	Craig BLAKE	Mini Cooper R53	1600	R53	3	3:31.210	DNF	59.628	2	1:29.353
DNF	111	Neil HOSE	Mini Cooper	1600	SM	2	2:47.642	DNF	1:35.894	2	

Announcements

AMENDED RESULT 12:51 - Car No.28 - Racetime includes 5 second time penalty Q12.21.1

Margin of Victory	Avg. Speed	Best Lap Tm	Best Speed	Best Lap by
2.491	77.147	58.338	78.180	70 - Oliver MORTIMER

Clerk of the Course

Sig : Steve Burns Time :

Chief Timekeeper : Ian Sharp (SMART Timing)

 Results available at www.smart-timing.co.uk and www.speedhive.com

Printed: 08/05/2022 12:59:25

Orbits


SMRC May race meeting

Scottish Mini Cooper / Mini Cooper S Cup

Knockhill 1.267 miles

Race 1 - 1st Race

08/05/2022 10:40

Race (12 Laps) started at 10:42:07

Lap	Time of Day	Lap Tm	S1	S2	S3	S2Spd	SFSpd
(70) Oliver MORTIMER							
1	10:43:09.595				18.171	96.1	86.1
2	10:44:07.933	58.838			17.685	96.0	86.3
3	10:45:06.630	58.697			17.936	95.9	84.7
4	10:46:05.211	58.581			17.874	95.2	84.8
5	10:47:04.005	58.794			17.989	95.1	84.5
6	10:48:02.594	58.589			17.854	95.7	84.8
7	10:49:01.204	58.610			17.867	94.7	85.8
8	10:49:59.623	58.419			17.796	95.6	85.5
9	10:50:58.233	58.610			18.043	95.3	84.8
10	10:51:57.063	58.830			17.980	95.9	85.3
11	10:52:57.172	1:00.109			17.939	95.3	84.3
12	10:53:56.954	59.782			18.211	93.5	82.5

(97) Jamie BLAKE							
1	10:43:10.173				17.788	96.8	85.9
2	10:44:09.182	59.009	19.016	22.084	17.909	95.5	85.9
3	10:45:08.018	58.836			17.720	97.8	85.8
4	10:46:06.592	58.574		21.928	17.643	97.8	86.4
5	10:47:05.263	58.671	19.024	21.978	17.669	96.3	86.4
6	10:48:03.839	58.576	18.836	21.998	17.742	96.6	86.3
7	10:49:02.311	58.472			17.705	97.3	86.5
8	10:50:00.752	58.441		21.962	17.668	97.5	86.3
9	10:50:59.174	58.422	18.738	22.015	17.669	96.6	86.5
10	10:51:57.752	58.578			17.758	96.8	86.4
11	10:52:57.749	59.997		22.982	17.860	96.8	85.8
12	10:53:59.445	1:01.696	19.098	24.180	18.418	83.0	84.5

(5) Andrew LAMONT							
1	10:43:10.848			22.150	18.103	97.7	84.1
2	10:44:09.891	59.043	19.234	21.963	17.846	96.4	84.9
3	10:45:09.088	59.197	19.339	21.975	17.883	96.8	83.9
4	10:46:07.963	58.875	19.170	21.903	17.802	96.3	83.5
5	10:47:07.141	59.178	19.231	22.006	17.941	94.9	83.8
6	10:48:06.662	59.521			18.113	94.8	83.9
7	10:49:06.175	59.513		22.171	18.074	95.5	83.3
8	10:50:05.766	59.591	19.335	22.154	18.102	94.8	83.3
9	10:51:05.774	1:00.008	19.435	22.419	18.154	94.3	83.4
10	10:52:05.889	1:00.115	19.431	22.459	18.225	94.3	83.2
11	10:53:06.373	1:00.484	19.490	22.750	18.244	92.6	82.5
12	10:54:07.257	1:00.884	19.553	22.613	18.718	91.8	81.1

(19) Christopher WATT							
1	10:43:15.444			23.421	18.696	93.6	84.1
2	10:44:18.733	1:03.289	21.041	23.298	18.950	94.1	82.4
3	10:45:20.048	1:01.315	19.878	23.086	18.351	93.1	82.4
4	10:46:21.563	1:01.515	20.030	22.987	18.498	93.7	81.7
5	10:47:22.546	1:00.988	19.852	22.586	18.545	94.9	81.8
6	10:48:24.159	1:01.613	19.991	22.988	18.634	93.9	81.8
7	10:49:25.423	1:01.264	19.957	22.883	18.424	93.1	81.6
8	10:50:27.155	1:01.732	19.948	22.836	18.948	92.2	80.7
9	10:51:28.617	1:01.462	20.124	22.846	18.492	92.3	81.9
10	10:52:29.964	1:01.347	20.138	22.700	18.509	91.6	81.6
11	10:53:31.419	1:01.455	20.149	22.864	18.442	92.8	81.3
12	10:54:32.657	1:01.238	19.950	22.782	18.506	92.9	79.9

(1) Michael WEDDELL							
1	10:43:15.463				19.249	86.6	76.4
2	10:44:18.827	1:03.364			19.440	85.9	75.4
3	10:45:21.826	1:02.999			19.292	85.9	76.3
4	10:46:24.313	1:02.487			19.290	85.9	75.8
5	10:47:26.766	1:02.453			19.339	85.9	75.7
6	10:48:29.236	1:02.470			19.432	85.8	76.1
7	10:49:31.870	1:02.634			19.304	85.6	76.4
8	10:50:34.648	1:02.778			19.328	85.3	76.3
9	10:51:37.261	1:02.613			19.351	85.6	75.9
10	10:52:40.101	1:02.840			19.472	85.8	75.7
11	10:53:43.239	1:03.138			19.525	85.3	76.3
12	10:54:47.447	1:04.208			20.202	84.7	71.1

(25) Chad LITTLE							
1	10:43:18.631				20.235	81.0	76.1
2	10:44:21.491	1:02.860			19.119	87.3	77.0

3	10:45:24.585	1:03.094			19.266	88.2	77.1
4	10:46:27.105	1:02.520			19.192	87.5	77.0
5	10:47:29.746	1:02.641			19.293	87.3	76.8
6	10:48:33.786	1:04.040			19.467	87.3	76.8
7	10:49:37.105	1:03.319			19.454	86.9	76.0
8	10:50:39.972	1:02.867			19.397	86.4	75.7
9	10:51:43.142	1:03.170			19.304	84.6	76.4
10	10:52:46.125	1:02.983			19.251	85.5	76.2
11	10:53:49.080	1:02.955			19.269	85.4	76.3
12	10:54:52.124	1:03.044			19.327	85.5	76.3

(23) Ian MUNRO							
1	10:43:17.568				23.690	85.6	75.7
2	10:44:20.733	1:03.165	20.445	23.342	19.378	86.3	75.3
3	10:45:23.522	1:02.789	20.248	23.298	19.243	85.5	75.7
4	10:46:26.281	1:02.759	20.162	23.318	19.279	85.5	75.6
5	10:47:29.341	1:03.060	20.284	23.204	19.572	85.4	75.9
6	10:48:33.430	1:04.089	21.328	23.335	19.426	86.4	75.9
7	10:49:36.629	1:03.199	20.390	23.387	19.422	85.4	75.8
8	10:50:40.381	1:03.752	20.318	23.402	20.032	85.4	75.6
9	10:51:44.054	1:03.673	21.012	23.305	19.356	86.3	76.7
10	10:52:47.081	1:03.027	20.350	23.400	19.277	86.3	76.9
11	10:53:49.849	1:02.768	20.044	23.256	19.468	85.9	75.8
12	10:54:52.711	1:02.862	20.111	23.375	19.376	85.6	76.1

(65) Jack IRVINE							
1	10:43:17.932				19.573	85.7	76.6
2	10:44:21.033	1:03.101			19.449	87.7	76.2
3	10:45:24.915	1:03.882			19.458	88.2	77.4
4	10:46:27.565	1:02.650			19.387	87.5	77.0
5	10:47:30.018	1:02.453			19.256	87.4	77.1
6	10:48:34.122	1:04.104			19.645	87.0	77.1
7	10:49:37.503	1:03.381			19.649	86.8	76.3
8	10:50:40.368	1:02.865	20.217	23.204	19.444	87.0	74.9
9	10:51:43.769	1:03.401			19.362	86.7	76.6
10	10:52:47.281	1:03.512		23.226	19.323	87.4	77.4
11	10:53:50.117	1:02.836			19.460	87.2	75.7
12	10:54:53.320	1:03.203			19.408	85.7	76.3

(94) Ryan SMITH							
1	10:43:18.412				23.410	19.794	86.5
2	10:44:21.276	1:02.864	20.443	23.075	19.346	87.6	76.4
3	10:45:24.172	1:02.896	20.448	23.222	19.226	86.8	76.6
4	10:46:26.889	1:02.717			19.285	87.0	76.9
5	10:47:29.527	1:02.638			19.370	86.7	77.1
6	10:48:33.118	1:03.591	20.927	23.243	19.421	85.9	75.4
7	10:49:38.556	1:05.438	20.934	23.364	21.140	86.6	71.8
8	10:50:41.947	1:03.391	20.707	23.276	19.408	86.1	76.8
9	10:51:44.657	1:02.710			19.384	86.3	77.0
10	10:52:47.688	1:03.031		23.425	19.323	86.1	77.1
11	10:53:50.487	1:02.799	20.223	23.114	19.462	86.9	76.5
12	10:54:53.725	1:03.238			19.618	86.8	76.3

(22) Finn MACHE							
1	10:43:19.433				24.120	19.798	85.5
2	10:44:22.686	1:03.253			19.302	85.8	75.9
3	10:45:25.682	1:02.996			19.479	85.7	75.4
4	10:46:28.862	1:03.180			19.611	85.2	75.2
5	10:47:32.268	1:03.406	20.270	23.697	19.439	84.7	75.3
6	10:48:35.561</						

SMRC May race meeting

Scottish Mini Cooper / Mini Cooper S Cup

Knockhill 1.267 miles

Race 1 - 1st Race

08/05/2022 10:40

Race (12 Laps) started at 10:42:07

Lap	Time of Day	Lap Tm	S1	S2	S3	S2Spd	SFSpd
7	10:49:40.450	1:03.386		23.317	19.624	84.2	74.1
8	10:50:44.030	1:03.580	20.579	23.311	19.690	84.6	75.0
9	10:51:47.877	1:03.847	20.467	23.564	19.816	83.5	74.9
10	10:52:55.399	1:07.522			19.656	84.0	74.4
11	10:54:00.859	1:05.460		24.940	20.022	80.8	74.6

Lap	Time of Day	Lap Tm	S1	S2	S3	S2Spd	SFSpd
3	10:45:25.220	1:03.214			19.372	88.0	77.4
4	10:46:27.813	1:02.593			19.140	88.2	77.6
5	10:47:30.391	1:02.578			19.007	87.8	78.5
6	10:48:34.297	1:03.906	20.930	23.487	19.489	88.6	78.0
7	10:49:39.213	1:04.916			21.132	88.0	70.1
8	10:50:42.651	1:03.438			19.349	88.1	79.1
9	10:52:28.058	1:45.407			26.884	48.6	33.2
10	10:54:05.021	1:36.963			19.522	86.1	74.8

(17) Chris COCKBURN

1	10:43:20.814			24.076	19.779	85.2	74.7
2	10:44:26.205	1:05.391	21.987	23.801	19.603	84.5	75.6
3	10:45:30.673	1:04.468	20.549	23.958	19.961	84.0	74.5
4	10:46:34.527	1:03.854	20.643	23.611	19.600	84.2	74.5
5	10:47:38.590	1:04.063	20.603	23.778	19.682	83.8	74.6
6	10:48:42.408	1:03.818			19.611	84.2	75.1
7	10:49:46.940	1:04.532		23.911	20.265	84.1	73.8
8	10:50:51.224	1:04.284	20.625	23.733	19.926	84.1	75.4
9	10:51:55.392	1:04.168			19.745	84.3	75.7
10	10:53:02.259	1:06.867		26.042	19.817	84.0	74.6
11	10:54:06.288	1:04.029	20.578	23.736	19.715	84.4	75.1

(95) Craig BLAKE

1	10:43:09.756				21.923	18.072	97.7	85.4
2	10:44:09.384	59.628	19.156	22.377	18.095	92.9	86.1	
3	10:45:38.737	1:29.353	20.295	35.400	33.658	40.3	27.4	

(111) Neil HOSE

1	10:43:19.275				24.686	20.924	79.1	73.3
2	10:44:55.169	1:35.894			33.319	50.9	26.7	

(50) Andrew BELL

1	10:43:21.650			24.810	19.800	85.4	74.8
2	10:44:26.638	1:04.988	21.552	23.797	19.639	85.2	74.9
3	10:45:31.173	1:04.535	20.915	23.987	19.633	84.7	74.9
4	10:46:35.451	1:04.278	20.858	23.816	19.604	84.6	74.7
5	10:47:39.519	1:04.068	20.709	23.774	19.585	84.6	75.1
6	10:48:43.515	1:03.996	20.698	23.702	19.596	84.8	75.0
7	10:49:48.228	1:04.713	20.700	23.871	20.142	83.9	73.4
8	10:50:52.677	1:04.449	21.002	23.745	19.702	84.5	74.8
9	10:51:57.304	1:04.627	20.950	23.956	19.721	84.3	74.3
10	10:53:02.641	1:05.337	20.984	24.223	20.130	84.4	74.1
11	10:54:08.492	1:05.851	21.405	24.521	19.925	83.3	74.5

(333) Ewan ROBERTSON

1	10:43:21.907			24.219	21.458	87.7	65.9
2	10:44:29.926	1:08.019	22.861	25.558	19.600	81.7	76.6
3	10:45:36.406	1:06.480	21.976	24.716	19.788	84.6	76.1
4	10:46:40.977	1:04.571	20.928	23.892	19.751	85.1	75.5
5	10:47:45.992	1:05.015	21.435	23.985	19.595	84.9	75.6
6	10:48:50.108	1:04.116	20.838	23.649	19.629	85.1	76.0
7	10:49:54.484	1:04.376	20.749	24.059	19.568	84.7	76.0
8	10:50:59.573	1:05.089	20.795	24.093	20.201	85.1	75.9
9	10:52:04.039	1:04.466	20.789	24.119	19.558	84.7	75.5
10	10:53:08.412	1:04.373	20.730	24.138	19.505	85.5	76.0
11	10:54:13.633	1:05.221	21.077	24.428	19.716	84.9	74.8

(28) David TAYLOR

1	10:43:20.796			24.086	20.154	87.5	71.8
2	10:44:25.472	1:04.676	21.655	23.649	19.372	85.2	75.6
3	10:45:29.276	1:03.804	20.650	23.554	19.600	84.7	75.2
4	10:46:33.102	1:03.826	20.504	23.693	19.629	84.5	75.7
5	10:47:37.036	1:03.934	20.601	23.768	19.565	84.3	74.9
6	10:48:41.699	1:04.663	20.681	24.028	19.954	83.6	73.0
7	10:49:46.886	1:05.187	20.751	24.184	20.252	82.1	74.5
8	10:50:51.401	1:04.515	21.174	23.577	19.764	84.6	75.1
9	10:51:55.541	1:04.140	20.785	23.658	19.697	84.9	75.8
10	10:53:02.758	1:07.217	21.052	25.830	20.335	81.0	74.2
11	10:54:08.723	1:05.965	21.591	24.418	19.956	83.2	76.0

(76) Jamie BROWN

1	10:43:22.060				19.630	85.3	74.6
2	10:44:29.595	1:07.535			20.159	83.0	74.1
3	10:45:36.975	1:07.380			19.793	83.8	74.7
4	10:46:41.858	1:04.883			20.010	84.6	74.2
5	10:47:46.930	1:05.072			19.627	84.3	75.7
6	10:48:51.332	1:04.402			19.505	85.2	75.7
7	10:49:55.415	1:04.083			19.463	85.3	75.6
8	10:51:01.023	1:05.608			20.272	83.5	74.6
9	10:52:05.490	1:04.467			19.567	85.2	75.2
10	10:53:09.783	1:04.293			19.607	84.6	75.5
11	10:54:14.746	1:04.963			20.304	84.4	73.1

(30) Gordon LONG

1	10:43:19.273				19.996	86.8	77.4
2	10:44:22.006	1:02.733			19.041	87.7	77.8

Clerk of the Course

Sig : Steve Burns Time :


Chief Timekeeper : Ian Sharp (SMART Timing)

Results available at www.smart-timing.co.uk and www.speedhive.com

Printed: 08/05/2022 13:00:02

Orbits



SMRC May race meeting
Lapchart
Scottish Mini Cooper / Mini Cooper S Cup
Knockhill 1.267 miles
Race 1 - 1st Race
08/05/2022 10:40
Race (12 Laps) started at 10:42:07


Competitors	Laps											
	1	2	3	4	5	6	7	8	9	10	11	12
Oliver MORTIMER (70)	1	70	70	70	70	70	70	70	70	70	70	70
Craig BLAKE (95)	2	95	97	97	97	97	97	97	97	97	97	97
Jamie BLAKE (97)	3	97	95	5	5	5	5	5	5	5	5	5
Andrew LAMONT (5)	4	5	5	19	19	19	19	19	19	19	19	19
Christopher WATT (19)	5	19	19	1	1	1	1	1	1	1	1	1
Michael WEDDELL (1)	6	1	1	23	23	23	94	23	25	25	25	25
Ian MUNRO (23)	7	23	23	94	94	94	23	25	65	65	23	23
Jack IRVINE (65)	8	65	65	25	25	25	25	65	23	23	65	65
Ryan SMITH (94)	9	94	94	65	65	65	65	94	94	94	94	94
Chad LITTLE (25)	10	25	25	30	30	30	30	22	22	18	22	22
Gordon LONG (30)	11	30	30	22	22	22	22	30	30	22	18	18
Neil HOSE (111)	12	111	22	18	18	18	18	18	18	17	17	17
Finn MACHE (22)	13	22	18	28	28	28	28	28	17	28	50	50
Daniel PATTERSON (18)	14	18	28	17	17	17	17	17	28	50	28	28
David TAYLOR (28)	15	28	17	50	50	50	50	50	50	333	333	333
Chris COCKBURN (17)	16	17	50	333	333	333	333	333	333	76	76	76
Andrew BELL (50)	17	50	76	76	76	76	76	76	76	30	30	
Ewan ROBERTSON (333)	18	333	333	95								
Jamie BROWN (76)	19	76	111									

Clerk of the Course
Sig : Steve Burns Time :
Chief Timekeeper : Ian Sharp (SMART Timing)
Results available at www.smart-timing.co.uk and www.speedhive.com
Printed: 08/05/2022 11:02:09
Orbits


SMRC May race meeting

Scottish Mini Cooper / Mini Cooper S Cup

Knockhill 1.267 miles

Race 7 - 2nd Race - AMENDED GRID

08/05/2022 13:55

Race (12 Laps)

POLE POSITION

2
97 Jamie BLAKE

4
19 Christopher WATT

6

8

10

12

25 Chad LITTLE

14

65 Jack IRVINE

16

22 Finn MACHE

18

17 Chris COCKBURN

20

333 Ewan ROBERTSON

1
70 Oliver MORTIMER

3
5 Andrew LAMONT

5
95 Craig BLAKE

7

9

11
1 Michael WEDDELL

13
23 Ian MUNRO

15
94 Ryan SMITH

17
18 Daniel PATTERSON

19
50 Andrew BELL

1

2

3

4

5

6

7

8

9

10

Clerk of the Course

Sig : Steve Burns Time :

Chief Timekeeper : Ian Sharp (SMART Timing)

 Results available at www.smart-timing.co.uk and www.speedhive.com

Printed: 08/05/2022 13:03:05

Orbits





Bulletin No. _____

SMRC May race meeting


Scottish Mini Cooper / Mini Cooper S Cup

Knockhill 1.267 miles

Race 7 - 2nd Race - AMENDED GRID

08/05/2022 13:55

Race (12 Laps)



22
76 Jamie BROWN

21
28 David TAYLOR

11

24
111 Neil HOSE

23
30 Gordon LONG

12

Clerk of the Course

Sig : Steve Burns Time :

Chief Timekeeper : Ian Sharp (SMART Timing)

Results available at www.smart-timing.co.uk and www.speedhive.com

Printed: 08/05/2022 13:03:05

Orbits



SMRC May race meeting
Sorted on Laps
Modified Ford Series
Knockhill 1.267 miles
Race 2 - 1st Race
08/05/2022 11:05
Race (15:00 Time) started at 11:12:54

Pos	No.	Name	Make/Model	CC	Class	Laps	Total Tm	Diff	Best Tm	In Lap	2nd Best
1	95	Dave COCKELL	Ford Escort Cosworth	2200T	A	17	15:45.789		54.040	4	54.166
2	59	Jack GADD	Ford Escort MK1 RSR	2600	SB	17	15:46.340	0.551	53.813	11	54.075
3	56	Piers GRANGE	Ford Escort Mk2	2600	B+	17	15:49.174	3.385	54.540	2	54.800
4	3	Ashley SHELSWELL	Ford Sierra XR4i	3700	A	17	16:08.518	22.729	55.503	11	55.605
5	101	Malcolm HARDING	Ford Escort Mk2 Zakspeed	2600	B+	17	16:09.546	23.757	55.429	3	55.540
6	87	David MATTHIAS	Ford Escort Cosworth	2000T	A	17	16:17.041	31.252	55.825	4	55.955
7	33	Paul NEVILL	Ford Escort Mk2	2300	B+	17	16:25.400	39.611	56.860	9	56.956
8	159	Gary WAIT	Ford Sapphire Cosworth	2000T	A	16	15:53.242	1 Lap	55.960	5	56.519
9	37	Paul DALY	Ford Focus	2000T	A	16	15:55.860	1 Lap	57.716	2	58.483
10	58	Dave GADD	Ford Escort Mk1	2700	B+	16	16:26.401	1 Lap	59.481	11	1:00.274
11	61	David GUTHRIE	Ford Fiesta	2000	B	16	16:28.033	1 Lap	1:00.292	6	1:00.481
12	9	Mark FREEMANTLE	Ford Escort Mk1		B	16	16:30.517	1 Lap	1:00.252	13	1:00.446
13	124	Alex BOAM	Ford Fiesta	1600	C	16	16:47.190	1 Lap	1:01.042	3	1:01.316
14	13	Dave BARRETT	Ford Fiesta Mk4	1600	C	15	15:55.343	2 Laps	1:02.173	10	1:02.544
15	21	Mark HADFIELD	Ford Puma	1600	C	15	16:11.454	2 Laps	1:03.268	3	1:03.323
16	125	Dan COWAN	Ford Fiesta ST150	2000	B	15	16:26.115	2 Laps	1:03.125	13	1:03.355
17	30	Richard SANDERS	Ford Fiesta ST150	2000	B	15	16:41.873	2 Laps	1:04.840	3	1:04.855
18	76	Kevan HADFIELD	Ford Puma	1700	C	15	16:45.144	2 Laps	1:04.893	3	1:05.094
Not classified											
DNF	57	Tony PAXMAN	Ford Escort Mk1	2000	B	13	13:20.207	DNF	1:00.365	6	1:00.549
DNF	19	Graham WAIT	Ford Sapphire Cosworth	2000T	A	7	6:42.492	DNF	55.526	2	56.652
DNS	63	Lloyd JAMESON	Ford Escort Cosworth	2000T	A			DNS		0	

Announcements

- New Track Record (54.040) for Modified Ford Series (A) by Dave COCKELL.
- New Track Record (1:00.252) for Modified Ford Series (B) by Mark FREEMANTLE.
- New Track Record (54.540) for Modified Ford Series (B+) by Piers GRANGE.
- New Track Record (1:01.042) for Modified Ford Series (C) by Alex BOAM.
- New Track Record (53.813) for Modified Ford Series (SB) by Jack GADD.

Margin of Victory	Avg. Speed	Best Lap Tm	Best Speed	Best Lap by
0.551	81.978	53.813	84.753	59 - Jack GADD

Clerk of the Course

Sig : Steve Burns Time :

Chief Timekeeper : Ian Sharp (SMART Timing)

 Results available at www.smart-timing.co.uk and www.speedhive.com

Printed: 09/05/2022 16:15:06

Orbits


SMRC May race meeting
Sorted on Laps
Modified Ford Series
Knockhill 1.267 miles
Race 2 - 1st Race
08/05/2022 11:05
Race (15:00 Time) started at 11:12:54

Pos	No.	Name	Make/Model	CC	Class	Laps	Total Tm	Diff	Best Tm	In Lap	2nd Best
-----	-----	------	------------	----	-------	------	----------	------	---------	--------	----------

Modified Ford Series (A)

1	95	Dave COCKELL	Ford Escort Cosworth	2200T	A	17	15:45.789		54.040	4	54.166
2	3	Ashley SHELSWELL	Ford Sierra XR4i	3700	A	17	16:08.518	22.729	55.503	11	55.605
3	87	David MATTHIAS	Ford Escort Cosworth	2000T	A	17	16:17.041	31.252	55.825	4	55.955
4	159	Gary WAIT	Ford Sapphire Cosworth	2000T	A	16	15:53.242	1 Lap	55.960	5	56.519
5	37	Paul DALY	Ford Focus	2000T	A	16	15:55.860	1 Lap	57.716	2	58.483

Not classified

DNF	19	Graham WAIT	Ford Sapphire Cosworth	2000T	A	7	6:42.492	DNF	55.526	2	56.652
DNS	63	Lloyd JAMESON	Ford Escort Cosworth	2000T	A			DNS		0	

Modified Ford Series (B)

1	61	David GUTHRIE	Ford Fiesta	2000	B	16	16:28.033		1:00.292	6	1:00.481
2	9	Mark FREEMANTLE	Ford Escort Mk1		B	16	16:30.517	2.484	1:00.252	13	1:00.446
3	125	Dan COWAN	Ford Fiesta ST150	2000	B	15	16:26.115	1 Lap	1:03.125	13	1:03.355
4	30	Richard SANDERS	Ford Fiesta ST150	2000	B	15	16:41.873	1 Lap	1:04.840	3	1:04.855

Not classified

DNF	57	Tony PAXMAN	Ford Escort Mk1	2000	B	13	13:20.207	DNF	1:00.365	6	1:00.549
-----	----	-------------	-----------------	------	---	----	-----------	-----	----------	---	----------

Modified Ford Series (B+)

1	56	Piers GRANGE	Ford Escort Mk2	2600	B+	17	15:49.174		54.540	2	54.800
2	101	Malcolm HARDING	Ford Escort Mk2 Zakspeed	2600	B+	17	16:09.546	20.372	55.429	3	55.540
3	33	Paul NEVILL	Ford Escort Mk2	2300	B+	17	16:25.400	36.226	56.860	9	56.956
4	58	Dave GADD	Ford Escort Mk1	2700	B+	16	16:26.401	1 Lap	59.481	11	1:00.274

Modified Ford Series (C)

1	124	Alex BOAM	Ford Fiesta	1600	C	16	16:47.190		1:01.042	3	1:01.316
2	13	Dave BARRETT	Ford Fiesta Mk4	1600	C	15	15:55.343	1 Lap	1:02.173	10	1:02.544
3	21	Mark HADFIELD	Ford Puma	1600	C	15	16:11.454	1 Lap	1:03.268	3	1:03.323
4	76	Kevan HADFIELD	Ford Puma	1700	C	15	16:45.144	1 Lap	1:04.893	3	1:05.094

Modified Ford Series (SB)

1	59	Jack GADD	Ford Escort MK1 RSR	2600	SB	17	15:46.340		53.813	11	54.075
---	----	-----------	---------------------	------	----	----	-----------	--	--------	----	--------

Margin of Victory
Avg. Speed
Best Lap Tm
Best Speed
Best Lap by

0.551

81.978

53.813

84.753

59 - Jack GADD

Clerk of the Course

Sig : Steve Burns Time :

Chief Timekeeper : Ian Sharp (SMART Timing)

 Results available at www.smart-timing.co.uk and www.speedhive.com

Printed: 08/05/2022 11:35:49

Orbits


SMRC May race meeting
Modified Ford Series
Knockhill 1.267 miles
Race 2 - 1st Race
08/05/2022 11:05
Race (15:00 Time) started at 11:12:54

Lap	Time of Day	Lap Tm	S1	S2	S3	S2Spd	SFSpd
(95) Dave COCKELL							
1	11:13:52.995	58.042	20.351	21.323	16.368	115.3	107.0
2	11:14:47.868	54.873	18.326	20.692	15.855	123.1	108.8
3	11:15:42.034	54.166	17.809	20.556	15.801	123.6	110.6
4	11:16:36.074	54.040	17.578	20.522	15.940	121.6	108.2
5	11:17:30.338	54.264	17.497	20.711	16.056	118.8	109.3
6	11:18:25.220	54.882	18.032	20.573	16.277	114.3	107.7
7	11:19:21.322	56.102	18.175	21.285	16.642	110.6	105.5
8	11:20:16.162	54.840	18.153	20.550	16.137	121.1	108.2
9	11:21:10.655	54.493	17.671	20.753	16.069	119.2	109.1
10	11:22:05.872	55.217	18.045	20.901	16.271	114.7	105.3
11	11:23:00.650	54.778	17.854	20.793	16.131	118.1	105.5
12	11:23:56.428	55.778	18.243	21.193	16.342	114.3	106.4
13	11:24:51.546	55.118	17.626	21.299	16.193	113.9	106.4
14	11:25:47.043	55.497	17.733	21.261	16.503	111.5	106.7
15	11:26:42.298	55.255	17.989	21.095	16.171	113.9	105.8
16	11:27:40.370	58.072	18.203	22.184	17.685	100.0	96.1
17	11:28:40.374	1:00.004	18.115	25.504	16.385	98.8	109.5

(59) Jack GADD							
1	11:13:53.803	58.709			16.131	115.5	108.2
2	11:14:48.941	55.138			15.899	116.7	107.5
3	11:15:43.016	54.075			15.880		108.2
4	11:16:37.614	54.598			15.889	112.8	107.0
5	11:17:32.217	54.603			16.076		107.0
6	11:18:28.433	56.216			15.998		107.2
7	11:19:23.085	54.652			15.761	116.3	107.5
8	11:20:17.533	54.448			15.732	116.1	108.2
9	11:21:11.987	54.454			16.057	115.9	107.9
10	11:22:08.517	56.530			15.978	115.7	104.9
11	11:23:02.330	53.313			15.729	117.1	107.5
12	11:23:59.020	56.690			16.051	115.5	106.0
13	11:24:53.897	54.877			15.735		107.9
14	11:25:49.885	55.988			16.031		107.9
15	11:26:44.589	54.704			16.119		106.7
16	11:27:42.406	57.817			16.247	112.2	107.5
17	11:28:40.925	58.519			16.450		107.7

(56) Piers GRANGE							
1	11:13:54.866	59.556	20.925	21.750	16.881	114.1	105.3
2	11:14:49.406	54.540			15.866	114.5	108.2
3	11:15:44.339	54.933			16.353	112.8	106.7
4	11:16:39.242	54.903	17.703	21.220	15.980	113.7	107.0
5	11:17:34.042	54.800	17.599	20.893	16.308	115.1	106.7
6	11:18:31.307	57.265	18.109	22.771	16.385	110.4	106.4
7	11:19:26.147	54.840			16.397	114.3	106.5
8	11:20:21.692	55.545		21.201	16.331	111.8	107.0
9	11:21:17.275	55.583	18.041	21.084	16.458	111.8	107.9
10	11:22:12.648	55.373	17.809	21.212	16.352	113.7	107.0
11	11:23:09.038	56.390	18.420	21.898	16.072	112.6	107.2
12	11:24:04.586	55.548	18.015	20.781	16.752	114.5	105.3
13	11:24:59.714	55.128	18.102	20.684	16.342	113.9	106.7
14	11:25:55.443	55.729	18.189	21.287	16.253	112.6	106.9
15	11:26:50.762	55.319	18.052	21.004	16.263	113.0	107.5
16	11:27:46.959	56.197	18.110	21.922	16.165	113.2	107.4
17	11:28:43.759	56.800	18.138	22.284	16.378	111.7	107.7

(3) Ashley SHELSWELL							
1	11:13:56.147	59.992			16.962	113.4	103.1
2	11:14:52.976	56.829	19.235	21.093	16.501	115.5	105.0
3	11:15:48.895	55.919	18.183	21.310	16.426	113.7	105.2
4	11:16:45.724	56.829	18.673	21.396	16.760	113.9	104.9
5	11:17:42.986	57.262	18.713	21.390	17.159	114.1	100.8
6	11:18:40.425	57.439	19.115	21.698	16.626	114.1	104.5
7	11:19:38.849	58.424	18.419	23.200	16.805	113.0	104.0
8	11:20:35.337	56.488	18.006	21.767	16.715	113.0	104.2
9	11:21:31.443	56.106	17.998	21.392	16.716	113.9	104.0
10	11:22:27.048	55.605			16.461	114.9	104.5
11	11:23:22.551	55.503			16.562	114.9	103.7
12	11:24:18.680	56.129	17.972	21.666	16.491	113.7	104.7
13	11:25:16.059	57.379	18.620	22.054	16.705	111.8	104.5
14	11:26:13.393	57.334	18.419	22.036	16.879	112.2	103.1
15	11:27:10.237	56.844	18.712	21.463	16.669	114.3	104.0

(101) Malcolm HARDING							
1	11:13:56.894	1:01.539	21.202	21.815	18.522	113.9	91.2
2	11:14:53.916	57.022	19.106	21.687	16.229	111.1	103.7
3	11:15:49.345	55.429	18.255	21.051	16.123	113.5	105.2
4	11:16:46.061	56.716	18.884	21.178	16.654	115.1	101.5
5	11:17:42.770	56.709	18.670	21.348	16.691	115.5	102.6
6	11:18:39.094	56.324	18.884	21.205	16.235	114.5	104.7
7	11:19:37.895	58.801	19.353	23.139	16.309	113.0	103.7
8	11:20:33.773	55.878	18.471	21.298	16.109	112.4	104.4
9	11:21:29.313	55.540	18.038	21.294	16.208	112.2	103.9
10	11:22:25.675	56.362	18.245	21.760	16.357	113.9	103.2
11	11:23:21.752	56.077	17.914	21.530	16.633	114.3	102.0
12	11:24:18.068	56.316	18.333	21.719	16.264	113.9	104.4
13	11:25:16.464	58.396	19.535	21.994	16.867	110.4	101.8
14	11:26:14.900	58.436	18.714	22.899	16.823	102.0	100.3
15	11:27:11.961	57.061	18.306	22.390	16.365	113.2	103.6
16	11:28:08.344	56.383	18.329	21.782	16.272	113.9	104.7
17	11:29:04.131	55.787	17.822	21.044	16.921	115.3	95.9

(87) David MATTHIAS							
1	11:13:56.684	1:00.676					107.7
2	11:14:53.993	57.309					108.9
3	11:15:50.687	56.694					107.7
4	11:16:46.512	55.825					108.1
5	11:17:43.363	56.851					107.5
6	11:18:41.439	58.076					107.7
7	11:19:39.246	57.807					107.2
8	11:20:35.871	56.625					107.2
9	11:21:31.875	56.004					107.4
10	11:22:27.830	55.955					108.2
11	11:23:24.210	56.380					105.3
12	11:24:20.313	56.103					106.4
13	11:25:17.154	56.841					108.1
14	11:26:15.636	58.482					106.5
15	11:27:13.979	58.343					100.6
16	11:28:13.426	59.447			17.055		105.5
17	11:29:11.626	58.200					86.1

(33) Paul NEVILL							
1	11:13:58.376	1:02.068			17.089		98.1
2	11:14:56.308	57.932			17.134		99.1
3	11:15:53.264	56.956			16.968		98.3
4	11:16:50.317	57.053			17.129		98.1
5	11:17:48.019	57.702			17.144		98.4
6	11:18:45.322	57.303			17.140		99.1
7	11:19:42.794	57.472			17.011		100.0
8	11:20:40.011	57.217			17.138		98.8
9	11:21:36.871	56.860			16.859		101.1
10	11:22:34.265	57.394			16.993		100.2
11	11:23:31.467	57.202			17.093		100.3
12	11:24:28.984	57.517			16.981		98.7
13	11:25:26.873	57.889			17.333		98.1
14	11:26:24.109	57.236			17.033		100.2
15	11:27:21.502	57.393			17.240		98.1
16	11:28:20.230	58.728			17.075		98.7
17	11:29:19.985	59.755			17.118		99.6

(159) Gary WAIT							
1	11:13:58.318	1:01.967			18.284		91.9
2	11:14:54.837	56.519			16.829		103.2
3	11:15:51.725	56.888			17.024		88.1
4	11:16:48.257	56.532			17.213		99.0
5	11:17:44.217	55.960			17.170		89.5
6	11:18:41.541	57.324			17.322		83.0
7	11:19:40.406	58.865			17.352		98.0
8	11:20:37.639	57.233			17.671		86.9
9	11:21:34.773	57.134			17.211		94.7
10	11:22:34.936	1:00.163			17.407		83.4
11	11:23:35.818	1:00.882			19.299		84.9
12	11:24:36.499	1:00.681			18.184		95.1
13	11:25:37.895	1:01.396			19.651		87.6

SMRC May race meeting

Modified Ford Series

Knockhill 1.267 miles

Race 2 - 1st Race

08/05/2022 11:05

Race (15:00 Time) started at 11:12:54

Lap	Time of Day	Lap Tm	S1	S2	S3	S2Spd	SFSpd
14	11:26:37.439	59.544			18.733		95.3
15	11:27:37.650	1:00.211			18.276		94.0
16	11:28:47.827	1:10.177			23.385		58.9

Lap	Time of Day	Lap Tm	S1	S2	S3	S2Spd	SFSpd
16	11:29:25.102	1:01.800	20.176	23.892	17.732	102.0	81.2

(37) Paul DALY

1	11:13:59.260	1:02.603	22.441	22.777	17.385	108.6	102.5
2	11:14:56.976	57.716	18.682	21.793	17.241	109.5	100.6
3	11:15:55.495	58.519	18.967	22.011	17.541	103.7	98.4
4	11:17:03.357	1:07.862	25.344	25.010	17.508	106.5	97.1
5	11:18:01.969	58.612	18.951	22.282	17.379	109.1	95.7
6	11:19:01.192	59.223	19.521	22.346	17.356	108.8	97.5
7	11:19:59.869	58.677	19.072	22.245	17.360	107.2	96.6
8	11:20:58.352	58.483	18.717	22.107	17.659	108.9	87.0
9	11:21:57.391	59.039	19.560	22.190	17.289	107.9	95.6
10	11:22:55.897	58.506	18.830	22.124	17.552	105.3	97.1
11	11:23:54.521	58.624	18.803	22.326	17.495	105.8	96.0
12	11:24:53.221	58.700	19.079	22.216	17.405	108.6	97.8
13	11:25:52.827	59.606	19.632	22.490	17.484	107.7	96.4
14	11:26:51.949	59.122	18.915	22.029	18.178	106.0	96.1
15	11:27:50.788	58.839	18.774	22.419	17.646	106.7	97.3
16	11:28:50.445	59.657	18.790	22.947	17.920	106.0	97.8

(124) Alex BOAM

1	11:14:04.812	1:06.789	23.336	24.359	19.094	95.3	84.9
2	11:15:07.005	1:02.193	20.233	23.298	18.662	95.7	84.8
3	11:16:08.047	1:01.042	19.723	22.719	18.600	96.8	84.5
4	11:17:09.459	1:01.412	20.001	22.885	18.526	96.4	84.8
5	11:18:11.478	1:02.019	19.860	23.252	18.907	94.9	84.3
6	11:19:13.992	1:02.514	20.177	23.391	18.946	94.9	84.5
7	11:20:17.438	1:03.446	20.372	23.759	19.315	94.5	84.3
8	11:21:19.465	1:02.027	20.079	23.172	18.776	94.5	85.3
9	11:22:21.770	1:02.305	19.779	23.705	18.821	94.5	84.5
10	11:23:24.308	1:02.538	20.186	23.225	19.127	94.7	85.4
11	11:24:26.249	1:01.941	19.682	23.587	18.672	94.1	84.7
12	11:25:28.694	1:02.445	20.329	23.365	18.751	93.9	85.1
13	11:26:30.010	1:01.316	19.645	23.089	18.582	94.3	85.2
14	11:27:33.428	1:03.418	20.173	24.562	18.683	92.2	84.4
15	11:28:37.457	1:04.029	20.114	25.123	18.792	93.7	85.1
16	11:29:41.775	1:04.318	20.359	24.704	19.255	93.3	84.9

(58) Dave GADD

1	11:14:01.020	1:04.047			17.112		102.5
2	11:15:01.294	1:00.274			17.196		103.2
3	11:16:02.346	1:01.052			17.132		103.9
4	11:17:04.369	1:02.023			17.494		103.7
5	11:18:05.351	1:00.982			17.146		103.6
6	11:19:05.686	1:00.335			17.070		103.4
7	11:20:06.094	1:00.408			17.432		103.1
8	11:21:06.567	1:00.473			17.457		102.9
9	11:22:10.207	1:03.640			17.451		102.6
10	11:23:10.482	1:00.275			17.201		103.9
11	11:24:09.963	59.481			16.858		103.4
12	11:25:11.051	1:01.088			18.045		96.3
13	11:26:12.000	1:00.949			17.370		103.6
14	11:27:14.410	1:02.410			17.357		102.0
15	11:28:17.580	1:03.170			18.191		102.3
16	11:29:20.986	1:03.406			18.486		103.1

(13) Dave BARRETT

1	11:14:05.359	1:06.863			18.719	97.3	87.4
2	11:15:08.350	1:02.991			18.506	97.0	86.6
3	11:16:11.391	1:03.041			18.548	96.6	87.3
4	11:17:14.178	1:02.787			18.543	96.8	87.4
5	11:18:16.722	1:02.544			18.377	97.4	86.8
6	11:19:20.092	1:03.370			18.767	91.9	86.3
7	11:20:23.675	1:03.583			18.551	97.5	87.0
8	11:21:26.393	1:02.718			18.278	96.7	86.9
9	11:22:29.538	1:03.145			18.661	97.1	87.7
10	11:23:31.711	1:02.473			18.183	98.1	86.5
11	11:24:34.890	1:03.179			18.435	95.1	86.0
12	11:25:38.362	1:03.472			18.634		87.2
13	11:26:40.990	1:02.628			18.204	96.6	86.7
14	11:27:44.631	1:03.641			18.380	93.3	87.4
15	11:28:49.928	1:05.297			18.764	93.6	86.3

(61) David GUTHRIE

1	11:14:03.930	1:06.383	23.188	24.613	18.582	101.2	87.8
2	11:15:05.469	1:01.539	19.935	23.253	18.351	102.1	89.7
3	11:16:06.909	1:01.440	19.710	23.324	18.406	100.0	88.6
4	11:17:07.615	1:00.706	19.724	23.064	17.918	101.1	90.3
5	11:18:09.398	1:01.783	19.586	23.287	18.910	101.7	89.4
6	11:19:09.690	1:00.292	19.274	23.151	17.867	101.5	90.6
7	11:20:10.681	1:00.991	19.812	23.246	17.933	102.3	90.0
8	11:21:11.162	1:00.481	19.569	22.952	17.960	102.5	89.5
9	11:22:11.987	1:00.825	20.118	22.867	17.840	103.1	90.0
10	11:23:12.711	1:00.724	19.684	23.149	17.891	102.6	91.3
11	11:24:13.505	1:00.794	19.665	22.756	18.373	101.8	88.0
12	11:25:14.671	1:01.166	19.719	23.282	18.165	102.5	90.6
13	11:26:17.513	1:02.842	20.308	24.533	18.001	101.5	89.8
14	11:27:18.820	1:01.307	19.259	23.815	18.233	96.1	89.0
15	11:28:20.825	1:02.005	19.333	24.795	17.877	100.0	89.7
16	11:29:22.618	1:01.793	19.416	24.266	18.111	100.8	87.4

(21) Mark HADFIELD

1	11:14:06.901	1:07.912			19.153	91.8	80.7
2	11:15:10.234	1:03.333			19.035	91.9	79.8
3	11:16:13.502	1:03.268			19.101	92.1	79.8
4	11:17:16.891	1:03.389			19.100	91.3	79.3
5	11:18:20.214	1:03.323			19.108	90.9	79.0
6	11:19:23.902	1:03.688			19.267	90.3	79.3
7	11:20:28.492	1:04.590			19.221	91.1	79.0
8	11:21:32.457	1:03.965			19.315	90.9	78.1
9	11:22:36.826	1:04.369			19.415	90.6	78.7
10	11:23:40.841	1:04.015			19.224	90.7	77.9
11	11:24:45.306	1:04.465			19.235	89.6	77.9
12	11:25:49.979	1:04.673			19.216	89.4	78.8
13	11:26:54.027	1:04.048			19.248	89.8	78.1
14	11:27:59.176	1:05.149			19.457	87.4	78.3
15	11:29:06.039	1:06.863			20.565	88.8	77.9

(9) Mark FREEMANTLE

1	11:14:02.204	1:04.557	22.461	24.207	17.889	105.8	94.1
2	11:15:03.622	1:01.418	20.193	23.446	17.779	104.7	95.2
3	11:16:04.375	1:00.753	19.772	23.114	17.867	102.8	92.2
4	11:17:06.294	1:01.919	20.281	23.452	18.186	102.1	92.6
5	11:18:07.732	1:01.438	19.897	23.389	18.152	102.3	92.2
6	11:19:08.848	1:01.116	19.929	23.416	17.771	102.3	92.1
7	11:20:10.856	1:02.008	20.442	23.148	18.418	102.0	92.2
8	11:21:13.289	1:02.433	20.278	23.100	19.055	102.9	92.2
9	11:22:14.436	1:01.147	20.022	23.210	17.915	101.7	92.8
10	11:23:15.053	1:00.617	19.843	23.061	17.713	102.1	92.8
11	11:24:15.499	1:00.446	19.960	22.844	17.642	101.8	93.2
12	11:25:18.375	1:02.876	20.038	24.221	18.617	88.0	92.6
13	11:26:18.627	1:00.252	19.874	22.733	17.645	102.6	92.9
14	11:27:20.128	1:01.501	20.501	23.068	17.932	101.1	91.8
15	11:28:23.302	1:03.174	20.630	24.494	18.050	101.5	93.5

(125) Dan COWAN

1	11:14:18.390	1:19.368	23.737	35.636	19.995	89.1	78.4
2	11:15:23.298	1:04.908	21.275	24.037	19.596	90.9	82.2
3	11:16:26.976	1:03.678	20.569	23.537	19.572	91.7	82.2

SMRC May race meeting

Modified Ford Series

Knockhill 1.267 miles

Race 2 - 1st Race

08/05/2022 11:05

Race (15:00 Time) started at 11:12:54

Lap	Time of Day	Lap Tm	S1	S2	S3	S2Spd	SFSpd	Lap	Time of Day	Lap Tm	S1	S2	S3	S2Spd	SFSpd
3	11:16:23.018	1:04.840	20.914	24.297	19.629	89.2	79.4								
4	11:17:28.469	1:05.451	21.067	24.943	19.441	88.2	80.5								
5	11:18:35.070	1:06.601	22.062	25.163	19.376	88.3	80.3								
6	11:19:42.857	1:07.787	22.045	25.688	20.054	86.8	80.4								
7	11:20:47.870	1:05.013			19.557	88.1	79.9								
8	11:21:53.116	1:05.246			19.365	88.3	80.6								
9	11:22:59.345	1:06.229	21.488	25.118	19.623	88.5	80.4								
10	11:24:06.373	1:07.028	22.200	25.060	19.768	87.8	80.1								
11	11:25:11.228	1:04.855	20.908	24.493	19.454	87.6	78.4								
12	11:26:17.842	1:06.614	21.602	25.496	19.516	86.5	79.4								
13	11:27:22.852	1:05.010	21.794	23.906	19.310	89.1	80.5								
14	11:28:28.646	1:05.794	21.038	25.423	19.333	87.0	79.8								
15	11:29:36.458	1:07.812	21.988	25.674	20.150	86.7	78.4								

(76) Kevan HADFIELD

1	11:14:11.565	1:12.222			19.558	85.8	78.2
2	11:15:17.542	1:05.977			19.335	88.9	78.7
3	11:16:22.435	1:04.893			19.531	88.3	78.4
4	11:17:28.086	1:05.651			19.589	87.8	77.8
5	11:18:34.787	1:06.701			19.876	88.6	78.6
6	11:19:42.391	1:07.604			19.892	87.2	79.5
7	11:20:47.485	1:05.094			19.445	86.8	78.9
8	11:21:52.697	1:05.212			19.592	89.0	80.4
9	11:22:58.973	1:06.276			19.483	88.9	80.3
10	11:24:05.796	1:06.823			19.703	89.1	79.2
11	11:25:11.132	1:05.336			19.543	88.1	78.6
12	11:26:18.167	1:07.035			19.838	85.3	80.6
13	11:27:23.733	1:05.566			19.380	89.4	79.6
14	11:28:31.690	1:07.957			21.184	86.6	71.4
15	11:29:39.729	1:08.039			20.870	85.6	62.5

(57) Tony PAXMAN

1	11:14:03.284	1:05.838	23.278	24.095	18.465	102.6	87.8
2	11:15:04.960	1:01.676	20.089	23.384	18.203	101.5	92.4
3	11:16:05.764	1:00.804	19.765	22.999	18.040	102.0	92.7
4	11:17:06.678	1:00.914	19.846	23.149	17.919	103.1	95.9
5	11:18:08.529	1:01.851	19.991	23.355	18.505	102.8	94.5
6	11:19:08.894	1:00.365	19.627	23.085	17.653	105.3	97.4
7	11:20:09.966	1:01.072	19.995	23.062	18.015	101.8	90.8
8	11:21:10.515	1:00.549	19.994	22.839	17.716	103.9	93.9
9	11:22:11.201	1:00.686	19.601	23.236	17.849	105.5	95.1
10	11:23:12.103	1:00.902	19.699	23.418	17.785	105.3	94.9
11	11:24:12.788	1:00.685	19.569	22.997	18.119	103.6	93.5
12	11:25:13.636	1:00.848	19.844	23.139	17.865	103.9	93.6
13	11:26:14.792	1:01.156	19.605	23.522	18.029	98.1	93.9

(19) Graham WAIT

1	11:13:55.858	59.922			17.485		104.7
2	11:14:51.384	55.526			15.873		97.7
3	11:15:48.274	56.890			16.859		100.6
4	11:16:45.137	56.863			16.509		100.6
5	11:17:42.184	57.047			16.728		100.9
6	11:18:38.836	56.652			16.517		102.0
7	11:19:37.077	58.241			16.565		102.0

Clerk of the Course

Sig : Steve Burns Time :

Chief Timekeeper : Ian Sharp (SMART Timing)

Results available at www.smart-timing.co.uk and www.speedhive.com

Printed: 08/05/2022 11:36:26

Orbits



SMRC May race meeting

Lapchart

Modified Ford Series

Knockhill 1.267 miles

Race 2 - 1st Race

08/05/2022 11:05

Race (15:00 Time) started at 11:12:54

Competitors	Laps																	
	0	1	2	3	4	5	6	7	8	9	10	11	12	13	14	15	16	17
Dave COCKELL (95)	1	95	95	95	95	95	95	95	95	95	95	95	95	95	95	95	95	95
Jack GADD (59)	2	59	59	59	59	59	59	59	59	59	59	59	59	59	59	59	59	59
Piers GRANGE (56)	3	56	56	56	56	56	56	56	56	56	56	56	56	56	56	56	56	56
Malcolm HARDING (101)	4	101	19	19	19	19	19	19	19	101	101	101	101	3	3	3	3	3
Graham WAIT (19)	5	19	3	3	3	3	101	101	101	3	3	3	3	3	101	101	101	101
David MATTHIAS (87)	6	87	87	101	101	101	3	3	3	87	87	87	87	87	87	87	87	87
Ashley SHELSWELL (3)	7	3	101	87	87	87	87	87	87	159	159	33	33	33	33	33	33	33
Paul NEVILL (33)	8	33	159	159	159	159	159	159	33	33	159	159	159	159	159	159	159	159
Gary WAIT (159)	9	159	33	33	33	33	33	33	37	37	37	37	37	37	37	37	37	37
Paul DALY (37)	10	37	37	37	37	37	37	37	58	58	58	58	58	58	58	58	58	58
Dave GADD (58)	11	58	58	58	58	58	58	58	57	57	57	57	57	57	61	61	61	61
Tony PAXMAN (57)	12	57	9	9	9	9	9	9	57	61	61	61	61	61	9	9	9	9
David GUTHRIE (61)	13	61	57	57	57	57	57	61	9	9	9	9	9	9	124	124	124	124
Mark FREEMANTLE (9)	14	9	61	61	61	61	61	9	124	124	124	124	124	124	13	13	13	13
Alex BOAM (124)	15	124	124	124	124	124	124	124	13	13	13	13	13	13	21	21	21	21
Dave BARRETT (13)	16	13	13	13	13	13	13	13	21	21	21	21	21	21	125	125	125	125
Mark HADFIELD (21)	17	21	21	21	21	21	21	21	125	125	125	125	125	125	30	30	30	30
Dan COWAN (125)	18	125	76	76	76	76	76	76	76	76	76	76	76	30	30	76	76	76
Kevan HADFIELD (76)	19	76	30	30	30	30	30	30	30	30	30	30	30	76	76			
Richard SANDERS (30)	20	30	125	125	125	125	125	125	125									
-	21																	

Clerk of the Course

Sig : Steve Burns Time :

Chief Timekeeper : Ian Sharp (SMART Timing)

Results available at www.smart-timing.co.uk and www.speedhive.com

Printed: 08/05/2022 11:37:00

Orbits



SMRC May race meeting

Modified Ford Series Knockhill 1.267 miles
 Race 8 - 2nd Race 08/05/2022 14:30
 Race (15:00 Time)



POLE POSITION

2	1	1
59 Jack GADD	95 Dave COCKELL	
4	3	2
3 Ashley SHELSWELL	56 Piers GRANGE	
6	5	3
87 David MATTHIAS	101 Malcolm HARDING	
8	7	4
159 Gary WAIT	33 Paul NEVILL	
10	9	5
58 Dave GADD	37 Paul DALY	
12	11	6
9 Mark FREEMANTLE	61 David GUTHRIE	
14	13	7
13 Dave BARRETT	124 Alex BOAM	
16	15	8
125 Dan COWAN	21 Mark HADFIELD	
18	17	9
76 Kevan HADFIELD	30 Richard SANDERS	
20	19	10
19 Graham WAIT	57 Tony PAXMAN	

Clerk of the Course Orbits

Sig : Steve Burns Time :
 Chief Timekeeper : Ian Sharp (SMART Timing)
 Results available at www.smart-timing.co.uk and www.speedhive.com



SMRC May race meeting

Modified Ford Series	Knockhill 1.267 miles
Race 8 - 2nd Race	08/05/2022 14:30
Race (15:00 Time)	



21
63 Lloyd JAMESON

11

SMRC May race meeting
Sorted on Laps

Scottish C1 Cup

Knockhill 1.267 miles

Race 3 - 1st Race

08/05/2022 11:35

Race (10 Laps) started at 11:43:07

Pos	No.	Name	Make/Model	CC	Class	Laps	Total Tm	Diff	Best Tm	In Lap	2nd Best
1	23	Thomas COMBER	Citroen C1	1000	C1	10	11:49.935		1:10.280	4	1:10.387
2	13	Finlay BRUNTON	Citroen C1	1000	C1	10	11:50.289	0.354	1:10.308	5	1:10.325
3	68	Sam CORSON	Citroen C1	1000	C1	10	11:56.314	6.379	1:10.629	4	1:10.719
4	17	Kyle NISBET	Citroen C1	1000	C1	10	11:59.216	9.281	1:10.421	4	1:10.709
5	110	Calum CONWAY	Citroen C1	1000	C1	10	11:59.295	9.360	1:10.755	4	1:10.797
6	822	Paul WINFIELD	Citroen C1	1000	C1N	10	12:03.220	13.285	1:11.196	4	1:11.296
7	1	Ross DUNN	Citroen C1	1000	C1	10	12:05.575	15.640	1:10.313	7	1:10.605
8	529	James HITCHEN	Citroen C1	1000	C1N	10	12:05.752	15.817	1:10.651	5	1:10.814
9	117	Marc NISBET	Citroen C1	1000	C1N	10	12:06.515	16.580	1:10.512	5	1:10.965
10	70	Andrew DAVIDSON	Citroen C1	1000	C1	10	12:06.879	16.944	1:10.318	6	1:10.494
11	77	Lazo BANAE	Citroen C1	1000	C1N	10	12:07.552	17.617	1:10.414	7	1:10.489
12	75	Donald ROSS	Citroen C1	1000	C1	10	12:13.832	23.897	1:11.017	5	1:11.486
13	88	Henry GILLIESPIE	Citroen C1	1000	C1N	10	12:18.620	28.685	1:11.624	5	1:11.671
14	497	Max WATT	Citroen C1	1000	C1N	10	12:19.039	29.104	1:12.101	5	1:12.209
15	14	Rich FLETT	Citroen C1	1000	C1	10	12:19.514	29.579	1:11.528	6	1:11.939
16	24	Ayden WILSON	Citroen C1	1000	C1N	10	12:19.583	29.648	1:11.404	7	1:11.409
17	60	Gordon DUNDEE	Citroen C1	1000	C1	10	12:32.714	42.779	1:13.887	3	1:14.251
18	61	Ian COCHRANE	Citroen C1	1000	C1N	10	12:38.391	48.456	1:14.585	10	1:14.615
19	460	John PROCTOR	Citroen C1	1000	C1	10	12:49.311	59.376	1:15.473	7	1:15.756

Not classified

DNS 76 Ross SUTHERLAND Citroen C1 1000 C1N DNS 0

Margin of Victory	Avg. Speed	Best Lap Tm	Best Speed	Best Lap by
0.354	64.243	1:10.280	64.895	23 - Thomas COMBER

Clerk of the Course

Sig : Steve Burns Time :

Chief Timekeeper : Ian Sharp (SMART Timing)

 Results available at www.smart-timing.co.uk and www.speedhive.com

Printed: 08/05/2022 12:01:17

Orbits



SMRC May race meeting

Scottish C1 Cup

Knockhill 1.267 miles

Race 3 - 1st Race

08/05/2022 11:35

Race (10 Laps) started at 11:43:07

Lap	Time of Day	Lap Tm	S1	S2	S3	S2Spd	SFSpd
(23) Thomas COMBER							
1	11:44:22.287				22.166		64.0
2	11:45:32.979	1:10.692			21.907		64.0
3	11:46:43.392	1:10.413			21.942		64.3
4	11:47:53.672	1:10.280			21.885		64.0
5	11:49:04.059	1:10.387			21.880	75.1	64.2
6	11:50:14.728	1:10.669			22.053		63.7
7	11:51:25.234	1:10.506			21.908	75.6	64.3
8	11:52:36.003	1:10.769			21.964		64.6
9	11:53:46.922	1:10.919			21.933		64.4
10	11:54:57.670	1:10.748			22.218	74.6	64.5

Lap	Time of Day	Lap Tm	S1	S2	S3	S2Spd	SFSpd
(13) Finlay BRUNTON							
1	11:44:22.640			26.299	22.064	75.5	64.7
2	11:45:33.458	1:10.818	23.001	25.765	22.052	75.7	65.2
3	11:46:43.939	1:10.481	22.823	25.754	21.904	75.6	65.3
4	11:47:54.372	1:10.433	22.750	25.728	21.955	75.9	65.0
5	11:49:04.680	1:10.308	22.671	25.649	21.988	76.1	65.4
6	11:50:15.275	1:10.595	22.737	25.692	22.166	76.0	64.7
7	11:51:25.943	1:10.668	22.826	25.701	22.141	76.3	65.0
8	11:52:36.268	1:10.325	22.655	25.749	21.921	75.2	65.5
9	11:53:47.350	1:11.082	23.131	25.925	22.026	75.7	65.1
10	11:54:58.024	1:10.674	22.645	25.729	22.300	75.1	65.5

Lap	Time of Day	Lap Tm	S1	S2	S3	S2Spd	SFSpd
(68) Sam CORSON							
1	11:44:25.276			27.726	22.282	74.8	64.3
2	11:45:36.366	1:11.090	23.022	26.006	22.062	74.8	64.5
3	11:46:47.085	1:10.719	22.925	25.860	21.934	74.5	64.9
4	11:47:57.714	1:10.629	22.775	25.874	21.980	75.1	63.1
5	11:49:08.662	1:10.948	22.930	25.858	22.160	74.7	62.3
6	11:50:19.650	1:10.988	23.123	25.807	22.058	74.8	64.0
7	11:51:30.515	1:10.865	22.841	25.799	22.225	74.8	63.0
8	11:52:41.321	1:10.806	22.896	25.765	22.145	74.9	62.7
9	11:53:52.317	1:10.996	22.986	25.843	22.167	74.7	61.9
10	11:55:04.049	1:11.732	23.554	26.040	22.138	74.2	64.3

Lap	Time of Day	Lap Tm	S1	S2	S3	S2Spd	SFSpd
(17) Kyle NISBET							
1	11:44:25.816			28.036	22.605	74.0	63.0
2	11:45:37.743	1:11.927	23.715	26.089	22.123	74.4	64.4
3	11:46:48.452	1:10.709	22.572	26.109	22.028	72.9	64.9
4	11:47:58.873	1:10.421	22.552	25.934	21.935	75.1	64.3
5	11:49:10.920	1:12.047	22.477	27.028	22.542	69.5	63.5
6	11:50:22.054	1:11.134	22.792	26.050	22.292	74.2	64.0
7	11:51:32.867	1:10.813	22.732	25.987	22.094	74.7	64.3
8	11:52:43.736	1:10.869	22.724	25.990	22.155	75.1	64.0
9	11:53:54.655	1:10.919	22.684	26.056	22.179	74.2	63.7
10	11:55:06.951	1:12.296	22.727	26.171	23.398	74.1	62.8

Lap	Time of Day	Lap Tm	S1	S2	S3	S2Spd	SFSpd
(110) Calum CONWAY							
1	11:44:26.335			27.615	22.268	74.0	65.0
2	11:45:38.300	1:11.965	23.630	26.119	22.216	74.7	64.8
3	11:46:50.001	1:11.701	23.532	25.957	22.212	74.5	65.2
4	11:48:00.756	1:10.755	22.551	25.890	22.314	75.0	63.7
5	11:49:11.641	1:10.885	22.762	25.952	22.171	75.0	64.2
6	11:50:22.438	1:10.797	22.765	25.701	22.331	75.2	63.5
7	11:51:33.491	1:11.053	22.978	25.816	22.259	75.4	63.7
8	11:52:44.345	1:10.854	22.870	25.776	22.208	75.1	64.2
9	11:53:55.169	1:10.824	22.729	25.721	22.374	75.2	63.5
10	11:55:07.030	1:11.861	22.690	25.944	23.227	75.1	62.6

Lap	Time of Day	Lap Tm	S1	S2	S3	S2Spd	SFSpd
(822) Paul WINFIELD							
1	11:44:25.838			27.962	22.372	75.6	64.1
2	11:45:38.458	1:12.620	24.256	26.084	22.280	75.8	65.6
3	11:46:50.229	1:11.771	23.515	26.133	22.123	75.7	65.6
4	11:48:01.425	1:11.196	22.971	25.984	22.241	76.0	64.8
5	11:49:12.729	1:11.304	23.163	26.098	22.043	75.7	65.1
6	11:50:24.025	1:11.296	23.011	26.115	22.170	75.4	64.9
7	11:51:35.377	1:11.352	23.131	26.006	22.215	76.0	65.0
8	11:52:47.000	1:11.623	23.209	26.274	22.140	75.4	65.0
9	11:53:58.807	1:11.807	23.060	26.488	22.259	74.8	64.6
10	11:55:10.955	1:12.148	23.294	26.447	22.407	74.6	64.8

(1) Ross DUNN							
----------------------	--	--	--	--	--	--	--

Lap	Time of Day	Lap Tm	S1	S2	S3	S2Spd	SFSpd
1	11:44:29.684			26.815	23.241	75.8	63.6
2	11:45:43.029	1:13.345	24.604	26.355	22.386	75.5	65.5
3	11:46:54.285	1:11.256	23.163	26.158	21.935	74.8	65.5
4	11:48:08.174	1:13.889	24.070	27.761	22.058	73.5	64.3
5	11:49:18.817	1:10.643	22.709	25.997	21.937	75.2	64.0
6	11:50:29.463	1:10.646	22.832	25.830	21.984	75.2	64.3
7	11:51:39.776	1:10.318	22.737	25.701	21.875	75.8	64.9
8	11:52:50.705	1:10.929	22.727	25.942	22.260	76.0	64.8
9	11:54:01.310	1:10.605	23.018	25.614	21.973	75.7	65.4
10	11:55:13.310	1:12.000	22.956	26.498	22.546	73.3	63.9

Lap	Time of Day	Lap Tm	S1	S2	S3	S2Spd	SFSpd
(529) James HITCHEN							
1	11:44:27.130			27.678	22.456	73.6	64.5
2	11:45:40.273	1:13.143	24.291	26.782	22.070	76.0	64.0
3	11:46:52.506	1:12.233	23.227	26.727	22.279	73.0	64.3
4	11:48:03.398	1:10.892	22.974	25.803	22.115	75.4	64.0
5	11:49:14.049	1:10.651	22.801	25.899	21.951	76.3	64.6
6	11:50:26.175	1:12.126	23.308	26.023	22.795	75.6	64.0
7	11:51:37.709	1:11.534	23.266	26.028	22.240	75.1	64.4
8	11:52:50.102	1:12.393	23.194	26.775	22.424	73.8	63.4
9	11:54:00.916	1:10.814	22.767	25.945	22.102	74.6	64.1
10	11:55:13.487	1:12.571	23.008	26.846	22.717	71.5	64.2

Lap	Time of Day	Lap Tm	S1	S2	S3	S2Spd	SFSpd
(117) Marc NISBET							
1	11:44:27.868			27.961	22.642	73.9	64.5
2	11:45:40.677	1:12.809	24.029	26.546	22.234	76.9	65.7
3	11:46:52.758	1:12.081	23.542	26.338	22.201	72.9	65.6
4	11:48:03.723	1:10.965	23.162	25.699	22.104	76.3	65.8
5	11:49:14.235	1:10.512	22.974	25.605	21.933	76.7	65.5
6	11:50:26.160	1:11.925	23.296	26.037	22.592	75.9	62.5
7	11:51:37.863	1:11.703	23.744	25.775	22.184	76.2	65.8
8	11:52:50.620	1:12.757	23.287	26.750	22.720	73.4	64.3
9	11:54:02.567	1:11.947	23.274	26.415	22.258	73.3	65.0
10	11:55:14.250	1:11.683	23.418	26.113	22.152	74.8	65.3

Lap	Time of Day	Lap Tm	S1	S2	S3	S2Spd	SFSpd
(70) Andrew DAVIDSON							
1	11:44:32.427			25.786	21.739	75.4	65.3
2	11:45:44.727	1:12.300	23.225	27.223	21.852	74.6	65.8
3	11:46:56.556	1:11.829	23.361	26.337	22.131	76.1	65.1
4	11:48:09.726	1:13.170	24.164	26.419	22.587	73.2	64.6
5	11:49:20.422	1:10.696	22.796	25.882	22.018	76.2	65.3
6	11:50:30.740	1:10.318	22.794	25.677	21.847	76.4	65.1
7	11:51:41.234	1:10.494	22.868	25.751	21.875	76.6	65.6
8	11:52:51.783	1:10.549	22.743	25.697	22.109	76.9	65.2
9	11:54:02.609	1:10.826	22.836	25.791	22.199	76.2	64.8
10							

SMRC May race meeting

Scottish C1 Cup

Knockhill 1.267 miles

Race 3 - 1st Race

08/05/2022 11:35

Race (10 Laps) started at 11:43:07

Lap	Time of Day	Lap Tm	S1	S2	S3	S2Spd	SFSpd	Lap	Time of Day	Lap Tm	S1	S2	S3	S2Spd	SFSpd
3	11:46:56.701	1:13.185	24.353	26.447	22.385	74.1	65.0	5	11:49:36.607	1:16.680	24.666	28.376	23.638	71.2	60.4
4	11:48:10.745	1:14.044	24.603	26.309	23.132	75.7	63.9	6	11:50:52.502	1:15.895	24.554	27.912	23.429	70.7	61.7
5	11:49:22.369	1:11.624	23.355	26.132	22.137	75.1	64.7	7	11:52:07.975	1:15.473	24.204	27.963	23.306	71.8	61.9
6	11:50:34.148	1:11.779	23.024	26.350	22.405	74.2	64.4	8	11:53:24.696	1:16.721	24.678	28.910	23.133	71.5	60.9
7	11:51:45.819	1:11.671	23.020	26.086	22.565	75.1	63.9	9	11:54:40.884	1:16.188	24.523	28.260	23.405	71.4	60.7
8	11:52:59.218	1:13.399	23.880	26.867	22.652	73.9	63.4	10	11:55:57.046	1:16.162	24.829	28.333	23.000	71.2	62.0
9	11:54:11.953	1:12.735	23.311	26.844	22.580	72.5	64.1								
10	11:55:26.355	1:14.402	24.098	28.014	22.290	72.3	64.2								

(497) Max WATT

1	11:44:26.596			28.353	22.267	74.2	65.3
2	11:45:39.754	1:13.158	24.092	26.686	22.380	74.4	65.0
3	11:46:53.688	1:13.934	23.201	28.374	22.359	69.4	65.2
4	11:48:10.898	1:17.210	26.530	27.299	23.381	72.9	63.5
5	11:49:22.999	1:12.101	23.515	26.521	22.065	74.6	65.3
6	11:50:35.240	1:12.241	22.943	26.766	22.532	72.4	65.3
7	11:51:47.449	1:12.209	23.641	26.393	22.175	75.0	65.2
8	11:52:59.934	1:12.485	22.857	26.968	22.660	75.2	63.2
9	11:54:12.412	1:12.478	23.972	26.078	22.428	74.5	65.2
10	11:55:26.774	1:14.362	23.829	28.243	22.290	73.3	65.0

(14) Rich FLETT

1	11:44:29.352			26.962	23.114	75.0	64.2
2	11:45:42.851	1:13.499	23.470	27.167	22.862	72.7	64.3
3	11:46:55.672	1:12.821	24.481	26.120	22.220	74.9	64.8
4	11:48:11.525	1:15.853	24.020	27.586	24.247	69.2	63.3
5	11:49:24.154	1:12.629	23.790	26.340	22.499	74.2	64.2
6	11:50:35.682	1:11.528	22.993	25.935	22.600	74.6	63.9
7	11:51:48.019	1:12.337	23.594	26.341	22.402	74.7	63.8
8	11:52:59.958	1:11.939	23.075	26.348	22.516	74.5	63.4
9	11:54:12.571	1:12.613	23.551	25.975	23.087	75.0	62.6
10	11:55:27.249	1:14.678	24.005	28.021	22.652	73.3	62.5

(24) Ayden WILSON

1	11:44:28.537			27.815	23.811	73.1	61.8
2	11:45:41.699	1:13.162	23.446	27.260	22.456	74.6	64.3
3	11:46:53.108	1:11.409	22.816	26.066	22.527	75.4	63.3
4	11:48:11.256	1:18.148	28.628	26.168	23.352	75.3	63.5
5	11:49:23.277	1:12.021	23.488	26.364	22.169	75.2	64.6
6	11:50:35.236	1:11.959	23.070	26.332	22.557	73.8	63.4
7	11:51:46.640	1:11.404	23.427	25.908	22.069	76.1	64.5
8	11:52:59.195	1:12.555	23.451	26.592	22.512	75.7	65.5
9	11:54:12.057	1:12.862	23.687	26.463	22.712	74.5	63.6
10	11:55:27.318	1:15.261	23.779	28.717	22.765	70.3	62.9

(60) Gordon DUNDEE

1	11:44:29.941			27.319	22.419	73.8	63.4
2	11:45:44.820	1:14.879	25.226	27.064	22.589	73.9	62.9
3	11:46:58.707	1:13.887	24.013	27.486	22.388	73.1	63.5
4	11:48:13.145	1:14.438	24.648	27.306	22.484	73.3	63.4
5	11:49:27.419	1:14.274	24.146	27.473	22.655	72.8	62.9
6	11:50:41.826	1:14.407	24.267	27.316	22.824	73.2	63.1
7	11:51:56.498	1:14.672	24.258	27.657	22.757	72.6	62.8
8	11:53:10.749	1:14.251	23.894	27.695	22.662	72.5	62.8
9	11:54:25.138	1:14.389	24.158	27.551	22.680	72.6	62.8
10	11:55:40.449	1:15.311	24.634	27.838	22.839	72.4	61.0

(61) Ian COCHRANE

1	11:44:30.763			27.580	22.602	72.6	60.8
2	11:45:46.096	1:15.333	24.673	28.044	22.616	72.2	62.0
3	11:47:00.711	1:14.615	24.066	27.836	22.713	72.5	61.2
4	11:48:15.512	1:14.801	24.551	27.542	22.708	72.9	61.5
5	11:49:30.392	1:14.880	24.201	27.793	22.886	72.0	61.1
6	11:50:45.820	1:15.428	24.296	28.063	23.069	71.8	61.1
7	11:52:00.758	1:14.938	24.359	27.900	22.679	72.5	60.9
8	11:53:15.872	1:15.114	24.337	28.096	22.681	71.8	61.1
9	11:54:31.541	1:15.669	24.491	28.363	22.815	71.7	61.4
10	11:55:46.126	1:14.585	24.321	27.637	22.627	72.5	61.8

(460) John PROCTOR

1	11:44:32.227			28.052	23.044	71.4	61.7
2	11:45:48.323	1:16.096	24.915	28.347	22.834	70.6	62.1
3	11:47:04.171	1:15.848	24.275	28.395	23.178	70.7	61.2
4	11:48:19.927	1:15.756	24.796	28.023	22.937	71.7	62.0

Clerk of the Course

Sig : Steve Burns Time :

Chief Timekeeper : Ian Sharp (SMART Timing)

Results available at www.smart-timing.co.uk and www.speedhive.com

Printed: 08/05/2022 12:00:19

Orbits



SMRC May race meeting
Lapchart
Scottish C1 Cup
Knockhill 1.267 miles
Race 3 - 1st Race
08/05/2022 11:35
Race (10 Laps) started at 11:43:07


Competitors	Laps									
	1	2	3	4	5	6	7	8	9	10
Thomas COMBER (23)	1	23	23	23	23	23	23	23	23	23
Finlay BRUNTON (13)	2	13	13	13	13	13	13	13	13	13
Sam CORSON (68)	3	68	68	68	68	68	68	68	68	68
Kyle NISBET (17)	4	17	17	17	17	17	17	17	17	17
Paul WINFIELD (822)	5	822	110	110	110	110	110	110	110	110
Calum CONWAY (110)	6	110	822	822	822	822	822	822	822	822
Max WATT (497)	7	497	497	529	529	529	117	529	529	1
James HITCHEN (529)	8	529	77	117	117	117	529	117	117	1 529
Marc NISBET (117)	9	117	529	77	1	1	1	1	1	117 117
Lazo BANAE (77)	10	77	117	24	77	77	77	77	70	70 70
Ayden WILSON (24)	11	24	24	497	70	70	70	70	77	77 77
Donald ROSS (75)	12	75	14	1	75	75	75	75	75	75 75
Henry GILLIESPIE (88)	13	88	75	75	88	88	88	88	24	88 88
Rich FLETT (14)	14	14	1	14	497	497	24	24	88	24 497
Ross DUNN (1)	15	1	88	70	24	24	497	497	497	497 14
Gordon DUNDEE (60)	16	60	70	88	14	14	14	14	14	14 24
Ian COCHRANE (61)	17	61	60	60	60	60	60	60	60	60 60
John PROCTOR (460)	18	460	61	61	61	61	61	61	61	61 61
Andrew DAVIDSON (70)	19	70	460	460	460	460	460	460	460	460 460
-	20									

Clerk of the Course
Sig : Steve Burns Time :
Chief Timekeeper : Ian Sharp (SMART Timing)
Results available at www.smart-timing.co.uk and www.speedhive.com
Printed: 08/05/2022 12:00:54
Orbits


SMRC May race meeting

 Scottish C1 Cup
 Race 9 - 2nd Race
 Race (10 Laps)

Knockhill 1.267 miles

08/05/2022 15:00

Top 5 reversed

POLE POSITION

2	1	1
17 Kyle NISBET	110 Calum CONWAY	
4	3	2
13 Finlay BRUNTON	68 Sam CORSON	
6	5	3
822 Paul WINFIELD	23 Thomas COMBER	
8	7	4
529 James HITCHEN	1 Ross DUNN	
10	9	5
70 Andrew DAVIDSON	117 Marc NISBET	
12	11	6
75 Donald ROSS	77 Lazo BANAE	
14	13	7
497 Max WATT	88 Henry GILLIESPIE	
16	15	8
24 Ayden WILSON	14 Rich FLETT	
18	17	9
61 Ian COCHRANE	60 Gordon DUNDEE	
20	19	10
76 Ross SUTHERLAND	460 John PROCTOR	

Clerk of the Course

Sig : Steve Burns Time :

Chief Timekeeper : Ian Sharp (SMART Timing)

 Results available at www.smart-timing.co.uk and www.speedhive.com

Printed: 08/05/2022 13:04:17

Orbits





Bulletin No. _____

SMRC May race meeting**Sorted on Laps**

Scottish Fiesta ST Cup

Knockhill 1.267 miles

Race 4 - 1st Race

08/05/2022 12:00

Race (12 Laps) started at 12:06:53

Pos	No.	Name	Make/Model	CC	Class	Laps	Total Tm	Diff	Best Tm	In Lap	2nd Best
1	24	Steven GRAY	Ford Fiesta ST	2000	ST	12	12:31.391		1:01.467	2	1:01.622
2	52	Dave COLVILLE	Ford Fiesta ST	2000	ST	12	12:31.648	0.257	1:01.342	2	1:01.610
3	69	Mark DICKSON	Ford Fiesta ST	2000	ST	12	12:31.989	0.598	1:01.655	2	1:01.992
4	31	Broddy ORR	Ford Fiesta ST	2000	ST	12	12:33.890	2.499	1:01.715	2	1:02.062
5	62	Liam McGILL	Ford Fiesta ST	2000	ST	12	12:34.560	3.169	1:01.887	2	1:02.224
6	37	Russell MORGAN	Ford Fiesta ST	2000	ST	12	12:40.663	9.272	1:02.354	2	1:02.378
7	38	Ben CREANOR	Ford Fiesta ST	2000	STC	12	12:41.140	9.749	1:02.347	2	1:02.348
8	21	Kieren PREEDY	Ford Fiesta ST	2000	STC	12	12:42.956	11.565	1:02.124	2	1:02.565
9	61	Peter CRUICKSHANK	Ford Fiesta ST	2000	ST	12	12:43.690	12.299	1:02.404	2	1:02.411
10	55	Stephen WARD	Ford Fiesta ST	2000	ST	12	12:44.228	12.837	1:02.238	2	1:02.423
11	333	Iain BLACKLEY	Ford Fiesta ST	2000	ST	12	12:55.362	23.971	1:02.411	4	1:02.551
12	68	Arran WARD	Ford Fiesta ST	2000	Gues	12	12:59.256	27.865	1:03.632	9	1:03.690
13	23	Lucy HALES-MAVER	Ford Fiesta ST	2000	ST	12	13:04.356	32.965	1:04.000	7	1:04.071
14	5	Wendy THORNE	Ford Fiest ST	2000	Gues	12	13:20.693	49.302	1:05.071	10	1:05.329

Margin of Victory	Avg. Speed	Best Lap Tm	Best Speed	Best Lap by
0.257	72.838	1:01.342	74.351	52 - Dave COLVILLE

Clerk of the Course

Orbits

Sig : Steve Burns Time :

Chief Timekeeper : Ian Sharp (SMART Timing)

Results available at www.smart-timing.co.uk and www.speedhive.com

Printed: 08/05/2022 12:28:26



SMRC May race meeting

Scottish Fiesta ST Cup

Knockhill 1.267 miles

Race 4 - 1st Race

08/05/2022 12:00

Race (12 Laps) started at 12:06:53

Lap	Time of Day	Lap Tm	S1	S2	S3	S2Spd	SFSpd	Lap	Time of Day	Lap Tm	S1	S2	S3	S2Spd	SFSpd								
(24) Steven GRAY																							
1	12:07:58.895				18.707	91.9	81.4	3	12:10:05.749	1:02.378			19.180	91.4	79.1								
2	12:09:00.362	1:01.467			18.687	91.6	81.5	4	12:11:09.184	1:03.435			19.539	90.8	75.9								
3	12:10:01.984	1:01.622			18.742	91.3	81.2	5	12:12:13.135	1:03.951			19.193	89.8	78.2								
4	12:11:04.358	1:02.374			19.002	91.1	81.8	6	12:13:16.139	1:03.004			19.105	89.2	78.4								
5	12:12:06.819	1:02.461			19.063	92.1	81.3	7	12:14:19.110	1:02.971			19.287	90.0	79.0								
6	12:13:08.603	1:01.784			19.011	91.2	81.4	8	12:15:22.572	1:03.462			19.151	90.0	78.8								
7	12:14:10.656	1:02.053			18.881	91.2	82.0	9	12:16:25.739	1:03.167			19.088	89.4	78.4								
8	12:15:13.754	1:03.098			18.993	91.3	81.8	10	12:17:28.398	1:02.659			18.986	90.2	78.3								
9	12:16:16.590	1:02.836			18.974	91.2	80.8	11	12:18:31.126	1:02.728			19.172	89.6	77.6								
10	12:17:19.594	1:03.004			18.952	89.4	80.6	12	12:19:34.136	1:03.010			19.403	89.4	78.1								
11	12:18:22.165	1:02.571			18.865	91.2	81.0	(38) Ben CREANOR															
12	12:19:24.864	1:02.699			19.061	90.9	80.8	1	12:08:01.979			23.243	19.011	90.6	80.3								
(52) Dave COLVILLE																							
1	12:07:59.353				18.583	92.8	81.2	2	12:09:04.326	1:02.347	20.222	23.249	18.876	90.0	80.0								
2	12:09:00.695	1:01.342			18.566	92.4	81.7	3	12:10:06.674	1:02.348	20.179	23.204	18.965	89.7	79.8								
3	12:10:02.305	1:01.610			18.694	92.2	81.3	4	12:11:09.175	1:02.501	20.219	23.179	19.103	90.2	80.5								
4	12:11:04.588	1:02.283			19.030	92.1	81.6	5	12:12:12.780	1:03.605	20.833	23.542	19.230	89.7	79.6								
5	12:12:07.415	1:02.827	20.541	22.886	19.400	92.7	79.7	6	12:13:16.475	1:03.695	21.104	23.419	19.172	89.4	79.2								
6	12:13:09.288	1:01.873			18.921	91.8	81.0	7	12:14:19.424	1:02.949	20.137	23.398	19.414	89.5	78.8								
7	12:14:10.941	1:01.653			18.822	92.3	81.5	8	12:15:22.996	1:03.572			19.317	89.5	78.8								
8	12:15:13.952	1:03.011			19.052	91.9	81.9	9	12:16:26.099	1:03.103			19.220	89.2	79.0								
9	12:16:17.464	1:03.512			19.634	91.9	80.7	10	12:17:28.672	1:02.573	20.443	23.170	18.960	89.6	79.1								
10	12:17:19.940	1:02.476			19.336	89.8	81.4	11	12:18:31.668	1:02.996	20.556	23.313	19.127	89.0	79.0								
11	12:18:22.524	1:02.584			18.812	90.9	81.4	12	12:19:34.613	1:02.945			19.167	89.2	76.6								
12	12:19:25.121	1:02.597	20.382	23.186	19.029	91.9	80.2	(21) Kieren PREEDY															
(69) Mark DICKSON																							
1	12:08:00.669			23.142	19.226	91.9	81.3	1	12:08:02.536			23.487	18.782	92.3	82.2								
2	12:09:02.324	1:01.655			18.635	92.2	81.7	2	12:09:04.660	1:02.124	20.222	23.251	18.651	92.2	81.8								
3	12:10:04.965	1:02.641			19.009	88.9	81.1	3	12:10:07.225	1:02.565	20.464	23.315	18.786	91.4	81.1								
4	12:11:07.122	1:02.157			18.943	91.9	81.1	4	12:11:09.862	1:02.637	20.449	23.270	18.918	91.4	81.6								
5	12:12:10.112	1:02.990	20.646	23.368	18.976	92.4	80.9	5	12:12:13.348	1:03.486	20.743	23.729	19.014	91.2	80.3								
6	12:13:12.104	1:01.992			18.869	91.6	80.6	6	12:13:17.023	1:03.675	21.041	23.596	19.038	90.7	80.2								
7	12:14:14.604	1:02.500		22.920	19.330	91.4	79.0	7	12:14:20.198	1:03.175	20.864	23.352	18.959	89.1	80.6								
8	12:15:16.857	1:02.253			18.938	90.3	80.9	8	12:15:23.284	1:03.086	20.438	23.527	19.121	90.9	80.2								
9	12:16:18.935	1:02.078	20.165	23.056	18.857	91.2	80.1	9	12:16:26.375	1:03.091	20.568	23.493	19.030	90.4	80.1								
10	12:17:21.111	1:02.176			19.222	91.3	78.9	10	12:17:29.547	1:03.172	20.795	23.306	19.071	90.2	79.7								
11	12:18:23.182	1:02.071			18.887	91.2	80.2	11	12:18:32.741	1:03.194	20.645	23.456	19.093	89.7	80.0								
12	12:19:25.462	1:02.280	20.026	23.091	19.163	91.7	81.0	12	12:19:36.429	1:03.688	20.760	23.816	19.112	89.4	80.3								
(31) Broddy ORR																							
1	12:07:59.798			23.278	19.239	91.9	79.4	(61) Peter CRUICKSHANK															
2	12:09:01.513	1:01.715	19.963	22.862	18.890	91.2	80.3	1	12:08:03.012				18.872	91.2	80.8								
3	12:10:04.856	1:03.343	19.902	24.555	18.886	89.5	80.1	2	12:09:05.416	1:02.404			18.912	90.9	80.2								
4	12:11:07.053	1:02.197	19.802	23.000	19.395	91.7	79.4	3	12:10:07.882	1:02.466			18.913	90.3	80.3								
5	12:12:09.732	1:02.679	20.515	23.203	18.961	91.3	79.8	4	12:11:10.293	1:02.411			18.968	90.8	80.3								
6	12:13:11.794	1:02.062			18.978	90.7	79.8	5	12:12:13.849	1:03.556			19.218	89.6	78.6								
7	12:14:14.253	1:02.459		23.166	19.194	90.9	80.5	6	12:13:17.912	1:04.063			19.147	89.5	79.0								
8	12:15:17.102	1:02.849	19.950	23.892	19.007	90.2	80.0	7	12:14:21.313	1:03.401			19.154	89.7	79.4								
9	12:16:19.912	1:02.810	20.135	23.236	19.439	90.7	76.5	8	12:15:24.449	1:03.136			19.131	90.1	79.4								
10	12:17:22.486	1:02.574	20.368	23.220	18.986	90.8	80.0	9	12:16:27.568	1:03.119			19.189	88.8	79.2								
11	12:18:24.871	1:02.385	20.000	23.184	19.201	89.8	80.3	10	12:17:30.360	1:02.792			19.068	89.6	79.2								
12	12:19:27.363	1:02.492	20.005	23.330	19.157	90.2	79.6	11	12:18:33.329	1:02.969			19.107	90.3	79.1								
(55) Stephen WARD																							
1	12:08:04.121							12	12:19:37.163	1:03.834			19.402	88.5	79.0								
2	12:09:06.359	1:02.238						(333) Iain BLACKLEY															
3	12:10:08.782	1:02.423						1	12:08:10.740			23.422	19.168	89.4	79.3								
4	12:11:11.299	1:02.517						2	12:09:15.505	1:04.765	20.822	24.884	19.059	88.2	79.0								
5	12:12:13.816	1:02.517						3	12:10:19.786	1:04.281	20.972	24.256	19.053	89.5	78.7								
6	12:13:17.405	1:03.589						4	12:11:22.197	1:02.411			19.026	90.9	79.5								
7	12:14:21.003	1:03.598						5	12:12:27.476	1:05.279			19.642	88.8	79.0								
8	12:15:23.642	1:02.639						6	12:13:30.426	1:02.950			18.998	89.5	79.1								
9	12:16:28.335	1:04.693						(37) Russell MORGAN															
10	12:17:31.457	1:03.122						1	12:08:01.017				19.026	92.3	80.0								
11	12:18:34.549	1:03.092						2	12:09:03.371	1:02.354			18.814	90.8	79.9								
12	12:19:37.701	1:03.152																					

Clerk of the Course

Sig : Steve Burns Time :

Chief Timekeeper : Ian Sharp (SMART Timing)

 Results available at www.smart-timing.co.uk and www.speedhive.com

SMRC May race meeting
Scottish Fiesta ST Cup

Knockhill 1.267 miles

Race 4 - 1st Race

08/05/2022 12:00

Race (12 Laps) started at 12:06:53

Lap	Time of Day	Lap Tm	S1	S2	S3	S2Spd	SFSpd	Lap	Time of Day	Lap Tm	S1	S2	S3	S2Spd	SFSpd
7	12:14:32.977	1:02.551			19.029	91.2	78.7								
8	12:15:35.810	1:02.833	20.464	23.262	19.107	89.6	78.3								
9	12:16:39.089	1:03.279			19.096	89.6	78.4								
10	12:17:42.622	1:03.533			19.362	90.4	77.9								
11	12:18:45.849	1:03.227	20.331	23.724	19.172	89.0	78.5								
12	12:19:48.835	1:02.986			19.083	90.2	78.4								

(68) Arran WARD

1	12:08:07.138				19.222	91.8	81.6
2	12:09:11.652	1:04.514			19.134	91.8	81.5
3	12:10:16.489	1:04.837			19.126	91.1	80.2
4	12:11:20.227	1:03.738			19.051	90.3	80.9
5	12:12:24.205	1:03.978			19.244	90.8	80.4
6	12:13:28.770	1:04.565			19.166	89.6	80.8
7	12:14:33.162	1:04.392			19.574	90.4	81.5
8	12:15:37.461	1:04.299			19.172	91.2	80.5
9	12:16:41.093	1:03.632			19.146	91.7	80.1
10	12:17:44.783	1:03.690			19.185	90.4	80.2
11	12:18:48.670	1:03.887			19.215	90.1	80.0
12	12:19:52.729	1:04.059			19.164	90.0	79.9

(23) Lucy HALES-MAVER

1	12:08:06.588		25.048		18.929	90.3	81.3
2	12:09:11.184	1:04.596	21.340	24.282	18.974	89.8	81.0
3	12:10:16.723	1:05.539	21.387	24.677	19.475	88.9	80.8
4	12:11:21.935	1:05.212	21.428	24.352	19.432	89.7	81.0
5	12:12:27.314	1:05.379	21.414	24.681	19.284	88.5	79.2
6	12:13:32.498	1:05.184	21.900	24.324	18.960	89.5	80.7
7	12:14:36.498	1:04.000	20.898	24.099	19.003	89.4	80.3
8	12:15:40.743	1:04.245	21.015	24.257	18.973	89.5	80.3
9	12:16:45.214	1:04.471	21.024	24.369	19.078	89.1	79.9
10	12:17:49.537	1:04.323	21.063	24.166	19.094	89.1	80.7
11	12:18:53.758	1:04.221	20.980	24.081	19.160	89.0	80.2
12	12:19:57.829	1:04.071	20.950	24.072	19.049	88.8	80.1

(5) Wendy THORNE

1	12:08:09.359				19.748	89.5	79.0
2	12:09:16.544	1:07.185			19.261	88.0	79.2
3	12:10:23.042	1:06.498			19.311	88.5	78.9
4	12:11:29.074	1:06.032			19.430	88.0	79.0
5	12:12:35.310	1:06.236			19.432	88.0	79.1
6	12:13:41.153	1:05.843	21.526	25.011	19.306	88.2	79.2
7	12:14:47.172	1:06.019			19.417	89.5	79.2
8	12:15:52.595	1:05.423			19.387	88.1	78.4
9	12:16:57.924	1:05.329			19.421	88.5	78.4
10	12:18:02.995	1:05.071			19.375	89.1	78.7
11	12:19:08.807	1:05.812			19.459	88.4	77.8
12	12:20:14.166	1:05.359			19.171	88.8	80.3

Clerk of the Course

Sig : Steve Burns Time :

Chief Timekeeper : Ian Sharp (SMART Timing)

 Results available at www.smart-timing.co.uk and www.speedhive.com

Printed: 08/05/2022 12:29:12

Orbits




Bulletin No. _____

SMRC May race meeting

Lapchart


Scottish Fiesta ST Cup

Knockhill 1.267 miles

Race 4 - 1st Race

08/05/2022 12:00

Race (12 Laps) started at 12:06:53



Competitors	Laps												
	1	2	3	4	5	6	7	8	9	10	11	12	
Steven GRAY (24)	1	24	24	24	24	24	24	24	24	24	24	24	24
Dave COLVILLE (52)	2	52	52	52	52	52	52	52	52	52	52	52	52
Broddy ORR (31)	3	31	31	62	62	31	31	31	69	69	69	69	69
Liam McGILL (62)	4	62	62	31	31	69	69	69	31	31	31	31	31
Mark DICKSON (69)	5	69	69	69	69	62	62	62	62	62	62	62	62
Russell MORGAN (37)	6	37	37	37	38	38	37	37	37	37	37	37	37
Ben CREANOR (38)	7	38	38	38	37	37	38	38	38	38	38	38	38
Kieren PREDY (21)	8	21	21	21	21	21	21	21	21	21	21	21	21
Peter CRUICKSHANK (61)	9	61	61	61	61	55	55	55	55	61	61	61	61
Stephen WARD (55)	10	55	55	55	55	61	61	61	61	55	55	55	55
Lucy HALES-MAVER (23)	11	23	23	68	68	68	68	333	333	333	333	333	333
Arran WARD (68)	12	68	68	23	23	23	333	68	68	68	68	68	68
Wendy THORNE (5)	13	5	333	333	333	333	23	23	23	23	23	23	23
Iain BLACKLEY (333)	14	333	5	5	5	5	5	5	5	5	5	5	5

Clerk of the Course
Sig : Steve Burns Time :
Chief Timekeeper : Ian Sharp (SMART Timing)
Results available at www.smart-timing.co.uk and www.speedhive.com
Printed: 08/05/2022 12:29:41



Orbits



Bulletin No. _____

SMRC May race meeting

<p>Scottish Fiesta ST Cup</p> <p>Race 11 - 2nd Race</p> <p>Race (12 Laps)</p>	<p>Knockhill 1.267 miles</p> <p>08/05/2022 15:50</p>
---	--



POLE POSITION

2
52 Dave COLVILLE
4
31 Broddy ORR
6
37 Russell MORGAN
8
21 Kieren PREEDY
10
55 Stephen WARD
12
68 Arran WARD
14
5 Wendy THORNE

1
24 Steven GRAY
3
69 Mark DICKSON
5
62 Liam McGILL
7
38 Ben CREANOR
9
61 Peter CRUICKSHANK
11
333 Iain BLACKLEY
13
23 Lucy HALES-MAVER

1
2
3
4
5
6
7

Clerk of the Course Orbits

Sig : Steve Burns Time :

Chief Timekeeper : Ian Sharp (SMART Timing)

Results available at www.smart-timing.co.uk and www.speedhive.com

Printed: 08/05/2022 12:27:56



SMRC May race meeting
Sorted on Laps
Super Touring Trophy
Knockhill 1.267 miles
Race 5 - 1st Race - David Leslie Trophy
08/05/2022 13:00
Race (15:00 Time) started at 13:03:50

Pos	No.	Name	Make/Model	CC	Class	Laps	Total Tm	Diff	Best Tm	In Lap	2nd Best
1	59	Jack GADD	Ford Escort MK1 RSR	2600	SB	17	15:46.519		53.935	5	54.140
2	98	John CLELAND	Vauxhall Vectra	1998	STT	17	15:52.798	6.279	54.962	16	54.979
3	101	Malcolm HARDING	Ford Escort Mk2 Zakspeed	2600	B+	17	16:12.034	25.515	55.419	7	55.859
4	33	Paul NEVILL	Ford Escort Mk2	2300	B+	17	16:39.276	52.757	57.238	10	57.343
5	23	Conrad MURRAY	Ford Focus	2000	STT	16	16:00.360	1 Lap	56.135	7	56.160
6	67	Tony ABSOLOM	Vauxhall Cavalier	2000	STT	16	16:06.224	1 Lap	57.928	5	58.302
7	1	Steffan IRMLER	Vauxhall Astra	2000	STT	16	16:11.489	1 Lap	59.192	13	59.914
8	3	Ashley SHELSWELL	Ford Sierra XR4i	3700	A	16	16:13.216	1 Lap	56.018	3	56.220
9	58	Dave GADD	Ford Escort Mk1	2700	B+	16	16:16.286	1 Lap	59.073	3	59.484
10	9	Mark FREEMANTLE	Ford Escort Mk1		B	16	16:45.114	1 Lap	59.855	2	1:00.582
11	44	Allister McMILLAN	Nissan Primera	2000	STT	15	17:01.316	2 Laps	58.115	5	59.047

Not classified

DNS	56	Piers GRANGE	Ford Escort Mk2	2600	B+			DNS		0	
DNS	19	Graham WAIT	Ford Sapphire Cosworth	2000T	A			DNS		0	
DNS	159	Gary WAIT	Ford Sapphire Cosworth	2000T	A			DNS		0	
DNS	57	Tony PAXMAN	Ford Escort Mk1	2000	B			DNS		0	

Margin of Victory	Avg. Speed	Best Lap Tm	Best Speed	Best Lap by
6.279	81.915	53.935	84.562	59 - Jack GADD

Clerk of the Course

Sig : Steve Burns Time :

Chief Timekeeper : Ian Sharp (SMART Timing)

 Results available at www.smart-timing.co.uk and www.speedhive.com

Printed: 08/05/2022 13:22:58

Orbits




SMRC May race meeting

Super Touring Trophy

Knockhill 1.267 miles

Race 5 - 1st Race - David Leslie Trophy

08/05/2022 13:00

Race (15:00 Time) started at 13:03:50

Lap	Time of Day	Lap Tm	S1	S2	S3	S2Spd	SFSpd
(59) Jack GADD							
1	13:04:54.734	1:00.986			17.252	113.5	105.3
2	13:05:51.085	56.351			16.355	114.9	105.7
3	13:06:45.225	54.140			15.751		107.4
4	13:07:40.514	55.289			16.331	116.3	107.9
5	13:08:34.449	53.935			15.802	117.5	106.5
6	13:09:28.734	54.285			15.982	116.9	106.5
7	13:10:23.671	54.937			16.035	115.5	105.8
8	13:11:18.626	54.955			15.976	115.3	106.7
9	13:12:13.054	54.428			16.039	116.3	105.0
10	13:13:07.478	54.424			16.142	116.3	105.7
11	13:14:01.928	54.450			15.900		107.0
12	13:14:59.486	57.558			16.847	114.1	103.4
13	13:15:54.364	54.878			15.847	115.9	106.5
14	13:16:50.029	55.665			16.238	116.1	105.7
15	13:17:45.368	55.339			15.986	115.3	107.4
16	13:18:40.827	55.459			16.114	115.1	107.0
17	13:19:36.891	56.064			16.457	115.3	106.0

Lap	Time of Day	Lap Tm	S1	S2	S3	S2Spd	SFSpd
(98) John CLELAND							
1	13:04:50.902	1:00.145					
2	13:05:47.808	56.906					
3	13:06:44.411	56.603					
4	13:07:40.513	56.102					
5	13:08:36.366	55.853					
6	13:09:32.170	55.804					
7	13:10:27.871	55.701					
8	13:11:23.418	55.547					
9	13:12:18.844	55.426					
10	13:13:14.185	55.341					
11	13:14:09.726	55.541					
12	13:15:04.753	55.027					
13	13:16:01.343	56.590					
14	13:16:57.720	56.377					
15	13:17:53.229	55.509					
16	13:18:48.191	54.962					
17	13:19:43.170	54.979					

Lap	Time of Day	Lap Tm	S1	S2	S3	S2Spd	SFSpd
(101) Malcolm HARDING							
1	13:04:54.980	1:01.129	21.318	23.136	16.675	112.6	103.6
2	13:05:51.455	56.475	18.526	21.953	15.996	113.2	102.5
3	13:06:48.024	56.569	17.853	20.903	17.813	113.7	101.7
4	13:07:45.427	57.403	19.049	21.828	16.526	113.5	102.1
5	13:08:41.614	56.187	18.432	21.367	16.388	114.3	102.1
6	13:09:37.547	55.933	18.544	21.230	16.159	113.5	103.2
7	13:10:32.966	55.419	18.162	21.128	16.129	113.7	103.2
8	13:11:29.013	56.047	18.402	21.397	16.248	113.9	102.9
9	13:12:25.066	56.053	18.689	21.030	16.334	113.4	103.1
10	13:13:21.917	56.851	18.939	21.627	16.285	113.0	103.1
11	13:14:18.129	56.212	18.255	21.359	16.598	113.0	102.3
12	13:15:13.988	55.859	18.156	21.085	16.618	114.3	101.7
13	13:16:10.772	56.784	18.720	21.554	16.510	113.9	103.1
14	13:17:09.080	58.308	19.352	22.017	16.939	112.2	104.0
15	13:18:06.524	57.444	19.200	21.620	16.624	113.2	103.6
16	13:19:05.060	58.536	19.114	22.715	16.707	112.2	102.6
17	13:20:02.406	57.346	18.846	21.862	16.638	113.4	102.5

Lap	Time of Day	Lap Tm	S1	S2	S3	S2Spd	SFSpd
(33) Paul NEVILL							
1	13:04:56.499	1:02.310			17.158		99.4
2	13:05:55.410	58.911			17.044		99.3
3	13:06:54.407	58.997			17.566		95.2
4	13:07:53.352	58.945			17.099		100.3
5	13:08:51.171	57.819			17.126	109.1	98.3
6	13:09:53.276	1:02.105			17.021		99.4
7	13:10:51.104	57.828			17.235		95.6
8	13:11:48.456	57.352			16.946		99.6
9	13:12:46.332	57.876			17.210		97.5
10	13:13:43.570	57.238			17.023		99.3
11	13:14:41.266	57.696			17.219		98.7
12	13:15:38.783	57.517			17.386	108.8	99.0
13	13:16:36.645	57.862			17.210		98.5
14	13:17:33.988	57.343			17.079		98.0
15	13:18:32.810	58.822			17.308		98.8

Lap	Time of Day	Lap Tm	S1	S2	S3	S2Spd	SFSpd
16	13:19:31.684	58.874			17.119		100.9
17	13:20:29.648	57.964			17.545		99.0
(23) Conrad MURRAY							
1	13:04:56.924	1:05.949	23.613	24.369	17.967	106.9	102.0
2	13:05:56.551	59.627	19.668	22.558	17.401	107.0	101.8
3	13:06:54.736	58.185	19.166	21.371	17.648	106.4	102.8
4	13:07:53.526	58.790	20.112	21.697	16.981	109.8	104.4
5	13:08:50.652	57.126	18.625	21.368	17.133	112.2	103.4
6	13:09:47.151	56.499	18.222	21.169	17.108	108.1	102.0
7	13:10:43.286	56.135	18.239	21.367	16.529	112.8	103.1
8	13:11:41.527	58.241	18.795	22.063	17.383	107.7	102.9
9	13:12:38.101	56.574	18.525	21.508	16.541	113.5	102.6
10	13:13:34.261	56.160	18.560	20.918	16.682	113.9	101.8
11	13:14:30.692	56.431	18.416	21.247	16.768	112.6	102.3
12	13:15:29.633	58.941	18.512	22.670	17.759	101.8	102.6
13	13:16:29.874	1:00.241	19.040	22.921	18.280	98.8	102.1
14	13:17:33.831	1:03.957	19.649	24.322	19.986	89.2	80.6
15	13:18:39.442	1:05.611	21.292	25.068	19.251	87.7	89.5
16	13:19:50.732	1:11.290	22.146	28.923	20.221	79.8	87.3

Lap	Time of Day	Lap Tm	S1	S2	S3	S2Spd	SFSpd
(67) Tony ABSOLOM							
1	13:04:55.237	1:03.907	22.541	23.690	17.676	103.6	95.1
2	13:05:55.135	59.898	20.001	22.760	17.137	104.9	95.5
3	13:06:54.267	59.132	19.544	21.991	17.597	103.9	96.1
4	13:07:52.569	58.302	19.236	21.742	17.324	103.9	95.9
5	13:08:50.497	57.928	18.816	21.628	17.484	104.7	95.9
6	13:09:59.774	1:09.277	27.869	24.058	17.350	101.7	94.8
7	13:11:00.664	1:00.890	20.021	23.056	17.813	102.1	95.5
8	13:12:01.083	1:00.419	20.006	23.109	17.304	103.9	96.3
9	13:13:00.630	59.547	19.769	22.354	17.424	104.9	95.2
10	13:14:00.154	59.524	19.462	22.447	17.615	104.9	95.2
11	13:15:00.218	1:00.064	19.424	22.628	18.012	104.9	95.5
12	13:15:59.196	58.978	19.364	22.337	17.277	103.4	94.7
13	13:16:59.170	59.974	19.665	23.091	17.218	105.5	96.4
14	13:17:58.423	59.253	19.235	22.642	17.376	104.0	95.6
15	13:18:57.338	58.915	19.194	22.196	17.525	105.3	95.2
16	13:19:56.596	59.258	19.352	22.416	17.490	103.7	95.7

Lap	Time of Day	Lap Tm	S1	S2	S3	S2Spd	SFSpd
(1) Steffan IRMLER							
1	13:04:53.664	1:02.449	21.987	23.147	17.315	101.2	93.5
2	13:05:54.039	1:00.375	19.231	23.113	18.031	98.1	89.6
3	13:06:54.285	1:00.246	19.956	22.536	17.754	101.5	93.1
4	13:07:55.151	1:00.866	20.192	23.032	17.642	99.4	91.3
5	13:08:55.142	59.991	19.237	22.875	17.879	100.3	88.0
6	13:09:56.320	1:01.178	19.798	23.466	17.914	96.1	87.8
7	13:10:59.098	1:02.778	20.115	24.292	18.371	96.0	88.1
8	13:12:00.279	1:01.181	19.605	23.281	18.295	92.9	87.3
9	13:13:00.193	59.914	19.645	22.651	17.618	99.7	89.4
10	13:14:00.318	1:00.125	19.644	22.582	17.899	100.8	92.8
11	13:15:00.833	1:00.515	19.667	22.636	18.212	100.3	91.3
12	13:16:01.475	1:00.642	20.450	22.597	17.595	99.7	89.0
13	13:17:00.667	59.192	19.211	22.519	17.462	100.6	92.7
14	13:18:00.623	59.956	19.189	23.084	17.683	100.2	92.4
15	13:19:01.273	1:00.650	19.357	23.303	17.990	100.6	89.4
16	13:20:01.861	1:00.588	19.581	22.952	18.055	101.5	89.5

Lap	Time of Day	Lap Tm	S1	S2	S3	S2Spd	SFSpd
(3) Ashley SHELSWELL							
1	13:04:56.035	1:02.140	21.219	23.832	17.089	113.2	103.2
2	13:05:54.144	58.109	19.647	21.892	16.570	112.8	105.7
3	13:06:50.162	56.018	18.188	21.035	16.795	114.3	104.0
4	13:07:46.672	56.510	18.160	21.685	16.665	113.4	104.2
5	13:08:42.892	56.220	18.323	21.281	16.616	114.3	99.7
6	13:09:39.415	56.523			16.660	113.7	103.2
7	13:10:36.429	57.014			21.756	16.997	112.4
8	13:11:35.						

SMRC May race meeting

Super Touring Trophy

Knockhill 1.267 miles

Race 5 - 1st Race - David Leslie Trophy

08/05/2022 13:00

Race (15:00 Time) started at 13:03:50

Lap	Time of Day	Lap Tm	S1	S2	S3	S2Spd	SFSpd	Lap	Time of Day	Lap Tm	S1	S2	S3	S2Spd	SFSpd
-----	-------------	--------	----	----	----	-------	-------	-----	-------------	--------	----	----	----	-------	-------

(58) Dave GADD

1	13:04:57.648	1:02.993			16.844		104.0
2	13:05:57.622	59.974			16.914		103.9
3	13:06:56.695	59.073			17.009		102.9
4	13:07:56.179	59.484			17.040		102.6
5	13:08:56.043	59.864			16.980		103.2
6	13:09:56.348	1:00.305			16.875		103.9
7	13:10:56.891	1:00.543			17.468		101.7
8	13:11:56.617	59.726			17.027		102.9
9	13:12:56.887	1:00.270			17.158		102.5
10	13:13:57.166	1:00.279			17.069		103.1
11	13:15:00.500	1:03.334			19.654		99.0
12	13:16:03.492	1:02.992			17.840		103.1
13	13:17:04.615	1:01.123			17.149		102.9
14	13:18:05.310	1:00.695			16.956		102.6
15	13:19:06.765	1:01.455			17.035		103.6
16	13:20:06.658	59.893			16.690		104.4

(9) Mark FREEMANTLE

1	13:04:58.891	1:03.811	21.934	24.426	17.451	105.7	95.6
2	13:05:58.746	59.855	19.752	22.580	17.523	106.2	93.6
3	13:06:59.575	1:00.829	19.879	23.156	17.794	102.1	93.6
4	13:08:00.466	1:00.891	20.081	23.118	17.692	103.1	92.3
5	13:09:01.048	1:00.582	19.952	22.751	17.879	102.5	91.6
6	13:10:07.420	1:06.372	20.119	28.414	17.839	105.0	92.3
7	13:11:09.454	1:02.034	20.456	23.531	18.047	102.1	92.2
8	13:12:12.880	1:03.426	20.988	24.284	18.154	102.1	91.6
9	13:13:16.231	1:03.351	20.702	24.329	18.320	100.5	91.8
10	13:14:18.983	1:02.752	20.861	23.420	18.471	102.3	92.9
11	13:15:21.010	1:02.027	20.340	23.582	18.105	101.7	91.2
12	13:16:23.964	1:02.954	20.483	24.190	18.281	101.2	91.4
13	13:17:26.038	1:02.074	20.372	23.543	18.159	101.7	93.3
14	13:18:28.992	1:02.954	20.617	23.817	18.520	100.8	92.3
15	13:19:32.977	1:03.985	21.032	24.455	18.498	100.5	92.1
16	13:20:35.486	1:02.509	20.722	23.706	18.081	102.1	92.8

(44) Allister McMILLAN

1	13:04:54.829	1:02.985	22.414	22.841	17.730	102.0	92.7
2	13:05:53.933	59.104	19.225	22.136	17.743	103.2	90.9
3	13:06:53.203	59.270	19.174	22.343	17.753	101.5	92.1
4	13:07:52.250	59.047	19.077	22.201	17.769	103.4	93.1
5	13:08:50.365	58.115	18.689	21.762	17.664	104.5	92.7
6	13:09:53.272	1:02.907	20.790	22.640	19.477	102.9	78.7
7	13:11:02.123	1:08.851	21.909	25.820	21.122	87.5	73.5
8	13:12:14.527	1:12.404	22.751	27.031	22.622	79.3	61.7
9	13:13:31.805	1:17.278	25.144	28.378	23.756	66.4	56.9
10	13:14:50.698	1:18.893	26.344	28.327	24.222	69.8	57.8
11	13:16:06.338	1:15.640	25.004	27.320	23.316	73.1	65.9
12	13:17:18.380	1:12.042	23.169	26.132	22.741	73.7	65.8
13	13:18:31.425	1:13.045	22.585	27.284	23.176	74.5	77.8
14	13:19:36.480	1:05.055	20.762	23.349	20.944	101.2	75.5
15	13:20:51.688	1:15.208	21.282	27.508	26.418	73.9	52.7

Clerk of the Course

Sig : Steve Burns Time :

Chief Timekeeper : Ian Sharp (SMART Timing)

 Results available at www.smart-timing.co.uk and www.speedhive.com

Printed: 08/05/2022 13:23:30

Orbits





Bulletin No. _____

SMRC May race meeting

Lapchart


Super Touring Trophy

Knockhill 1.267 miles

Race 5 - 1st Race - David Leslie Trophy

08/05/2022 13:00

Race (15:00 Time) started at 13:03:50



Competitors	Laps																	
	0	1	2	3	4	5	6	7	8	9	10	11	12	13	14	15	16	17
John CLELAND (98)	1	98	98	98	98	98	59	59	59	59	59	59	59	59	59	59	59	59
Conrad MURRAY (23)	2	23	1	59	59	59	98	98	98	98	98	98	98	98	98	98	98	98
Steffan IRMLER (1)	3	1	59	101	101	101	101	101	101	101	101	101	101	101	101	101	101	101
Tony ABSOLOM (67)	4	67	44	44	3	3	3	3	3	3	23	23	23	23	23	33	33	33
Allister McMILLAN (44)	5	44	101	1	44	44	44	23	23	23	23	3	3	33	33	33	23	23
Jack GADD (59)	6	59	67	3	67	67	67	44	33	33	33	33	33	3	3	3	3	67
Malcolm HARDING (101)	7	101	3	67	1	33	23	33	58	58	58	58	67	67	67	67	67	1
Ashley SHELSWELL (3)	8	3	33	33	33	23	33	1	1	1	1	67	58	1	1	1	1	3
Paul NEVILL (33)	9	33	23	23	23	1	1	58	67	67	67	1	1	58	58	58	58	58
Dave GADD (58)	10	58	58	58	58	58	58	67	44	9	9	9	9	9	9	9	9	9
Mark FREEMANTLE (9)	11	9	9	9	9	9	9	9	9	44	44	44	44	44	44	44	44	44
-	12																	
-	13																	
-	14																	
-	15																	

Clerk of the Course
 Sig : Steve Burns Time :
 Chief Timekeeper : Ian Sharp (SMART Timing)
 Results available at www.smart-timing.co.uk and www.speedhive.com
 Printed: 08/05/2022 13:24:01




Orbits



Bulletin No. _____

SMRC May race meeting

<p>Super Touring Trophy</p> <p>Race 10 - 2nd Race</p> <p>Race (15:00 Time)</p>	<p>Knockhill 1.267 miles</p> <p>08/05/2022 15:25</p>
---	--



POLE POSITION

2	23 Conrad MURRAY
4	1 Steffan IRMLER

1	98 John CLELAND
3	67 Tony ABSOLOM
5	44 Allister McMILLAN

1
2
3

Clerk of the Course Orbits

Sig : Steve Burns Time :

Chief Timekeeper : Ian Sharp (SMART Timing)

Results available at www.smart-timing.co.uk and www.speedhive.com

Printed: 08/05/2022 13:25:56





Bulletin No. _____

SMRC May race meeting**Sorted on Laps****Scottish Classic Sports & Saloon Championship****Knockhill 1.267 miles****Race 6 - 1st Race****08/05/2022 13:30****Race (12 Laps) started at 13:31:15**

Pos	No.	Name	Make/Model	CC	Class	Laps	Total Tm	Diff	Best Tm	In Lap	2nd Best
1	63	John KINMOND	Rover 3500	3500	CE	12	11:44.399		57.429	2	57.773
2	78	Andrew GRAHAM	Triumph TR8	3900	CE	12	11:47.643	3.244	58.174	5	58.309
3	173	Kenneth BROWN	TVR Griffith		CC	12	11:57.660	13.261	58.476	5	58.769
4	13	Alastair BAPTIE	MGB GT V8	3500	CE	12	11:58.212	13.813	57.882	5	58.073
5	73	Elliot PATERSON	Morgan 8	3500	CD	12	12:02.426	18.027	59.100	4	59.145
6	4	Charlie COPE	VW Golf Gti	1800	CB	12	12:08.984	24.585	59.426	4	59.562
7	51	Jimmy CROW	MGB GT V8	3500	CE	12	12:22.913	38.514	1:00.773	10	1:01.020
8	91	Craig HOUSTON	Lotus Excel	2174	CB	12	12:24.795	40.396	1:00.917	9	1:01.129
9	64	Adam KINMOND	Rover Vitesse		CD	12	12:39.456	55.057	1:02.159	4	1:02.282
10	2	Alasdair COATES	Ford Escort	2000	CB	12	12:41.527	57.128	1:02.098	2	1:02.320
11	11	Iain MITCHELL	Vauxhall Nova	1300	CA	11	12:19.272	1 Lap	1:04.319	6	1:04.624
12	69	Niki DICKSON	Lotus Cortina Mk1	1600	CB	11	12:21.394	1 Lap	1:02.992	7	1:03.029
13	71	Paul BOWERS	Fiat 128	1300	CA	11	12:22.575	1 Lap	1:05.143	5	1:05.373
14	66	Duncan O'NEILL	Ford Fiesta XR2	1600	XR	11	12:37.736	1 Lap	1:06.722	5	1:07.167
15	40	Ian MORTON	Austin A40 Farina	1360	CA	11	12:45.553	1 Lap	1:07.148	5	1:07.515

Not classified

DNF	36	David REILLY	Ford Fiesta XR2	1600	XR	1	1:22.695	DNF		0	
DNS	27	Mario FERRARI	Alfa Sprint Trofeo	1498	CA			DNS		0	
DNS	5	Michael LONGSTAFFE	MG Midget	1380	CA			DNS		0	

Margin of Victory	Avg. Speed	Best Lap Tm	Best Speed	Best Lap by
3.244	77.698	57.429	79.417	63 - John KINMOND

Clerk of the Course

Sig : Steve Burns Time :

Chief Timekeeper : Ian Sharp (SMART Timing)

Results available at www.smart-timing.co.uk and www.speedhive.com

Printed: 08/05/2022 13:46:25

Orbits



Bulletin No. _____

SMRC May race meeting**Sorted on Laps****Scottish Classic Sports & Saloon Championship****Knockhill 1.267 miles****Race 6 - 1st Race****08/05/2022 13:30****Race (12 Laps) started at 13:31:15**

Pos	No.	Name	Make/Model	CC	Class	Laps	Total Tm	Diff	Best Tm	In Lap	2nd Best
SMRC Classic S/S (A)											
1	11	Iain MITCHELL	Vauxhall Nova	1300	CA	11	12:19.272		1:04.319	6	1:04.624
2	71	Paul BOWERS	Fiat 128	1300	CA	11	12:22.575	3.303	1:05.143	5	1:05.373
3	40	Ian MORTON	Austin A40 Farina	1360	CA	11	12:45.553	26.281	1:07.148	5	1:07.515

Not classified

DNS	27	Mario FERRARI	Alfa Sprint Trofeo	1498	CA			DNS		0	
DNS	5	Michael LONGSTAFFE	MG Midget	1380	CA			DNS		0	

SMRC Classic S/S (B)

1	4	Charlie COPE	VW Golf Gti	1800	CB	12	12:08.984		59.426	4	59.562
2	91	Craig HOUSTON	Lotus Excel	2174	CB	12	12:24.795	15.811	1:00.917	9	1:01.129
3	2	Alasdair COATES	Ford Escort	2000	CB	12	12:41.527	32.543	1:02.098	2	1:02.320
4	69	Niki DICKSON	Lotus Cortina Mk1	1600	CB	11	12:21.394	1 Lap	1:02.992	7	1:03.029

SMRC Classic S/S (C)

1	173	Kenneth BROWN	TVR Griffith		CC	12	11:57.660		58.476	5	58.769
---	-----	---------------	--------------	--	----	----	-----------	--	--------	---	--------

SMRC Classic S/S (D)

1	73	Elliot PATERSON	Morgan 8	3500	CD	12	12:02.426		59.100	4	59.145
2	64	Adam KINMOND	Rover Vitesse		CD	12	12:39.456	37.030	1:02.159	4	1:02.282

SMRC Classic S/S (E)

1	63	John KINMOND	Rover 3500	3500	CE	12	11:44.399		57.429	2	57.773
2	78	Andrew GRAHAM	Triumph TR8	3900	CE	12	11:47.643	3.244	58.174	5	58.309
3	13	Alastair BAPTIE	MGB GT V8	3500	CE	12	11:58.212	13.813	57.882	5	58.073
4	51	Jimmy CROW	MGB GT V8	3500	CE	12	12:22.913	38.514	1:00.773	10	1:01.020

SMRC Ford Fiesta

1	66	Duncan O'NEILL	Ford Fiesta XR2	1600	XR	11	12:37.736		1:06.722	5	1:07.167
---	----	----------------	-----------------	------	----	----	-----------	--	----------	---	----------

Not classified

DNF	36	David REILLY	Ford Fiesta XR2	1600	XR	1	1:22.695	DNF		0	
-----	----	--------------	-----------------	------	----	---	----------	-----	--	---	--

Margin of Victory	Avg. Speed	Best Lap Tm	Best Speed	Best Lap by
3.244	77.698	57.429	79.417	63 - John KINMOND

Clerk of the Course

Sig : Steve Burns Time :

Chief Timekeeper : Ian Sharp (SMART Timing)

Results available at www.smart-timing.co.uk and www.speedhive.com

Printed: 08/05/2022 13:50:28

Orbits



SMRC May race meeting

Scottish Classic Sports & Saloon Championship

Knockhill 1.267 miles

Race 6 - 1st Race

08/05/2022 13:30

Race (12 Laps) started at 13:31:15

Lap	Time of Day	Lap Tm	S1	S2	S3	S2Spd	SFSpd
(63) John KINMOND							
1	13:32:15.997			21.890	17.293	113.7	102.6
2	13:33:13.426	57.429	18.657	21.690	17.082	113.7	102.3
3	13:34:12.166	58.740	19.526	21.935	17.279	112.6	102.0
4	13:35:10.006	57.840	18.797	21.687	17.356	112.2	102.5
5	13:36:07.779	57.773	18.776	21.916	17.081	111.8	102.6
6	13:37:05.918	58.139	18.829	21.980	17.330	111.7	103.9
7	13:38:04.438	58.520	19.227	22.293	17.000	111.8	104.9
8	13:39:02.930	58.492	19.086	22.104	17.302	113.0	102.8
9	13:40:01.717	58.787	18.968	22.258	17.561	112.2	101.2
10	13:41:00.665	58.948	19.286	22.279	17.383	112.8	102.1
11	13:41:59.307	58.642	19.078	21.994	17.570	111.8	101.5
12	13:42:59.533	1:00.226	19.117	22.578	18.531	112.2	97.3

(78) Andrew GRAHAM							
1	13:32:17.324				17.285	114.3	102.5
2	13:33:15.874	58.550			17.201	113.9	102.3
3	13:34:14.431	58.557			17.241	113.5	102.0
4	13:35:13.013	58.582			17.138	113.7	102.1
5	13:36:11.187	58.174			17.032	113.9	102.6
6	13:37:09.496	58.309			17.220	113.9	102.6
7	13:38:08.989	59.493			17.414	114.3	102.3
8	13:39:07.561	58.572			17.077	113.2	102.6
9	13:40:06.312	58.751			17.399	113.4	102.0
10	13:41:05.290	58.978			17.199	112.8	102.3
11	13:42:04.057	58.767			17.391	113.0	101.7
12	13:43:02.777	58.720			17.491	113.5	101.7

(173) Kenneth BROWN							
1	13:32:20.771			23.116	17.773	106.2	97.0
2	13:33:21.383	1:00.612	20.485	22.762	17.365	110.0	95.3
3	13:34:20.586	59.203	19.747	22.089	17.367	111.1	96.4
4	13:35:19.355	58.769	19.474	22.061	17.234	110.9	98.1
5	13:36:17.831	58.476	19.304	21.856	17.316	110.0	96.7
6	13:37:16.670	58.839			17.416	110.2	98.8
7	13:38:16.069	59.399			17.228	110.2	96.4
8	13:39:15.281	59.212	19.962	22.124	17.126	109.5	94.9
9	13:40:14.507	59.226	19.613	22.417	17.196	109.8	94.0
10	13:41:13.867	59.360	19.497	22.553	17.310	109.5	94.9
11	13:42:13.043	59.176	19.339	22.250	17.587	107.9	93.7
12	13:43:12.794	59.751	19.675	22.579	17.497	109.3	93.9

(13) Alastair BAPTIE							
1	13:32:27.333			24.047	17.452	101.5	95.2
2	13:33:26.908	59.575	19.307	22.404	17.864	96.6	95.3
3	13:34:26.250	59.342	19.455	22.001	17.886	104.4	90.2
4	13:35:25.788	59.538	19.008	23.002	17.528	102.0	93.7
5	13:36:23.670	57.882	18.882	21.554	17.446	103.6	93.1
6	13:37:22.528	58.858	19.180	22.110	17.568	102.0	91.2
7	13:38:20.601	58.073	18.950	21.721	17.402	104.2	94.0
8	13:39:19.042	58.441	18.886	22.206	17.349	104.9	93.2
9	13:40:17.513	58.471	19.009	21.912	17.550	103.6	93.3
10	13:41:16.901	59.388	19.750	21.946	17.692	104.9	92.6
11	13:42:15.095	58.194	19.022	21.781	17.391	103.9	94.7
12	13:43:13.346	58.251	18.818	21.733	17.700	106.7	93.9

(73) Elliot PATERSON							
1	13:32:19.939			22.747	18.108	102.5	90.4
2	13:33:19.356	59.417	19.628	22.086	17.703	102.8	90.8
3	13:34:18.854	59.498	19.744	22.084	17.670	102.5	90.6
4	13:35:17.954	59.100	19.253	22.157	17.690	102.8	91.4
5	13:36:17.099	59.145	19.332	22.148	17.665	102.1	91.9
6	13:37:16.805	59.706	19.183	22.288	18.235	101.8	89.1
7	13:38:17.379	1:00.574	20.265	22.583	17.726	103.1	91.8
8	13:39:17.206	59.827	19.672	22.494	17.661	103.1	91.6
9	13:40:16.869	59.663	19.383	22.326	17.954	103.4	91.1
10	13:41:17.212	1:00.343	20.139	22.116	18.088	101.4	89.0
11	13:42:17.193	59.981	19.733	22.267	17.981	102.9	90.3
12	13:43:17.560	1:00.367	19.916	22.472	17.979	102.3	89.4

(4) Charlie COPE							
1	13:32:20.187				17.902	100.9	90.2
2	13:33:19.983	59.796			17.731	100.8	90.4

3	13:34:19.545	59.562			17.731	100.3	89.7
4	13:35:18.971	59.426			17.756	100.3	90.1
5	13:36:19.519	1:00.548			17.809	99.6	89.1
6	13:37:19.617	1:00.098			17.830	99.0	90.1
7	13:38:19.264	59.647			17.871	99.4	90.1
8	13:39:19.821	1:00.557	19.517	22.963	18.077	98.7	88.8
9	13:40:21.246	1:01.425			18.232	93.2	87.4
10	13:41:22.298	1:01.052			17.977	98.8	87.8
11	13:42:23.010	1:00.712			18.444	97.7	87.3
12	13:43:24.118	1:01.108			18.549	95.5	85.3

(51) Jimmy CROW							
1	13:32:20.459				18.595	99.6	92.1
2	13:33:22.556	1:02.097	21.226	23.285	17.586	102.0	92.4
3	13:34:25.125	1:02.569	20.877	23.746	17.946	100.6	91.9
4	13:35:26.526	1:01.401			18.281	99.9	92.6
5	13:36:28.133	1:01.607		23.306	18.250	100.5	91.7
6	13:37:29.776	1:01.643			18.352	99.9	92.1
7	13:38:31.072	1:01.296			18.134	100.5	91.7
8	13:39:32.774	1:01.702	20.217	23.437	18.048	99.7	92.1
9	13:40:33.794	1:01.020	19.872	23.024	18.124	100.8	92.9
10	13:41:34.567	1:00.773	20.187	22.746	17.840	101.4	90.6
11	13:42:36.121	1:01.554	20.049	23.178	18.327	100.3	91.2
12	13:43:38.047	1:01.926	19.905	23.554	18.467	100.8	86.5

(91) Craig HOUSTON							
1	13:32:22.795				19.179	96.6	85.3
2	13:33:24.737	1:01.942			19.288	96.1	79.8
3	13:34:26.533	1:01.796			18.899	95.6	83.2
4	13:35:27.662	1:01.129			18.744	95.3	84.0
5	13:36:29.274	1:01.612			18.808	93.5	84.8
6	13:37:30.446	1:01.172			18.611	95.6	84.3
7	13:38:32.051	1:01.605			18.680	95.3	85.2
8	13:39:33.915	1:01.864	19.975	23.148	18.741	95.1	85.5
9	13:40:34.832	1:00.917			18.673	96.6	84.8
10	13:41:37.178	1:02.346			18.929	94.8	84.5
11	13:42:38.797	1:01.619			18.616	95.1	84.0
12	13:43:39.929	1:01.132			18.815	96.0	82.8

(64) Adam KINMOND							
1	13:32:25.164				18.986	99.1	88.9
2	13:33:28.048	1:02.884			19.162	93.7	85.2
3	13:34:30.850	1:02.802			18.704	98.8	84.8
4	13:35:33.009	1:02.159			18.683	99.3	87.4
5	13:36:35.291	1:02.282			18.772	100.2	91.8
6	13:37:37.673	1:02.382			18.574	100.2	91.7
7	13:38:40.148	1:02.475			18.728	100.3	91.3
8	13:39:42.486	1:02.338			18.783	100.9	89.2
9	13:40:46.356	1:03.870			19.359	98.3	87.6
10	13:41:49.007	1:02.651			18.565	97.8	87.2
11	13:42:51.814	1:02.807			18.851	98.1	88.5
12	13:43:54.590	1:02.776			18.525	99.6	86.0

(2) Alasdair COATES							
1	13:32:24.454				23.606	19.010	97.1
2	13:33:26.552	1:02.098	20.145	23.295	18.658	100.6	88.2
3	13:34:29.798	1:03.246	20.982	23.416	18.848	100.9	88.4
4	1						



Bulletin No. _____

SMRC May race meeting

Scottish Classic Sports & Saloon Championship

Knockhill 1.267 miles

Race 6 - 1st Race

08/05/2022 13:30

Race (12 Laps) started at 13:31:15

Lap	Time of Day	Lap Tm	S1	S2	S3	S2Spd	SFSpd
7	13:39:09.873	1:06.259	21.858	25.081	19.320	88.4	80.8
8	13:40:15.836	1:05.963	21.297	25.054	19.612	88.1	80.1
9	13:41:23.208	1:07.372	22.794	24.925	19.653	88.5	80.7
10	13:42:29.023	1:05.815	21.683	24.838	19.294	88.9	79.6
11	13:43:34.406	1:05.383	21.360	24.526	19.497	89.4	78.7

(69) Niki DICKSON

1	13:32:26.947			24.710	18.969	94.1	84.9
2	13:33:31.074	1:04.127	21.244	23.913	18.970	94.1	84.0
3	13:34:34.727	1:03.653	20.946	23.918	18.789	94.4	85.4
4	13:35:37.892	1:03.165	20.702	23.761	18.702	94.3	85.7
5	13:36:40.921	1:03.029	20.749	23.669	18.611	93.6	85.6
6	13:37:44.127	1:03.206	20.807	23.529	18.870	94.4	85.4
7	13:38:47.119	1:02.992	20.717	23.511	18.764	94.5	84.7
8	13:39:52.620	1:05.501	22.335	23.585	19.581	94.7	66.2
9	13:41:03.496	1:10.876	25.103	23.605	22.168	93.9	40.7
10	13:42:25.089	1:21.593	26.315	28.904	26.374	33.6	73.7
11	13:43:36.528	1:11.439	22.280	25.513	23.646	65.2	84.9

(71) Paul BOWERS

1	13:32:31.015				19.652	89.4	79.0
2	13:33:39.076	1:08.061			19.470	89.6	79.5
3	13:34:46.378	1:07.302			19.347	90.2	79.2
4	13:35:53.083	1:06.705	22.234	25.314	19.157	89.8	80.7
5	13:36:58.226	1:05.143			19.119	90.1	80.4
6	13:38:03.599	1:05.373			19.537	90.2	81.0
7	13:39:11.474	1:07.875	22.794	25.700	19.381	90.3	80.4
8	13:40:18.651	1:07.177			19.876	91.6	81.0
9	13:41:24.911	1:06.260			19.536	91.9	77.8
10	13:42:30.907	1:05.996			19.383	91.2	80.9
11	13:43:37.709	1:06.802			19.631	90.6	79.7

(66) Duncan O'NEILL

1	13:32:29.983			25.495	20.709	82.7	71.8
2	13:33:40.804	1:10.821	24.677	25.886	20.258	83.1	72.0
3	13:34:48.677	1:07.873	21.887	25.362	20.624	83.7	70.0
4	13:35:55.844	1:07.167	22.042	24.714	20.411	82.3	72.9
5	13:37:02.566	1:06.722	21.709	24.652	20.361	83.2	71.8
6	13:38:11.300	1:08.734	22.714	25.131	20.889	83.9	72.0
7	13:39:19.706	1:08.406	21.959	25.382	21.065	80.8	71.8
8	13:40:27.595	1:07.889	22.469	24.948	20.472	84.9	71.7
9	13:41:36.763	1:09.168	22.376	25.195	21.597	84.3	72.7
10	13:42:44.787	1:08.024	22.371	25.184	20.469	82.2	71.2
11	13:43:52.870	1:08.083	22.391	25.224	20.468	82.0	71.5

(40) Ian MORTON

1	13:32:32.030			26.373	19.995	84.6	76.0
2	13:33:41.448	1:09.418	23.100	26.269	20.049	84.3	76.4
3	13:34:51.000	1:09.552	23.231	25.966	20.355	84.5	76.7
4	13:35:58.515	1:07.515	22.126	25.376	20.013	83.7	76.4
5	13:37:05.663	1:07.148	21.993	25.271	19.884	84.4	76.6
6	13:38:13.307	1:07.644	22.390	25.366	19.888	85.6	77.6
7	13:39:23.915	1:10.608	23.770	26.463	20.375	85.6	75.5
8	13:40:32.053	1:08.138	22.485	25.429	20.224	84.2	76.5
9	13:41:42.232	1:10.179	24.256	25.845	20.078	83.5	76.2
10	13:42:50.117	1:07.885	22.216	25.441	20.228	84.5	75.8
11	13:44:00.687	1:10.570	24.423	25.713	20.434	83.6	75.9

(36) David REILLY

1	13:32:37.829				23.474	78.2	33.1
---	--------------	--	--	--	---------------	-------------	-------------

Clerk of the Course
Sig : Steve Burns Time :
Chief Timekeeper : Ian Sharp (SMART Timing)
Results available at www.smart-timing.co.uk and www.speedhive.com
Printed: 08/05/2022 13:48:29





Bulletin No. _____

SMRC May race meeting

Lapchart

Scottish Classic Sports & Saloon Championship

Knockhill 1.267 miles

Race 6 - 1st Race

08/05/2022 13:30

Race (12 Laps) started at 13:31:15



Competitors	Laps											
	1	2	3	4	5	6	7	8	9	10	11	12
John KINMOND (63)	1	63	63	63	63	63	63	63	63	63	63	63
Andrew GRAHAM (78)	2	78	78	78	78	78	78	78	78	78	78	78
Elliot PATERSON (73)	3	73	73	73	73	73	173	173	173	173	173	173
Charlie COPE (4)	4	4	4	4	173	73	73	73	73	13	13	13
Jimmy CROW (51)	5	51	173	173	173	4	4	4	13	13	73	73
Kenneth BROWN (173)	6	173	51	51	13	13	13	13	4	4	4	4
Craig HOUSTON (91)	7	91	91	13	51	51	51	51	51	51	51	51
Alasdair COATES (2)	8	2	2	91	91	91	91	91	91	91	91	91
Adam KINMOND (64)	9	64	13	2	2	2	2	2	64	64	64	64
Niki DICKSON (69)	10	69	64	64	64	64	64	2	2	2	2	2
Alastair BAPTIE (13)	11	13	69	69	69	69	69	69	69	69	11	
Duncan O'NEILL (66)	12	66	71	71	71	71	71	11	11	11	11	69
Paul BOWERS (71)	13	71	66	66	11	11	11	71	71	71	71	71
Ian MORTON (40)	14	40	40	11	66	66	66	66	66	66	66	66
David REILLY (36)	15	36	11	40	40	40	40	40	40	40	40	
Iain MITCHELL (11)	16	11										
-	17											
-	18											

Clerk of the Course
Sig : Steve Burns Time :
Chief Timekeeper : Ian Sharp (SMART Timing)
Results available at www.smart-timing.co.uk and www.speedhive.com
Printed: 08/05/2022 13:49:23



Orbits



Bulletin No. _____

SMRC May race meeting

Scottish Classic Sports & Saloon Championship

Knockhill 1.267 miles

Race 12 - 2nd Race

08/05/2022 16:15

Race (12 Laps)

POLE POSITION

2	78 Andrew GRAHAM
4	13 Alastair BAPTIE
6	4 Charlie COPE
8	91 Craig HOUSTON
10	2 Alasdair COATES
12	69 Niki DICKSON
14	66 Duncan O'NEILL
16	36 David REILLY
18	5 Michael LONGSTAFFE

1	63 John KINMOND
3	173 Kenneth BROWN
5	73 Elliot PATERSON
7	51 Jimmy CROW
9	64 Adam KINMOND
11	11 Iain MITCHELL
13	71 Paul BOWERS
15	40 Ian MORTON
17	27 Mario FERRARI

1
2
3
4
5
6
7
8
9

Clerk of the Course

Sig : Steve Burns Time :

Chief Timekeeper : Ian Sharp (SMART Timing)

Results available at www.smart-timing.co.uk and www.speedhive.com

Printed: 08/05/2022 13:47:45

Orbits



SMRC May race meeting
Sorted on Laps
Scottish Mini Cooper / Mini Cooper S Cup
Knockhill 1.267 miles
Race 7 - 2nd Race - AMENDED RESULT
08/05/2022 13:55
Race (12 Laps) started at 13:54:03

Pos	No.	Name	Make/Model	CC	Class	Laps	Total Tm	Diff	Best Tm	In Lap	2nd Best
1	70	Oliver MORTIMER	Mini Cooper R53	1600	Gues	12	11:52.624		58.424	3	58.437
2	95	Craig BLAKE	Mini Cooper R53	1600	R53	12	11:53.882	1.258	58.315	2	58.348
3	97	Jamie BLAKE	Mini Cooper R53	1600	R53	12	11:54.352	1.728	58.657	6	58.772
4	5	Andrew LAMONT	Mini Cooper R53	1600	R53	12	12:00.808	8.184	59.268	2	59.268
5	19	Christopher WATT	Mini Cooper R53	1600	R53	12	12:24.896	32.272	1:01.062	4	1:01.169
6	1	Michael WEDDELL	Mini Cooper	1600	SM	12	12:48.776	56.152	1:02.373	3	1:02.554
7	65	Jack IRVINE	Mini Cooper	1600	SMN	12	12:49.413	56.789	1:02.617	3	1:02.620
8	25	Chad LITTLE	Mini Cooper	1600	SM	12	12:52.476	59.852	1:03.188	3	1:03.194
9	23	Ian MUNRO	Mini Cooper	1600	SM	12	12:52.650	1:00.026	1:02.864	3	1:03.136
10	111	Neil HOSE	Mini Cooper	1600	SM	12	12:55.984	1:03.360	1:02.641	4	1:02.688
11	22	Finn MACHE	Mini Cooper	1600	SMN	12	12:58.202	1:05.578	1:03.284	3	1:03.577
12	30	Gordon LONG	Mini Cooper	1600	SM	12	12:58.805	1:06.181	1:02.929	8	1:03.070
13	18	Daniel PATTERSON	Mini Cooper	1600	SM	12	12:59.674	1:07.050	1:03.238	7	1:03.421
14	17	Chris COCKBURN	Mini Cooper	1600	SM	11	11:57.851	1 Lap	1:03.696	7	1:03.993
15	333	Ewan ROBERTSON	Mini Cooper	1600	SMN	11	12:02.526	1 Lap	1:04.425	6	1:04.597
16	50	Andrew BELL	Mini Cooper	1600	SM	11	12:05.008	1 Lap	1:04.271	6	1:04.678
17	28	David TAYLOR	Mini Cooper	1600	SM	11	12:05.520	1 Lap	1:04.414	8	1:04.740
18	76	Jamie BROWN	Mini Cooper	1600	SMN	11	12:05.598	1 Lap	1:04.158	7	1:04.515

Not classified

DQ	94	Ryan SMITH	Mini Cooper	1600	SM	12	12:53.651	DQ	1:02.860	3	1:03.532
----	----	------------	-------------	------	----	----	-----------	----	----------	---	----------

Announcements

AMENDED RESULT 14:56 - Car No.94 Disqualified - Technical infringement

AMENDED RESULT - Car No.23 Re-Classified - Administration error

Margin of Victory	Avg. Speed	Best Lap Tm	Best Speed	Best Lap by
1.258	76.801	58.315	78.210	95 - Craig BLAKE

Clerk of the Course

Sig : Steve Burns Time :

Chief Timekeeper : Ian Sharp (SMART Timing)

 Results available at www.smart-timing.co.uk and www.speedhive.com

Printed: 08/05/2022 15:43:27

Orbits


SMRC May race meeting

Scottish Mini Cooper / Mini Cooper S Cup

Knockhill 1.267 miles

Race 7 - 2nd Race - AMENDED RESULT

08/05/2022 13:55

Race (12 Laps) started at 13:54:03

Lap	Time of Day	Lap Tm	S1	S2	S3	S2Spd	SFSpd
(70) Oliver MORTIMER							
1	13:55:05.124				17.831	96.4	86.7
2	13:56:03.561	58.437			17.751	95.7	85.9
3	13:57:01.985	58.424			17.763	96.3	86.0
4	13:58:00.443	58.458			17.838	95.9	85.7
5	13:58:59.150	58.707			17.807	96.0	85.9
6	13:59:58.287	59.137			18.148	95.9	85.9
7	14:00:58.238	59.951			18.313	94.8	84.2
8	14:01:57.840	59.602			18.015	95.5	84.9
9	14:02:57.401	59.561			18.430	96.1	83.8
10	14:03:56.842	59.441			18.121	96.0	84.4
11	14:04:56.702	59.860			18.539	95.5	83.8
12	14:05:56.040	59.338			18.262	95.9	84.4

Lap	Time of Day	Lap Tm	S1	S2	S3	S2Spd	SFSpd
(95) Craig BLAKE							
1	13:55:06.343			22.062	17.556	97.7	86.6
2	13:56:04.658	58.315	19.024	21.702	17.589	98.0	86.9
3	13:57:03.006	58.348	18.934	21.735	17.679	97.7	86.1
4	13:58:01.364	58.358	18.969	21.752	17.637	97.5	86.5
5	13:58:59.715	58.351	18.828	21.622	17.901	97.7	86.5
6	13:59:58.429	58.714	18.832	21.802	18.080	96.8	86.6
7	14:00:58.286	59.857	19.035	22.469	18.353	92.8	87.2
8	14:01:58.164	59.878	19.727	22.208	17.943	97.3	86.8
9	14:02:57.332	59.168	19.078	21.872	18.218	97.8	86.0
10	14:03:57.191	59.859	19.825	21.908	18.126	97.3	85.7
11	14:04:57.411	1:00.220	19.231	21.876	19.113	96.8	78.7
12	14:05:57.298	59.887	19.752	22.043	18.092	97.5	84.5

Lap	Time of Day	Lap Tm	S1	S2	S3	S2Spd	SFSpd
(97) Jamie BLAKE							
1	13:55:05.515			22.055	17.723	98.3	87.2
2	13:56:04.287	58.772			17.768	97.1	85.7
3	13:57:03.199	58.912			18.045	97.5	85.6
4	13:58:02.938	59.739	19.107	22.757	17.875	94.0	85.7
5	13:59:01.862	58.924			17.793	96.8	85.7
6	14:00:00.519	58.657		21.900	17.834	97.7	85.8
7	14:00:59.480	58.961			17.856	96.7	86.6
8	14:01:58.677	59.197	19.042	22.021	18.134	96.0	86.1
9	14:02:57.743	59.066			17.855	96.4	86.3
10	14:03:57.523	59.780		22.129	18.010	96.4	86.1
11	14:04:57.757	1:00.234			18.008	92.8	86.1
12	14:05:57.768	1:00.011			17.919	96.4	85.4

Lap	Time of Day	Lap Tm	S1	S2	S3	S2Spd	SFSpd
(5) Andrew LAMONT							
1	13:55:07.290			22.368	18.007	97.0	84.5
2	13:56:06.558	59.268			17.875	95.6	83.7
3	13:57:05.826	59.268	19.301	22.087	17.880	95.5	83.2
4	13:58:05.349	59.523			17.981	95.6	83.3
5	13:59:04.710	59.361			18.014	95.6	83.1
6	14:00:04.491	59.781	19.361	22.300	18.120	94.9	83.3
7	14:01:04.112	59.621			18.126	95.3	83.4
8	14:02:03.929	59.817			18.165	94.8	82.5
9	14:03:03.913	59.984			18.229	95.2	82.7
10	14:04:03.917	1:00.004			18.276	94.8	82.1
11	14:05:03.693	59.776	19.395	22.170	18.211	94.9	83.1
12	14:06:04.224	1:00.531			18.223	94.4	83.1

Lap	Time of Day	Lap Tm	S1	S2	S3	S2Spd	SFSpd
(19) Christopher WATT							
1	13:55:10.767			23.863	18.668	94.0	80.9
2	13:56:13.544	1:02.777	20.944	23.336	18.497	92.9	81.1
3	13:57:15.606	1:02.062	20.377	23.091	18.594	91.3	80.8
4	13:58:16.668	1:01.062	20.022	22.708	18.332	93.5	81.7
5	13:59:18.027	1:01.359	20.048	22.920	18.391	94.3	81.5
6	14:00:19.560	1:01.533	20.033	23.054	18.446	93.1	81.1
7	14:01:20.729	1:01.169	19.865	22.900	18.404	91.4	81.0
8	14:02:22.206	1:01.477	19.926	23.072	18.479	91.4	80.6
9	14:03:23.493	1:01.287	19.902	22.897	18.488	91.4	80.7
10	14:04:25.431	1:01.938	20.113	23.226	18.599	92.1	79.9
11	14:05:26.900	1:01.469	20.125	22.923	18.421	92.1	81.1
12	14:06:28.312	1:01.412	20.026	22.820	18.566	92.3	80.8

Lap	Time of Day	Lap Tm	S1	S2	S3	S2Spd	SFSpd
(1) Michael WEDDELL							
1	13:55:14.427				20.216		72.8
2	13:56:18.656	1:04.229			19.483	85.5	75.6

Lap	Time of Day	Lap Tm	S1	S2	S3	S2Spd	SFSpd
3	13:57:21.029	1:02.573			19.290	86.6	75.7
4	13:58:23.987	1:02.958			19.255	87.0	76.7
5	13:59:27.352	1:03.365			19.662	87.0	75.3
6	14:00:31.162	1:03.810			20.052	84.9	74.4
7	14:01:35.670	1:04.508			20.382	86.4	75.2
8	14:02:39.749	1:04.079			19.846	86.4	77.0
9	14:03:44.253	1:04.504			19.609	86.4	75.2
10	14:04:46.886	1:02.633			19.381	85.9	75.8
11	14:05:49.638	1:02.752			19.359	86.4	75.9
12	14:06:52.192	1:02.554			19.346	86.5	74.9

Lap	Time of Day	Lap Tm	S1	S2	S3	S2Spd	SFSpd
(65) Jack IRVINE							
1	13:55:12.893				19.431	86.6	76.9
2	13:56:16.798	1:03.905			19.353	88.1	77.0
3	13:57:19.415	1:02.617			19.341	88.0	76.6
4	13:58:24.330	1:04.915			19.428	87.2	76.5
5	13:59:27.715	1:03.385	20.384	23.625	19.376	85.7	77.5
6	14:00:31.118	1:03.403			19.521	86.6	75.0
7	14:01:35.246	1:04.128			19.778	85.1	76.2
8	14:02:39.633	1:04.387			19.884	86.8	75.8
9	14:03:44.523	1:04.890			19.704	86.3	76.0
10	14:04:47.511	1:02.988			19.314	86.5	76.3
11	14:05:50.209	1:02.698			19.296	86.6	76.2
12	14:06:52.829	1:02.620			19.270	86.1	76.4

Lap	Time of Day	Lap Tm	S1	S2	S3	S2Spd	SFSpd
(25) Chad LITTLE							
1	13:55:12.433				19.584	85.9	75.7
2	13:56:15.627	1:03.194			19.271	85.6	75.7
3	13:57:18.815	1:03.188			19.350	85.5	75.8
4	13:58:22.726	1:03.911			19.310	85.8	75.9
5	13:59:26.884	1:04.158			19.574	85.8	75.7
6	14:00:30.777	1:03.893			19.636	84.3	76.1
7	14:01:34.979	1:04.202			19.881	85.5	75.9
8	14:02:39.305	1:04.326			19.672	86.3	76.3
9	14:03:44.730	1:05.425			19.806	84.8	76.3
10	14:04:48.778	1:04.048			19.609	86.8	76.2
11	14:05:52.573	1:03.795			19.394	85.5	76.1
12	14:06:55.892	1:03.319			19.350	85.2	76.3

Lap	Time of Day	Lap Tm	S1	S2	S3	S2Spd	SFSpd
(23) Ian MUNRO							
1	13:55:13.175				23.680	19.483	85.9
2	13:56:16.311	1:03.136	20.580	23.356	19.200	85.9	76.0
3	13:57:19.175	1:02.864	20.354	23.193	19.317	86.8	76.2
4	13:58:23.128	1:03.953	21.156	23.368	19.429	86.3	75.9
5	13:59:27.280	1:04.152	20.937	23.413	19.802	86.5	75.7
6	14:00:31.819	1:04.539	21.598	23.286	19.655	86.3	74.7
7	14:01:35.877	1:04.058	20.534	23.440	20.084	85.5	76.2
8	14:02:40.504	1:04.627	21.272	24.023	19.332	87.6	76.3
9	14:03:45.632	1:05.128	21.123	23.955	20.050	84.4	75.1
10	14:04:49.792	1:04.160	21.309	23.438	19.413	85.7	76.3
11	14:05:54.647	1:04.855	20.589	23.930	20.336	84.2	74.6
12	14:07:08.800	1:14.153	28.46				

SMRC May race meeting
Scottish Mini Cooper / Mini Cooper S Cup
Knockhill 1.267 miles
Race 7 - 2nd Race - AMENDED RESULT
08/05/2022 13:55
Race (12 Laps) started at 13:54:03

Lap	Time of Day	Lap Tm	S1	S2	S3	S2Spd	SFSpd
7	14:01:37.112	1:03.812	20.485	23.655	19.672	84.3	74.6
8	14:02:41.601	1:04.489			19.818	84.9	75.1
9	14:03:45.609	1:04.008		23.673	19.780	85.1	74.2
10	14:04:51.014	1:05.405	21.685	23.765	19.955	84.4	74.2
11	14:05:55.010	1:03.996	20.477	23.548	19.971	85.3	75.0
12	14:07:01.618	1:06.608	22.647	24.169	19.792	84.8	74.0

Lap	Time of Day	Lap Tm	S1	S2	S3	S2Spd	SFSpd
(28) David TAYLOR							
1	13:55:17.812			24.754	19.892	85.9	74.7
2	13:56:23.382	1:05.570	21.141	24.830	19.599	83.7	75.3
3	13:57:28.389	1:05.007	20.902	24.088	20.017	85.4	74.2
4	13:58:33.611	1:05.222	21.135	24.355	19.732	84.6	76.0
5	13:59:38.699	1:05.088	21.072	24.053	19.963	84.4	75.1
6	14:00:44.268	1:05.569	21.869	23.610	20.090	85.5	72.2
7	14:01:49.173	1:04.905	20.992	23.851	20.062	84.9	74.2
8	14:02:53.587	1:04.414	20.806	23.892	19.716	84.0	75.0
9	14:03:58.327	1:04.740	20.771	23.709	20.260	84.9	74.0
10	14:05:03.147	1:04.820	20.866	23.713	20.241	85.8	73.8
11	14:06:08.936	1:05.789	21.737	24.043	20.009	84.4	74.2

Lap	Time of Day	Lap Tm	S1	S2	S3	S2Spd	SFSpd
(30) Gordon LONG							
1	13:55:16.013			24.137	19.324	86.6	78.1
2	13:56:19.715	1:03.702			19.401	86.4	76.3
3	13:57:24.986	1:05.271	19.275		87.2	75.7	
4	13:58:30.019	1:05.033	19.643		85.8	75.7	
5	13:59:33.336	1:03.317			19.269	87.5	77.9
6	14:00:36.406	1:03.070		19.153	87.5	77.0	
7	14:01:39.558	1:03.152		19.164	86.7	77.5	
8	14:02:42.487	1:02.929		19.227	87.7	77.8	
9	14:03:45.829	1:03.342		19.283	87.7	76.1	
10	14:04:50.609	1:04.780		19.384	86.8	77.0	
11	14:05:54.652	1:04.043		19.930	87.6	77.0	
12	14:07:02.221	1:07.569		20.573	84.7	72.1	

Lap	Time of Day	Lap Tm	S1	S2	S3	S2Spd	SFSpd
(76) Jamie BROWN							
1	13:55:17.531				19.723	85.3	75.8
2	13:56:22.766	1:05.235			19.430	84.8	73.7
3	13:57:28.005	1:05.239			19.818	85.4	75.6
4	13:58:33.817	1:05.812			20.084	84.8	75.0
5	13:59:38.927	1:05.110			19.820	85.1	73.9
6	14:00:43.815	1:04.888			19.771	86.3	74.6
7	14:01:47.973	1:04.158			19.402	85.1	75.3
8	14:02:52.488	1:04.515			19.461		75.1
9	14:03:57.184	1:04.696			19.706	85.1	73.5
10	14:05:03.130	1:05.946			20.271		75.7
11	14:06:09.014	1:05.884			20.321	85.3	73.2

Lap	Time of Day	Lap Tm	S1	S2	S3	S2Spd	SFSpd
(18) Daniel PATTERSON							
1	13:55:15.451			23.787	20.497	85.2	74.0
2	13:56:19.788	1:04.337	20.714	23.893	19.730	85.2	74.1
3	13:57:25.054	1:05.266	21.751	23.522	19.993	84.6	73.7
4	13:58:30.314	1:05.260	21.355	23.669	20.236	84.8	74.1
5	13:59:34.476	1:04.162	20.809	23.479	19.874	85.2	74.6
6	14:00:38.257	1:03.781			19.625	83.6	74.4
7	14:01:41.495	1:03.238		23.229	19.576	84.2	74.4
8	14:02:44.916	1:03.421	20.642	23.237	19.542	84.5	74.6
9	14:03:48.499	1:03.583			19.773	84.8	73.7
10	14:04:52.272	1:03.773		23.447	19.660	83.4	74.5
11	14:05:55.987	1:03.715			19.586	84.7	74.7
12	14:07:03.090	1:07.103	22.741	24.157	20.205	83.9	71.1

Lap	Time of Day	Lap Tm	S1	S2	S3	S2Spd	SFSpd	
(94) Ryan SMITH								
1	13:55:13.505				23.508	19.473	86.4	76.5
2	13:56:17.037	1:03.532	20.587	23.644	19.301	87.0	76.3	
3	13:57:19.897	1:02.860	20.373	23.120	19.367	86.8	76.0	
4	13:58:23.575	1:03.678	20.731	23.632	19.315	86.7	76.5	
5	13:59:27.958	1:04.383	20.936	23.938	19.509	86.4	77.2	
6	14:00:32.490	1:04.532			20.618	86.6	71.5	
7	14:01:36.297	1:03.807			19.743	87.7	75.7	
8	14:02:40.967	1:04.670			19.640	87.3	75.9	
9	14:03:45.253	1:04.286			19.648	87.2	76.3	
10	14:04:49.185	1:03.932			19.530	87.0	76.6	
11	14:05:53.304	1:04.119			19.545	85.3	76.0	
12	14:06:57.067	1:03.763			19.515	85.7	76.2	

Lap	Time of Day	Lap Tm	S1	S2	S3	S2Spd	SFSpd
(17) Chris COCKBURN							
1	13:55:14.988			24.141	19.659	85.5	74.6
2	13:56:19.593	1:04.605	20.973	23.863	19.769	85.3	74.2
3	13:57:24.822	1:05.229	21.162	24.060	20.007	82.7	75.2
4	13:58:29.901	1:05.079			19.961	85.3	75.3
5	13:59:34.389	1:04.488			19.981	85.8	73.4
6	14:00:38.865	1:04.476			19.630	84.9	74.7
7	14:01:42.561	1:03.696	20.546	23.516	19.634	84.3	74.7
8	14:02:46.554	1:03.993	20.663	23.687	19.643	84.5	74.6
9	14:03:50.989	1:04.435			19.821	84.6	74.1
10	14:04:55.498	1:04.509		23.754	19.837	84.0	75.1
11	14:06:01.267	1:05.769	21.431	24.646	19.692	84.3	74.7

Lap	Time of Day	Lap Tm	S1	S2	S3	S2Spd	SFSpd
(333) Ewan ROBERTSON							
1	13:55:17.297			25.009	20.189	85.4	76.0
2	13:56:22.423	1:05.126	20.881	24.110	20.135	86.4	74.6
3	13:57:27.234	1:04.811	21.187	23.972	19.652	86.9	76.6
4	13:58:32.703	1:05.469	21.805	24.060	19.604	85.7	75.5
5	13:59:37.300	1:04.597	21.171	23.809	19.617	84.8	75.8
6	14:00:41.725	1:04.425	20.581	24.121	19.723	84.9	75.3
7	14:01:46.656	1:04.931	20.919	24.303	19.709	85.3	75.7
8	14:02:51.315	1:04.659	20.894	24.119	19.646	85.3	76.0
9	14:03:56.147	1:04.832	21.087	24.047	19.698	85.9	75.6
10	14:05:00.889	1:04.742	21.214	23.816	19.712	85.3	75.9
11	14:06:05.942	1:05.053	20.908	24.438	19.707	84.8	76.1

Lap	Time of Day	Lap Tm	S1	S2	S3	S2Spd	SFSpd
(50) Andrew BELL							
1	13:55:15.795			24.270	19.668	84.7	75.3
2	13:56:22.114	1:06.319	21.985	24.145	20.189	84.5	74.3
3	13:57:26.886	1:04.772	21.044	24.039	19.689	84.3	74.6
4	13:58:33.218	1:06.332	21.708	24.480	20.144	82.4	74.7
5	13:59:37.917	1:04.699	21.101	23.879	19.719	84.9	74.6
6	14:00:42.188	1:04.271	20.741	23.867	19.663	84.5	74.7
7	14:01:47.010	1:04.822	21.059	23.908	19.855	85.2	74.3
8	14:02:51.688	1:04.678	21.085	23.923	19.670	85.3	74.8
9	14:03:56.787	1:05.099	21.004	24.055	20.040	85.2	73.8
10	14:05:02.942	1:06.155	21.077	24.583	20.495	83.5	74.2
11	14:06:08.424	1:05.482	21.273	24.085	20.124	84.5	73.9

Clerk of the Course
Sig : Steve Burns Time :
Chief Timekeeper : Ian Sharp (SMART Timing)
Results available at www.smart-timing.co.uk and www.speedhive.com
Printed: 08/05/2022 15:44:03
Orbits


SMRC May race meeting
Lapchart
Scottish Mini Cooper / Mini Cooper S Cup
Knockhill 1.267 miles
Race 7 - 2nd Race
08/05/2022 13:55
Race (12 Laps) started at 13:54:03


Competitors	Laps											
	1	2	3	4	5	6	7	8	9	10	11	12
Oliver MORTIMER (70)	1	70	70	70	70	70	70	70	95	70	70	70
Jamie BLAKE (97)	2	97	97	95	95	95	95	95	70	95	95	95
Craig BLAKE (95)	3	95	95	97	97	97	97	97	97	97	97	97
Andrew LAMONT (5)	4	5	5	5	5	5	5	5	5	5	5	5
Christopher WATT (19)	5	19	19	19	19	19	19	19	19	19	19	19
Chad LITTLE (25)	6	25	25	25	25	25	25	25	1	1	1	1
Jack IRVINE (65)	7	65	23	23	23	23	65	65	65	65	65	65
Ian MUNRO (23)	8	23	65	65	94	1	1	1	1	25	25	25
Ryan SMITH (94)	9	94	94	94	1	65	23	23	111	111	111	94
Finn MACHE (22)	10	22	1	1	65	94	94	111	23	94	94	23
Michael WEDDELL (1)	11	1	22	22	22	22	111	94	94	22	23	30
Chris COCKBURN (17)	12	17	17	111	111	111	22	22	22	23	30	111
Daniel PATTERSON (18)	13	18	30	17	17	30	30	30	30	30	22	22
Andrew BELL (50)	14	50	18	30	30	17	18	18	18	18	18	23
Gordon LONG (30)	15	30	111	18	18	18	17	17	17	17	17	17
Neil HOSE (111)	16	111	50	50	333	333	333	333	333	333	333	333
Ewan ROBERTSON (333)	17	333	333	333	50	50	50	50	50	50	50	50
Jamie BROWN (76)	18	76	76	76	28	28	76	76	76	76	76	28
David TAYLOR (28)	19	28	28	28	76	76	28	28	28	28	28	76

Clerk of the Course
Sig : Steve Burns Time :
Chief Timekeeper : Ian Sharp (SMART Timing)
Results available at www.smart-timing.co.uk and www.speedhive.com
Printed: 08/05/2022 14:10:13
Orbits




Bulletin No. _____

SMRC May race meeting

Scottish Mini Cooper / Mini Cooper S Cup

Knockhill 1.267 miles

Race 131- 3rd Race - AMENDED GRID

08/05/2022 16:40

Race (9 Laps)

AMENDED GRID - Car No.23 Re-Classified

POLE POSITION

2	111 Neil HOSE
4	25 Chad LITTLE
6	1 Michael WEDDELL
8	18 Daniel PATTERSON
10	333 Ewan ROBERTSON
12	28 David TAYLOR
14	94 Ryan SMITH

1	22 Finn MACHE
3	23 Ian MUNRO
5	65 Jack IRVINE
7	30 Gordon LONG
9	17 Chris COCKBURN
11	50 Andrew BELL
13	76 Jamie BROWN

1
2
3
4
5
6
7

Clerk of the Course

Sig : Steve Burns Time :

Chief Timekeeper : Ian Sharp (SMART Timing)

Results available at www.smart-timing.co.uk and www.speedhive.com

Printed: 08/05/2022 15:42:56

Orbits



SMRC May race meeting
Sorted on Laps
Modified Ford Series
Knockhill 1.267 miles
Race 8 - 2nd Race
08/05/2022 14:30
Race (15:00 Time) started at 14:27:11

Pos	No.	Name	Make/Model	CC	Class	Laps	Total Tm	Diff	Best Tm	In Lap	2nd Best
1	95	Dave COCKELL	Ford Escort Cosworth	2200T	A	12	11:03.885		53.643	3	54.125
2	59	Jack GADD	Ford Escort MK1 RSR	2600	SB	12	11:06.855	2.970	54.145	5	54.155
3	101	Malcolm HARDING	Ford Escort Mk2 Zakspeed	2600	B+	12	11:28.186	24.301	54.661	3	55.004
4	33	Paul NEVILL	Ford Escort Mk2	2300	B+	12	11:52.895	49.010	57.268	3	57.352
5	58	Dave GADD	Ford Escort Mk1	2700	B+	11	11:09.585	1 Lap	59.228	2	59.382
6	159	Gary WAIT	Ford Sapphire Cosworth	2000T	A	11	11:14.386	1 Lap	57.477	2	57.512
7	61	David GUTHRIE	Ford Fiesta	2000	B	11	11:35.160	1 Lap	1:00.702	2	1:00.991
8	124	Alex BOAM	Ford Fiesta	1600	C	11	11:40.383	1 Lap	1:01.528	4	1:01.857
9	13	Dave BARRETT	Ford Fiesta Mk4	1600	C	11	11:42.802	1 Lap	1:01.637	11	1:02.570
10	125	Dan COWAN	Ford Fiesta ST150	2000	B	11	11:47.112	1 Lap	1:02.474	10	1:02.639
11	76	Kevan HADFIELD	Ford Puma	1700	C	11	11:57.142	1 Lap	1:03.518	5	1:03.594
12	21	Mark HADFIELD	Ford Puma	1600	C	11	11:58.109	1 Lap	1:03.984	8	1:04.121

Not classified (from pos 13)

	37	Paul DALY	Ford Focus	2000T	A	11	10:49.361	1 Lap	57.676	4	57.800
DNF	30	Richard SANDERS	Ford Fiesta ST150	2000	B	8	9:01.195	DNF	1:04.316	3	1:04.420
DNF	87	David MATTHIAS	Ford Escort Cosworth	2000T	A	6	5:44.157	DNF	55.222	5	55.746
DNF	9	Mark FREEMANTLE	Ford Escort Mk1		B	2	2:14.911	DNF	1:04.588	1	1:07.440
DNF	56	Piers GRANGE	Ford Escort Mk2	2600	B+		0.958	DNF		0	
DNS	3	Ashley SHELSWELL	Ford Sierra XR4i	3700	A			DNS		0	
DNS	57	Tony PAXMAN	Ford Escort Mk1	2000	B			DNS		0	
DNS	19	Graham WAIT	Ford Sapphire Cosworth	2000T	A			DNS		0	
DNS	63	Lloyd JAMESON	Ford Escort Cosworth	2000T	A			DNS		0	

Announcements

RED FLAG after Leader completed 13 Laps - Result declared at 12 Laps.

Car No.37 - Not classified - Not running under own power at time of Red Flag

New Track Record (53.643) for Modified Ford Series (A) by Dave COCKELL.

Margin of Victory	Avg. Speed	Best Lap Tm	Best Speed	Best Lap by
2.970	82.439	53.643	85.022	95 - Dave COCKELL

Clerk of the Course

Sig : Steve Burns Time :

Chief Timekeeper : Ian Sharp (SMART Timing)

 Results available at www.smart-timing.co.uk and www.speedhive.com

Printed: 09/05/2022 16:15:41

Orbits


SMRC May race meeting
Sorted on Laps
Modified Ford Series
Knockhill 1.267 miles
Race 8 - 2nd Race
08/05/2022 14:30
Race (15:00 Time) started at 14:27:11

Pos	No.	Name	Make/Model	CC	Class	Laps	Total Tm	Diff	Best Tm	In Lap	2nd Best
1	95	Dave COCKELL	Ford Escort Cosworth	2200T	A	12	11:03.885		53.643	3	54.125
2	59	Jack GADD	Ford Escort MK1 RSR	2600	SB	12	11:06.855	2.970	54.145	5	54.155
3	101	Malcolm HARDING	Ford Escort Mk2 Zakspeed	2600	B+	12	11:28.186	24.301	54.661	3	55.004
4	33	Paul NEVILL	Ford Escort Mk2	2300	B+	12	11:52.895	49.010	57.268	3	57.352
5	58	Dave GADD	Ford Escort Mk1	2700	B+	11	11:09.585	1 Lap	59.228	2	59.382
6	159	Gary WAIT	Ford Sapphire Cosworth	2000T	A	11	11:14.386	1 Lap	57.477	2	57.512
7	61	David GUTHRIE	Ford Fiesta	2000	B	11	11:35.160	1 Lap	1:00.702	2	1:00.991
8	124	Alex BOAM	Ford Fiesta	1600	C	11	11:40.383	1 Lap	1:01.528	4	1:01.857
9	13	Dave BARRETT	Ford Fiesta Mk4	1600	C	11	11:42.802	1 Lap	1:01.637	11	1:02.570
10	125	Dan COWAN	Ford Fiesta ST150	2000	B	11	11:47.112	1 Lap	1:02.474	10	1:02.639
11	76	Kevan HADFIELD	Ford Puma	1700	C	11	11:57.142	1 Lap	1:03.518	5	1:03.594
12	21	Mark HADFIELD	Ford Puma	1600	C	11	11:58.109	1 Lap	1:03.984	8	1:04.121
Not classified (from pos 13)											
	37	Paul DALY	Ford Focus	2000T	A	11	10:49.361	1 Lap	57.676	4	57.800
DNF	30	Richard SANDERS	Ford Fiesta ST150	2000	B	8	9:01.195	DNF	1:04.316	3	1:04.420
DNF	87	David MATTHIAS	Ford Escort Cosworth	2000T	A	6	5:44.157	DNF	55.222	5	55.746
DNF	9	Mark FREEMANTLE	Ford Escort Mk1		B	2	2:14.911	DNF	1:04.588	1	1:07.440
DNF	56	Piers GRANGE	Ford Escort Mk2	2600	B+		0.958	DNF		0	
DNS	3	Ashley SHELSWELL	Ford Sierra XR4i	3700	A			DNS		0	
DNS	57	Tony PAXMAN	Ford Escort Mk1	2000	B			DNS		0	
DNS	19	Graham WAIT	Ford Sapphire Cosworth	2000T	A			DNS		0	
DNS	63	Lloyd JAMESON	Ford Escort Cosworth	2000T	A			DNS		0	

RED FLAG after Leader completed 13 Laps - Result declared at 12 Laps.
 Car No.37 - Not classified - Not running under own power at time of Red Flag

Margin of Victory	Avg. Speed	Best Lap Tm	Best Speed	Best Lap by
2.970	82.439	53.643	85.022	95 - Dave COCKELL

Clerk of the Course

Sig : Steve Burns Time :

Chief Timekeeper : Ian Sharp (SMART Timing)

 Results available at www.smart-timing.co.uk and www.speedhive.com

Printed: 08/05/2022 14:46:15

Orbits


SMRC May race meeting

Modified Ford Series

Race 8 - 2nd Race

Race (15:00 Time) started at 14:27:11

Knockhill 1.267 miles

08/05/2022 14:30

Lap	Time of Day	Lap Tm	S1	S2	S3	S2Spd	SFSpd
(95) Dave COCKELL							
1	14:28:10.397	57.896	20.351	21.224	16.321	117.9	107.4
2	14:29:04.727	54.330	17.935	20.397	15.998	117.7	110.6
3	14:29:58.370	53.643	17.715	20.006	15.922	125.2	109.5
4	14:30:52.495	54.125	17.694	20.305	16.126	119.0	110.0
5	14:31:46.888	54.393	17.558	20.542	16.293	117.5	107.4
6	14:32:41.965	55.077	17.804	20.572	16.701	116.1	102.0
7	14:33:37.683	55.718	18.161	21.112	16.445	110.7	106.9
8	14:34:35.726	58.043	17.898	23.859	16.286	111.7	106.7
9	14:35:30.099	54.373	17.890	20.379	16.104	118.1	109.8
10	14:36:24.644	54.545	17.657	20.765	16.123	115.7	103.9
11	14:37:19.638	54.994	18.352	20.620	16.022	116.9	108.4
12	14:38:15.766	56.128			16.614	118.6	104.9

(59) Jack GADD							
1	14:28:11.796	59.287			16.528		107.0
2	14:29:06.527	54.731			15.925	115.3	107.9
3	14:30:00.682	54.155			15.984		106.9
4	14:30:55.412	54.730			16.051		107.0
5	14:31:49.557	54.145			16.139		106.9
6	14:32:43.798	54.241			15.994	116.9	106.7
7	14:33:39.691	55.893			16.245	117.5	106.0
8	14:34:37.135	57.444			16.435	115.5	105.5
9	14:35:32.275	55.140			16.015		107.5
10	14:36:26.736	54.461			15.912	115.3	107.4
11	14:37:21.575	54.839			16.164		108.1
12	14:38:18.736	57.161			15.895	115.5	108.8

(101) Malcolm HARDING							
1	14:28:14.348	1:01.423	21.181	23.786	16.456	102.1	104.4
2	14:29:09.352	55.004	17.945	20.938	16.121	113.4	104.5
3	14:30:04.013	54.661	17.741	20.925	15.995	114.1	104.4
4	14:30:59.240	55.227	18.086	21.026	16.115	113.2	103.9
5	14:31:54.873	55.633	18.356	20.789	16.488	113.9	102.0
6	14:32:51.649	56.776	18.790	21.504	16.482	111.8	102.5
7	14:33:48.023	56.374	18.352	21.344	16.678	112.6	102.6
8	14:34:46.975	58.952	19.195	23.089	16.668	112.0	101.7
9	14:35:44.151	57.176	18.654	22.026	16.496	112.4	102.1
10	14:36:40.799	56.648	18.912	21.320	16.416	112.0	103.4
11	14:37:41.340	1:00.541	21.227	22.669	16.645	109.5	102.9
12	14:38:40.067	58.727	19.071	22.024	17.632	111.7	98.4

(33) Paul NEVILL							
1	14:28:14.685	1:01.518			17.286		99.4
2	14:29:12.037	57.352			17.175		100.8
3	14:30:09.305	57.268			17.171		98.8
4	14:31:06.810	57.505			17.240		98.1
5	14:32:04.220	57.410			16.893		100.0
6	14:33:02.025	57.805			17.391		98.5
7	14:34:00.330	58.305			17.240		98.4
8	14:34:59.358	59.028			17.540		99.3
9	14:35:57.931	58.573			17.430		99.4
10	14:36:57.503	59.572			17.522		98.8
11	14:37:59.167	1:01.664			17.995		96.8
12	14:39:04.776	1:05.609			19.534		95.7

(58) Dave GADD							
1	14:28:17.562	1:03.465			16.987		103.9
2	14:29:16.790	59.228			16.937		103.2
3	14:30:16.198	59.408			16.928		102.9
4	14:31:15.580	59.382			16.803		102.8
5	14:32:15.761	1:00.181			17.208		102.6
6	14:33:15.471	59.710			17.353		102.6
7	14:34:16.596	1:01.125			17.309		103.6
8	14:35:17.588	1:00.992			17.368		102.9
9	14:36:17.211	59.623			17.334		103.4
10	14:37:17.733	1:00.522			17.808		102.1
11	14:38:21.466	1:03.733			17.416		102.6

(159) Gary WAIT							
1	14:28:16.130	1:02.324			17.605		85.3
2	14:29:13.607	57.477			17.181		84.7
3	14:30:11.119	57.512			17.016		81.9

4	14:31:12.417	1:01.298			20.749		55.6
5	14:32:14.263	1:01.846			18.775		82.8
6	14:33:14.555	1:00.292			19.049		82.8
7	14:34:16.183	1:01.628			18.803		83.8
8	14:35:16.445	1:00.262			18.541		85.3
9	14:36:15.847	59.402			19.073		81.2
10	14:37:19.777	1:03.930			20.808		84.8
11	14:38:26.267	1:06.490			20.422		84.2

(61) David GUTHRIE							
1	14:28:20.559	1:05.802	22.386	24.952	18.464	98.7	89.0
2	14:29:21.261	1:00.702	19.992	22.717	17.993	100.5	89.0
3	14:30:23.458	1:02.197	20.317	23.317	18.563	100.2	88.9
4	14:31:24.899	1:01.441	20.044	23.283	18.114	100.8	88.8
5	14:32:26.764	1:01.865	19.939	23.529	18.397	100.3	89.4
6	14:33:27.755	1:00.991	19.856	22.876	18.259	101.4	89.4
7	14:34:32.149	1:04.394	19.770	26.345	18.279	98.3	89.0
8	14:35:35.164	1:03.015	20.284	24.150	18.581	99.0	85.4
9	14:36:39.138	1:03.974	20.976	24.150	18.848	98.3	89.0
10	14:37:45.091	1:05.953	23.395	23.944	18.614	100.0	89.6
11	14:38:47.041	1:01.950	20.689	23.043	18.218	101.2	90.9

(124) Alex BOAM							
1	14:28:21.429	1:06.136	22.170	24.927	19.039	95.9	84.9
2	14:29:23.286	1:01.857	20.250	23.137	18.470	95.2	84.1
3	14:30:25.573	1:02.287	20.113	23.620	18.554	94.0	83.9
4	14:31:27.101	1:01.528	19.875	23.072	18.581	94.9	83.9
5	14:32:29.353	1:02.252	20.297	23.335	18.620	94.4	83.9
6	14:33:33.363	1:04.010	20.338	24.350	19.322	89.7	83.4
7	14:34:38.954	1:05.591	21.296	24.928	19.367	92.9	84.1
8	14:35:42.165	1:03.211	20.511	23.769	18.931	93.5	84.0
9	14:36:46.177	1:04.012	21.456	23.755	18.801	94.0	84.0
10	14:37:50.146	1:03.969	20.986	23.956	19.027	91.8	83.7
11	14:38:52.264	1:02.118	20.354	23.334	18.430	95.1	84.5

(13) Dave BARRETT							
1	14:28:22.019	1:06.711			18.766	96.6	87.5
2	14:29:25.403	1:03.384			18.466	96.3	87.2
3	14:30:29.039	1:03.636			18.535	95.7	87.2
4	14:31:32.581	1:03.542			18.614	96.1	85.9
5	14:32:36.268	1:03.687			18.568	97.0	86.6
6	14:33:39.812	1:03.544			18.566	94.8	87.2
7	14:34:44.321	1:04.509			18.486	95.7	86.3
8	14:35:47.727	1:03.406			18.340	96.0	86.9
9	14:36:50.476	1:02.749			18.407	95.9	86.4
10	14:37:53.046	1:02.570			18.255	95.8	87.2
11	14:38:54.683	1:01.637			18.019	97.5	87.0

(125) Dan COWAN							
1	14:28:23.548	1:07.559	23.054	24.937	19.568	91.1	83.0
2	14:29:27.474	1:03.926	20.587	23.778	19.561	80.3	81.5
3	14:30:31.490	1:04.016	20.834	23.694	19.488	90.7	81.5
4	14:31:35.144	1:03.654	20.501	23.843	19.310	91.3	81.3
5	14:32:38.665	1:03.521	20.747	23.648	19.126	91.7	81.7
6	14:33:41.870	1:03.205	20.719	23.449	19.037	92.2	81.8
7	14:34:46.818	1:04.948	20.691	25.120	19.137	90.2	81.2
8	14:35:50.067	1:03.249	20.661	23.498	19.090	90.9	81.6
9	14:36:52.706	1:02.639	20.476	23.118	19.045	91.8	81.5
10	14:37:55						

SMRC May race meeting

Modified Ford Series

Knockhill 1.267 miles

Race 8 - 2nd Race

08/05/2022 14:30

Race (15:00 Time) started at 14:27:11

Lap	Time of Day	Lap Tm	S1	S2	S3	S2Spd	SFSpd	Lap	Time of Day	Lap Tm	S1	S2	S3	S2Spd	SFSpd
(21) Mark HADFIELD															
1	14:28:23.928	1:07.750			19.720	91.6	78.6								
2	14:29:29.466	1:05.538			19.316	90.9	79.6								
3	14:30:35.024	1:05.558			19.553	90.9	79.0								
4	14:31:39.386	1:04.362			19.511	91.2	78.0								
5	14:32:44.101	1:04.715			19.663	90.8	78.8								
6	14:33:48.224	1:04.123			19.292	89.8	78.6								
7	14:34:52.886	1:04.662			19.317	90.4	78.7								
8	14:35:56.870	1:03.984			19.332	90.8	78.5								
9	14:37:00.991	1:04.121			19.429	90.9	78.7								
10	14:38:05.188	1:04.197			19.374	91.7	79.4								
11	14:39:09.990	1:04.802			19.877	90.3	79.2								
(37) Paul DALY															
1	14:28:15.322	1:01.659	21.655	22.472	17.532	108.4	100.3								
2	14:29:13.767	58.445	19.251	21.770	17.424	111.3	100.2								
3	14:30:11.949	58.182	18.994	22.055	17.133	111.1	99.0								
4	14:31:09.625	57.676	18.911	21.527	17.238	110.0	98.7								
5	14:32:08.527	58.902	18.701	22.461	17.740	108.2	88.8								
6	14:33:06.327	57.800	19.046	21.618	17.136	110.4	99.4								
7	14:34:04.718	58.391	19.061	21.972	17.358	108.4	96.1								
8	14:35:03.950	59.232	19.261	22.524	17.447	106.5	96.3								
9	14:36:03.119	59.169	19.170	22.219	17.780	107.9	97.3								
10	14:37:01.338	58.219	18.877	21.885	17.457	109.1	98.8								
11	14:38:01.242	59.904	19.975	22.585	17.344	107.0	97.8								
(30) Richard SANDERS															
1	14:28:25.507	1:09.119			19.377	87.7	81.4								
2	14:29:30.916	1:05.409	21.276	24.854	19.279	89.0	80.1								
3	14:30:35.232	1:04.816	21.095	23.826	19.395	90.4	78.9								
4	14:31:40.046	1:04.814	21.318	24.075	19.421	88.5	78.9								
5	14:32:44.568	1:04.522	21.053	23.990	19.479	88.4	79.3								
6	14:33:48.988	1:04.420	20.814	24.170	19.436	88.4	79.0								
7	14:34:53.791	1:04.803			19.535	88.9	78.4								
8	14:36:13.076	1:19.285			31.362	45.9	36.9								
(87) David MATTHIAS															
1	14:28:15.364	1:02.004					109.1								
2	14:29:11.654	56.290					108.6								
3	14:30:07.653	55.999					107.9								
4	14:31:03.399	55.746					107.2								
5	14:31:58.621	55.222					107.7								
6	14:32:56.038	57.417					100.5								
(9) Mark FREEMANTLE															
1	14:28:19.352	1:04.588	22.022	24.489	18.077	104.9	95.5								
2	14:29:26.792	1:07.440	19.782	22.777	24.881	105.7	28.9								

Clerk of the Course

Sig : Steve Burns Time :

Chief Timekeeper : Ian Sharp (SMART Timing)

Results available at www.smart-timing.co.uk and www.speedhive.com

Printed: 08/05/2022 14:47:08

Orbits



SMRC May race meeting

Lapchart

Modified Ford Series

Knockhill 1.267 miles

Race 8 - 2nd Race

08/05/2022 14:30

Race (15:00 Time) started at 14:27:11

Competitors	Laps													
	0	1	2	3	4	5	6	7	8	9	10	11	12	
Dave COCKELL (95)	1	95	95	95	95	95	95	95	95	95	95	95	95	95
Jack GADD (59)	2	59	59	59	59	59	59	59	59	59	59	59	59	59
Piers GRANGE (56)	3	56	101	101	101	101	101	101	101	101	101	101	101	101
Malcolm HARDING (101)	4	101	33	87	87	87	87	87	33	33	33	33	33	33
Paul NEVILL (33)	5	33	37	33	33	33	33	33	37	37	37	37	37	37
David MATTHIAS (87)	6	87	87	159	159	37	37	37	159	159	159	58	58	58
Paul DALY (37)	7	37	159	37	37	159	159	159	58	58	58	159	159	159
Gary WAIT (159)	8	159	58	58	58	58	58	58	61	61	61	61	61	61
Dave GADD (58)	9	58	9	61	61	61	61	61	124	124	124	124	124	124
David GUTHRIE (61)	10	61	61	124	124	124	124	124	13	13	13	13	13	13
Mark FREEMANTLE (9)	11	9	124	13	13	13	13	13	125	125	125	125	125	125
Alex BOAM (124)	12	124	13	9	125	125	125	125	76	76	76	76	76	76
Dave BARRETT (13)	13	13	125	125	76	76	76	76	21	21	21	21	21	21
Dan COWAN (125)	14	125	21	21	21	21	21	21	30	30				
Mark HADFIELD (21)	15	21	76	76	30	30	30	30						
Richard SANDERS (30)	16	30	30	30										
Kevan HADFIELD (76)	17	76												
-	18													
-	19													
-	20													
-	21													

Clerk of the Course

Sig : Steve Burns Time :

Chief Timekeeper : Ian Sharp (SMART Timing)

Results available at www.smart-timing.co.uk and www.speedhive.com

Printed: 08/05/2022 14:47:38

Orbits



SMRC May race meeting
Sorted on Laps

Scottish C1 Cup

Knockhill 1.267 miles

Race 9 - 2nd Race

08/05/2022 15:00

Race (10 Laps) started at 15:20:48

Pos	No.	Name	Make/Model	CC	Class	Laps	Total Tm	Diff	Best Tm	In Lap	2nd Best
1	68	Sam CORSON	Citroen C1	1000	C1	10	11:53.746		1:10.157	6	1:10.523
2	13	Finlay BRUNTON	Citroen C1	1000	C1	10	11:54.800	1.054	1:10.346	3	1:10.397
3	822	Paul WINFIELD	Citroen C1	1000	C1N	10	11:55.593	1.847	1:10.109	6	1:10.436
4	17	Kyle NISBET	Citroen C1	1000	C1	10	11:56.390	2.644	1:10.490	3	1:10.655
5	110	Calum CONWAY	Citroen C1	1000	C1	10	11:56.887	3.141	1:10.589	7	1:10.595
6	1	Ross DUNN	Citroen C1	1000	C1	10	11:57.191	3.445	1:10.208	6	1:10.218
7	23	Thomas COMBER	Citroen C1	1000	C1	10	11:57.651	3.905	1:09.984	4	1:10.475
8	529	James HITCHEN	Citroen C1	1000	C1N	10	11:58.525	4.779	1:10.714	10	1:10.910
9	117	Marc NISBET	Citroen C1	1000	C1N	10	11:58.874	5.128	1:10.365	6	1:10.398
10	70	Andrew DAVIDSON	Citroen C1	1000	C1	10	11:59.241	5.495	1:10.647	10	1:10.724
11	75	Donald ROSS	Citroen C1	1000	C1	10	12:01.522	7.776	1:10.784	6	1:10.989
12	24	Ayden WILSON	Citroen C1	1000	C1N	10	12:05.778	12.032	1:10.825	7	1:11.036
13	497	Max WATT	Citroen C1	1000	C1N	10	12:06.904	13.158	1:10.947	9	1:11.006
14	14	Rich FLETT	Citroen C1	1000	C1	10	12:09.579	15.833	1:11.464	8	1:11.537
15	77	Lazo BANAE	Citroen C1	1000	C1N	10	12:10.062	16.316	1:11.014	5	1:11.156
16	88	Henry GILLIESPIE	Citroen C1	1000	C1N	10	12:11.685	17.939	1:11.693	8	1:11.739
17	60	Gordon DUNDEE	Citroen C1	1000	C1	10	12:37.590	43.844	1:14.220	2	1:14.301
18	61	Ian COCHRANE	Citroen C1	1000	C1N	10	12:37.980	44.234	1:14.197	2	1:14.361
19	460	John PROCTOR	Citroen C1	1000	C1	10	12:47.781	54.035	1:15.419	9	1:15.497

Not classified

DNS 76 Ross SUTHERLAND Citroen C1 1000 C1N DNS 0

Margin of Victory	Avg. Speed	Best Lap Tm	Best Speed	Best Lap by
1.054	63.900	1:09.984	65.170	23 - Thomas COMBER

Clerk of the Course

Sig : Steve Burns Time :

Chief Timekeeper : Ian Sharp (SMART Timing)

 Results available at www.smart-timing.co.uk and www.speedhive.com

Printed: 08/05/2022 16:38:15

Orbits



SMRC May race meeting

Scottish C1 Cup

Knockhill 1.267 miles

Race 9 - 2nd Race

08/05/2022 15:00

Race (10 Laps) started at 15:20:48

Lap	Time of Day	Lap Tm	S1	S2	S3	S2Spd	SFSpd
(68) Sam CORSON							
1	15:22:04.180			26.731	22.264	76.5	65.3
2	15:23:14.940	1:10.760	22.779	25.772	22.209	76.4	65.1
3	15:24:25.463	1:10.523	22.742	25.735	22.046	76.2	66.1
4	15:25:36.239	1:10.776	22.632	25.815	22.329	75.8	65.7
5	15:26:47.203	1:10.964	23.071	25.949	21.944	75.9	65.9
6	15:27:57.360	1:10.157	22.354	25.837	21.966	75.9	65.5
7	15:29:07.990	1:10.630	22.709	25.882	22.039	74.6	65.3
8	15:30:19.872	1:11.882	23.218	26.576	22.088	73.4	64.7
9	15:31:30.902	1:11.030	22.773	26.074	22.183	74.6	64.8
10	15:32:41.962	1:11.060	22.897	26.152	22.011	74.4	64.6

Lap	Time of Day	Lap Tm	S1	S2	S3	S2Spd	SFSpd
(13) Finlay BRUNTON							
1	15:22:04.586			26.622	22.429	76.3	65.4
2	15:23:15.404	1:10.818	22.774	25.611	22.433	76.1	65.3
3	15:24:25.750	1:10.346	22.631	25.666	22.049	76.0	65.5
4	15:25:36.616	1:10.866	22.685	25.788	22.393	76.1	65.3
5	15:26:47.334	1:10.718	23.169	25.696	21.853	75.8	66.2
6	15:27:57.766	1:10.432	22.702	25.803	21.927	75.9	65.3
7	15:29:08.324	1:10.558	22.724	25.760	22.074	75.7	65.3
8	15:30:20.995	1:12.671	23.081	27.451	22.139	73.7	65.7
9	15:31:32.619	1:11.624	23.508	26.047	22.069	75.8	64.5
10	15:32:43.016	1:10.397	22.796	25.722	21.879	75.9	63.9

Lap	Time of Day	Lap Tm	S1	S2	S3	S2Spd	SFSpd
(822) Paul WINFIELD							
1	15:22:04.992			26.508	22.466	75.8	65.1
2	15:23:16.155	1:11.163	23.164	25.851	22.148	76.5	65.3
3	15:24:27.419	1:11.264	23.390	25.880	21.994	76.7	65.5
4	15:25:38.314	1:10.895	22.817	25.786	22.292	75.9	65.0
5	15:26:49.322	1:11.008	23.342	25.781	21.885	77.3	66.0
6	15:27:59.431	1:10.109	22.614	25.615	21.880	76.3	66.0
7	15:29:10.000	1:10.569	23.018	25.547	22.004	76.7	65.7
8	15:30:21.798	1:11.798	23.229	26.228	22.341	74.0	65.7
9	15:31:33.373	1:11.575	23.207	26.439	21.929	75.9	65.0
10	15:32:43.809	1:10.436	22.695	25.826	21.915	76.2	64.9

Lap	Time of Day	Lap Tm	S1	S2	S3	S2Spd	SFSpd
(17) Kyle NISBET							
1	15:22:03.507			26.480	22.144	74.3	64.5
2	15:23:14.368	1:10.861	22.806	25.879	22.176	74.9	64.6
3	15:24:24.858	1:10.490	22.527	26.020	21.943	74.7	64.9
4	15:25:35.515	1:10.657	22.597	26.006	22.054	74.9	64.7
5	15:26:46.379	1:10.864	22.684	26.031	22.149	74.2	64.2
6	15:27:57.034	1:10.655	22.660	26.007	21.988	74.5	64.3
7	15:29:07.791	1:10.757	22.623	26.112	22.022	74.6	64.2
8	15:30:21.143	1:13.352	23.500	27.587	22.265	72.7	66.2
9	15:31:33.271	1:12.128	23.691	26.259	22.178	75.4	63.9
10	15:32:44.606	1:11.335	23.315	25.973	22.047	75.4	64.2

Lap	Time of Day	Lap Tm	S1	S2	S3	S2Spd	SFSpd
(110) Calum CONWAY							
1	15:22:03.845			26.526	22.265	75.3	65.2
2	15:23:14.640	1:10.795	22.840	25.783	22.172	76.2	65.0
3	15:24:25.235	1:10.595	22.717	25.784	22.094	76.0	65.6
4	15:25:36.079	1:10.844	22.648	25.815	22.381	76.1	64.4
5	15:26:47.948	1:11.869	23.886	25.850	22.133	75.9	64.8
6	15:27:58.898	1:10.950	22.653	25.953	22.344	75.7	64.2
7	15:29:09.487	1:10.589	22.648	25.893	22.048	75.2	64.1
8	15:30:22.249	1:12.762	22.594	27.358	22.810	72.2	63.4
9	15:31:34.126	1:11.877	23.232	26.361	22.284	74.3	64.2
10	15:32:45.103	1:10.977	22.991	25.968	22.018	75.6	64.3

Lap	Time of Day	Lap Tm	S1	S2	S3	S2Spd	SFSpd
(1) Ross DUNN							
1	15:22:05.570			26.310	22.398	76.0	65.6
2	15:23:16.894	1:11.324	23.252	25.697	22.375	77.0	65.8
3	15:24:27.948	1:11.054	22.906	26.032	22.116	76.1	64.9
4	15:25:38.781	1:10.833	22.683	25.718	22.432	76.3	65.1
5	15:26:48.999	1:10.218	22.672	25.774	21.772	76.4	65.7
6	15:27:59.207	1:10.208	22.552	25.661	21.995	76.1	65.3
7	15:29:09.744	1:10.537	22.869	25.643	22.025	76.2	65.2
8	15:30:21.474	1:11.730	22.791	26.525	22.414	73.7	64.7
9	15:31:33.224	1:11.750	23.239	26.150	22.361	76.3	63.0
10	15:32:45.407	1:12.183	24.120	25.990	22.073	75.7	65.3

(23) Thomas COMBER							
---------------------------	--	--	--	--	--	--	--

Lap	Time of Day	Lap Tm	S1	S2	S3	S2Spd	SFSpd
1	15:22:05.274				22.444	76.4	65.1
2	15:23:16.420	1:11.146			22.179	76.9	65.4
3	15:24:26.928	1:10.508			21.735		65.1
4	15:25:36.912	1:09.984			21.750		65.4
5	15:26:48.146	1:11.234			21.898		65.6
6	15:28:00.507	1:12.361			23.771	76.3	61.6
7	15:29:10.982	1:10.475			21.683		65.5
8	15:30:22.234	1:11.252			21.922	76.9	64.4
9	15:31:35.268	1:13.034			22.314		64.7
10	15:32:45.867	1:10.599			21.846		65.3

Lap	Time of Day	Lap Tm	S1	S2	S3	S2Spd	SFSpd
(529) James HITCHEN							
1	15:22:06.039			26.313	22.592	76.6	64.7
2	15:23:17.346	1:11.307	23.098	25.880	22.329	76.3	64.5
3	15:24:28.957	1:11.611	22.727	26.396	22.488	74.8	64.2
4	15:25:40.154	1:11.197	23.008	25.956	22.233	75.9	64.2
5	15:26:51.189	1:11.035	22.990	26.073	21.972	75.7	65.4
6	15:28:02.244	1:11.055	22.714	26.160	22.181	75.2	64.8
7	15:29:13.154	1:10.910	22.691	26.040	22.179	74.7	65.3
8	15:30:25.052	1:11.898	23.541	26.209	22.148	74.7	65.1
9	15:31:36.027	1:10.975	22.912	25.988	22.075	75.2	65.0
10	15:32:46.741	1:10.714	22.461	26.100	22.153	75.0	64.5

Lap	Time of Day	Lap Tm	S1	S2	S3	S2Spd	SFSpd
(117) Marc NISBET							
1	15:22:06.448			26.385	22.785	77.6	64.2
2	15:23:17.779	1:11.331	22.902	25.873	22.556	76.7	65.9
3	15:24:28.702	1:10.923	22.724	26.057	22.142	76.3	65.4
4	15:25:39.100	1:10.398	22.660	25.658	22.080	76.5	66.1
5	15:26:49.628	1:10.528	22.847	25.889	21.792	77.3	66.4
6	15:27:59.993	1:10.365	22.758	25.719	21.888	76.3	65.5
7	15:29:10.604	1:10.611	22.872	25.635	22.104	76.4	65.8
8	15:30:22.585	1:11.981	23.225	26.327	22.429	76.1	66.2
9	15:31:34.511	1:11.926	23.466	26.052	22.408	75.1	65.6
10	15:32:47.090	1:12.579	23.110	27.242	22.227	73.9	65.5

Lap	Time of Day	Lap Tm	S1	S2	S3	S2Spd	SFSpd
(70) Andrew DAVIDSON							
1	15:22:06.920			26.379	23.014	77.1	64.3
2	15:23:18.054	1:11.134	22.910	25.641	22.583	77.0	64.6
3	15:24:28.920	1:10.866	22.837	25.950	22.079	76.9	64.6
4	15:25:40.140	1:11.220	23.252	25.986	21.982	77.0	64.3
5	15:26:51.342	1:11.202	23.534	25.859	21.809	77.0	65.5
6	15:28:02.555	1:11.213	22.700	26.250	22.263	75.9	64.8
7	15:29:13.279	1:10.724	22.838	25.996	21.890	76.3	65.7
8	15:30:25.244	1:11.965	23.636	26.475	21.854	76.6	65.5
9	15:31:36.810	1:11.566	22.939	26.536	22.091	73.7	65.2

SMRC May race meeting
Scottish C1 Cup
Knockhill 1.267 miles
Race 9 - 2nd Race
08/05/2022 15:00
Race (10 Laps) started at 15:20:48

Lap	Time of Day	Lap Tm	S1	S2	S3	S2Spd	SFSpd	Lap	Time of Day	Lap Tm	S1	S2	S3	S2Spd	SFSpd
3	15:24:35.126	1:11.283	23.096	25.827	22.360	75.2	65.4	5	15:27:16.722	1:15.836	24.323	28.396	23.117	70.3	62.0
4	15:25:46.709	1:11.583	23.380	26.021	22.182	75.8	65.1	6	15:28:32.587	1:15.865	24.316	28.464	23.085	70.4	61.9
5	15:26:57.821	1:11.112	22.981	25.937	22.194	75.9	65.7	7	15:29:49.004	1:16.417	24.993	28.328	23.096	71.0	62.1
6	15:28:10.329	1:12.508	23.962	26.504	22.042	75.2	64.5	8	15:31:04.501	1:15.497	24.639	27.925	22.933	71.8	61.7
7	15:29:21.851	1:11.522	23.153	26.256	22.113	74.2	64.6	9	15:32:19.920	1:15.419	24.642	28.036	22.741	71.7	62.1
8	15:30:33.167	1:11.316	22.986	26.273	22.057	74.9	64.9	10	15:33:35.997	1:16.077	25.032	28.179	22.866	71.2	60.7
9	15:31:44.114	1:10.947	22.714	26.162	22.071	74.6	65.1								
10	15:32:55.120	1:11.006	22.932	26.156	21.918	74.8	65.1								

(14) Rich FLETT

1	15:22:08.621			27.163	22.414	74.6	64.6
2	15:23:20.914	1:12.293	23.344	26.732	22.217	75.4	64.7
3	15:24:34.639	1:13.725	22.805	27.525	23.395	71.9	64.6
4	15:25:46.201	1:11.562	23.140	26.141	22.281	74.5	64.6
5	15:26:57.738	1:11.537	22.781	26.186	22.570	75.1	63.5
6	15:28:10.804	1:13.066	24.258	26.683	22.125	75.3	64.2
7	15:29:22.855	1:12.051	23.869	26.137	22.045	75.1	64.7
8	15:30:34.319	1:11.464	23.022	26.099	22.343	75.6	64.5
9	15:31:46.241	1:11.922	22.890	26.247	22.785	73.7	63.9
10	15:32:57.795	1:11.554	23.161	26.063	22.330	74.3	63.7

(77) Lazo BANAEI

1	15:22:10.988			29.168	23.433	66.1	64.0
2	15:23:22.488	1:11.500	23.499	25.983	22.018	74.8	64.5
3	15:24:34.289	1:11.801	23.067	26.051	22.683	75.4	64.5
4	15:25:47.046	1:12.757	23.132	27.016	22.609	68.3	64.9
5	15:26:58.060	1:11.014	22.845	26.098	22.071	75.7	65.2
6	15:28:11.122	1:13.062	24.187	26.686	22.189	75.2	64.9
7	15:29:23.494	1:12.372	23.741	26.548	22.083	74.9	64.8
8	15:30:34.650	1:11.156	22.831	26.150	22.175	75.1	65.1
9	15:31:46.752	1:12.102	23.057	25.923	23.122	75.2	64.4
10	15:32:58.278	1:11.526	22.996	25.980	22.550	75.3	63.7

(88) Henry GILLIESPIE

1	15:22:08.329			27.144	22.501	74.6	64.9
2	15:23:20.384	1:12.055	23.506	26.523	22.026	75.5	64.9
3	15:24:32.300	1:11.916	23.128	26.647	22.141	74.5	64.8
4	15:25:44.039	1:11.739	23.055	26.622	22.062	74.8	64.7
5	15:26:57.310	1:13.271	23.740	26.583	22.948	74.6	63.0
6	15:28:10.342	1:13.032	24.282	26.421	22.329	75.7	63.8
7	15:29:22.301	1:11.959	23.886	25.960	22.113	75.4	63.9
8	15:30:33.994	1:11.693	23.224	26.162	22.307	75.1	64.9
9	15:31:46.086	1:12.092	22.931	26.654	22.507	72.9	64.2
10	15:32:59.901	1:13.815	24.032	27.651	22.132	73.9	64.4

(60) Gordon DUNDEE

1	15:22:10.982			28.218	23.010	72.3	62.1
2	15:23:25.202	1:14.220	24.719	27.068	22.433	74.2	63.4
3	15:24:39.503	1:14.301	24.324	27.481	22.496	73.0	62.9
4	15:25:54.510	1:15.007	24.919	27.579	22.509	72.9	63.1
5	15:27:09.496	1:14.986	24.498	27.995	22.493	72.2	62.9
6	15:28:24.689	1:15.193	24.258	28.057	22.878	72.4	62.8
7	15:29:39.716	1:15.027	24.265	28.093	22.669	70.9	63.0
8	15:30:55.368	1:15.652	24.507	27.934	23.211	72.5	63.0
9	15:32:09.742	1:14.374	23.987	27.485	22.902	73.0	59.8
10	15:33:25.806	1:16.064	25.279	28.015	22.770	72.5	62.5

(61) Ian COCHRANE

1	15:22:12.125			28.485	23.330	70.6	60.7
2	15:23:26.322	1:14.197	24.183	27.456	22.558	72.9	61.1
3	15:24:40.683	1:14.361	24.326	27.448	22.587	72.6	61.6
4	15:25:55.084	1:14.401	24.222	27.366	22.813	73.3	60.7
5	15:27:10.304	1:15.220	24.584	27.706	22.930	73.3	61.3
6	15:28:25.069	1:14.765	24.168	27.597	23.000	72.2	61.0
7	15:29:40.482	1:15.413	24.185	28.267	22.961	69.6	61.5
8	15:30:55.726	1:15.244	24.284	27.618	23.342	71.6	60.5
9	15:32:10.101	1:14.375	24.087	27.328	22.960	72.9	62.0
10	15:33:26.196	1:16.095	25.420	27.783	22.892	71.3	61.6

(460) John PROCTOR

1	15:22:12.683			28.256	23.224	72.2	61.9
2	15:23:29.075	1:16.392	24.588	28.715	23.089	70.5	62.0
3	15:24:45.130	1:16.055	24.781	28.182	23.092	71.6	60.6
4	15:26:00.886	1:15.756	24.823	28.040	22.893	72.2	62.0

Clerk of the Course

Sig : Steve Burns Time :


Chief Timekeeper : Ian Sharp (SMART Timing)

 Results available at www.smart-timing.co.uk and www.speedhive.com

Printed: 08/05/2022 16:39:03

Orbits



SMRC May race meeting
Lapchart
Scottish C1 Cup
Knockhill 1.267 miles
Race 9 - 2nd Race
08/05/2022 15:00
Race (10 Laps) started at 15:20:48


Competitors	Laps									
	1	2	3	4	5	6	7	8	9	10
Kyle NISBET (17)	17	17	17	17	17	17	17	68	68	68
Calum CONWAY (110)	110	110	110	110	68	68	68	13	13	13
Sam CORSON (68)	68	68	68	68	13	13	13	17	1	822
Finlay BRUNTON (13)	13	13	13	13	110	110	110	1	17	17
Paul WINFIELD (822)	822	822	23	23	23	1	1	822	822	110
Thomas COMBER (23)	23	23	822	822	1	822	822	23	110	1
Ross DUNN (1)	1	1	1	1	822	117	117	110	117	23
James HITCHEN (529)	529	529	117	117	117	23	23	117	23	529
Marc NISBET (117)	117	117	70	70	529	529	529	529	529	117
Andrew DAVIDSON (70)	70	70	529	529	70	70	70	70	70	70
Donald ROSS (75)	75	75	75	75	75	75	75	75	75	75
Henry GILLIESPIE (88)	88	88	88	88	88	24	24	24	24	24
Rich FLETT (14)	14	14	24	24	24	497	497	497	497	497
Ayden WILSON (24)	24	24	77	14	14	88	88	88	88	14
Gordon DUNDEE (60)	60	77	14	497	497	14	14	14	14	77
Lazo BANAE (77)	77	497	497	77	77	77	77	77	77	88
Max WATT (497)	497	60	60	60	60	60	60	60	60	60
Ian COCHRANE (61)	61	61	61	61	61	61	61	61	61	61
John PROCTOR (460)	460	460	460	460	460	460	460	460	460	460
-	20									

Clerk of the Course

Sig : Steve Burns Time :

Chief Timekeeper : Ian Sharp (SMART Timing)

 Results available at www.smart-timing.co.uk and www.speedhive.com

Printed: 08/05/2022 16:39:34

Orbits


SMRC May race meeting
Sorted on Laps
Scottish Fiesta ST Cup
Knockhill 1.267 miles
Race 11 - 2nd Race
08/05/2022 15:50
Race (12 Laps) started at 15:56:49

Pos	No.	Name	Make/Model	CC	Class	Laps	Total Tm	Diff	Best Tm	In Lap	2nd Best
1	24	Steven GRAY	Ford Fiesta ST	2000	ST	12	12:27.492		1:01.427	9	1:01.608
2	52	Dave COLVILLE	Ford Fiesta ST	2000	ST	12	12:28.703	1.211	1:01.491	3	1:01.526
3	69	Mark DICKSON	Ford Fiesta ST	2000	ST	12	12:32.686	5.194	1:01.972	4	1:02.007
4	62	Liam McGILL	Ford Fiesta ST	2000	ST	12	12:34.293	6.801	1:02.176	9	1:02.212
5	31	Broddy ORR	Ford Fiesta ST	2000	ST	12	12:38.812	11.320	1:01.775	2	1:01.959
6	61	Peter CRUICKSHANK	Ford Fiesta ST	2000	ST	12	12:40.598	13.106	1:02.570	7	1:02.608
7	37	Russell MORGAN	Ford Fiesta ST	2000	ST	12	12:41.691	14.199	1:02.304	2	1:02.627
8	333	Iain BLACKLEY	Ford Fiesta ST	2000	ST	12	12:46.172	18.680	1:02.568	8	1:02.612
9	21	Kieren PREEDY	Ford Fiesta ST	2000	STC	12	12:47.574	20.082	1:02.443	3	1:03.153
10	38	Ben CREANOR	Ford Fiesta ST	2000	STC	12	12:52.108	24.616	1:02.962	12	1:03.301
11	68	Arran WARD	Ford Fiesta ST	2000	Gues	12	12:52.965	25.473	1:03.365	6	1:03.479
12	55	Stephen WARD	Ford Fiesta ST	2000	ST	12	12:54.579	27.087	1:02.873	8	1:02.945
13	23	Lucy HALES-MAVER	Ford Fiesta ST	2000	ST	12	13:06.061	38.569	1:04.531	12	1:04.559
14	5	Wendy THORNE	Ford Fiesta ST	2000	Gues	10	13:09.748	2 Laps	1:05.913	8	1:06.249

Margin of Victory
Avg. Speed
Best Lap Tm
Best Speed
Best Lap by

1.211

73.218

1:01.427

74.248

24 - Steven GRAY

Clerk of the Course
Orbits

Sig : Steve Burns Time :

Chief Timekeeper : Ian Sharp (SMART Timing)

 Results available at www.smart-timing.co.uk and www.speedhive.com

Printed: 08/05/2022 16:11:49



SMRC May race meeting

Scottish Fiesta ST Cup

Knockhill 1.267 miles

Race 11 - 2nd Race

08/05/2022 15:50

Race (12 Laps) started at 15:56:49

Lap	Time of Day	Lap Tm	S1	S2	S3	S2Spd	SFSpd
(24) Steven GRAY							
1	15:57:54.333				18.657	91.6	81.3
2	15:58:56.216	1:01.883			18.615	90.9	81.1
3	15:59:58.056	1:01.840			18.782	91.6	82.1
4	16:01:00.419	1:02.363			18.705	91.3	81.5
5	16:02:02.540	1:02.121			19.234	90.3	78.9
6	16:03:06.450	1:03.910			18.791	91.7	81.2
7	16:04:08.210	1:01.760			18.954	91.3	81.4
8	16:05:10.207	1:01.997			18.968	91.3	80.9
9	16:06:11.634	1:01.427			18.761	90.7	80.8
10	16:07:13.242	1:01.608			18.802	91.2	81.0
11	16:08:14.958	1:01.716			18.823	90.7	81.0
12	16:09:16.784	1:01.826			18.792	91.4	81.0

Lap	Time of Day	Lap Tm	S1	S2	S3	S2Spd	SFSpd
(52) Dave COLVILLE							
1	15:57:54.799				18.633	92.9	80.9
2	15:58:56.765	1:01.966			18.746	92.3	80.1
3	15:59:58.256	1:01.491			18.698	93.1	82.2
4	16:01:00.822	1:02.566			18.662	91.8	81.5
5	16:02:02.684	1:01.862			19.101	91.6	81.5
6	16:03:05.931	1:03.247	21.067	23.446	18.734	91.8	80.5
7	16:04:08.355	1:02.424	20.058	23.028	19.338	92.4	79.1
8	16:05:11.069	1:02.714			19.159	92.8	81.0
9	16:06:12.763	1:01.694			18.863	92.3	80.9
10	16:07:14.289	1:01.526	19.986	22.759	18.781	92.7	81.0
11	16:08:15.956	1:01.667	19.982	22.833	18.852	92.7	81.0
12	16:09:17.995	1:02.039	19.861	22.852	19.326	93.1	72.9

Lap	Time of Day	Lap Tm	S1	S2	S3	S2Spd	SFSpd
(69) Mark DICKSON							
1	15:57:56.172				18.887	92.6	81.2
2	15:58:58.193	1:02.021	20.022	22.917	19.082	92.7	80.1
3	16:00:00.220	1:02.027			19.061	91.8	80.5
4	16:01:02.192	1:01.972		22.989	18.893	91.7	80.8
5	16:02:04.465	1:02.273			19.099	91.7	79.9
6	16:03:07.517	1:03.052	20.260	23.632	19.160	91.7	80.3
7	16:04:09.637	1:02.120	19.996	23.087	19.037	91.2	80.8
8	16:05:12.071	1:02.434	20.305	23.086	19.043	91.6	80.8
9	16:06:14.569	1:02.498	20.115	23.249	19.134	91.6	80.4
10	16:07:17.827	1:03.258	20.483	23.541	19.234	91.4	78.6
11	16:08:19.971	1:02.144	20.153	22.997	18.994	90.8	79.3
12	16:09:21.978	1:02.007	19.936	23.050	19.021	91.2	79.0

Lap	Time of Day	Lap Tm	S1	S2	S3	S2Spd	SFSpd
(62) Liam McGILL							
1	15:57:57.259				18.931	91.7	79.1
2	15:58:59.579	1:02.320			19.045	89.0	78.7
3	16:00:01.864	1:02.285			19.043	89.1	79.1
4	16:01:04.332	1:02.468			19.135	89.1	78.5
5	16:02:06.544	1:02.212			18.974	78.7	78.7
6	16:03:09.102	1:02.558			19.054	89.5	78.2
7	16:04:11.641	1:02.539			19.140	77.8	78.8
8	16:05:14.415	1:02.774			19.143	78.5	78.5
9	16:06:16.591	1:02.176			19.034	89.8	78.4
10	16:07:18.891	1:02.300			19.045	89.8	78.3
11	16:08:21.152	1:02.261			19.026	89.2	78.7
12	16:09:23.585	1:02.433			19.098	78.3	78.3

Lap	Time of Day	Lap Tm	S1	S2	S3	S2Spd	SFSpd
(31) Broddy ORR							
1	15:57:55.761			23.271	18.800	92.1	81.0
2	15:58:57.536	1:01.775	19.961	22.982	18.832	92.2	80.1
3	15:59:59.737	1:02.201	19.925	22.955	19.321	91.3	77.7
4	16:01:01.759	1:02.022	20.095	23.048	18.879	91.3	80.3
5	16:02:03.718	1:01.959	19.902	22.977	19.080	90.9	80.4
6	16:03:05.110	1:03.392	20.405	23.931	19.056	91.9	80.6
7	16:04:09.191	1:02.081	19.941	23.033	19.107	91.4	80.0
8	16:05:11.733	1:02.542	20.134	23.247	19.161	90.0	79.3
9	16:06:14.307	1:02.574	20.217	23.217	19.140	90.0	78.8
10	16:07:17.951	1:03.644	20.599	23.598	19.447	88.3	77.7
11	16:08:21.949	1:03.998	20.204	23.924	19.870	84.6	73.7
12	16:09:28.104	1:06.155	21.052	24.644	20.459	82.8	71.1

Lap	Time of Day	Lap Tm	S1	S2	S3	S2Spd	SFSpd
(61) Peter CRUICKSHANK							
1	15:57:58.987				19.194	90.0	80.2
2	15:59:02.257	1:03.270			19.457	89.2	79.5

Lap	Time of Day	Lap Tm	S1	S2	S3	S2Spd	SFSpd
(37) Russell MORGAN							
3	16:00:04.885	1:02.628			18.914	90.3	80.4
4	16:01:07.697	1:02.812			18.976	89.0	79.7
5	16:02:10.305	1:02.608			18.931	90.7	79.7
6	16:03:13.110	1:02.805	20.315	23.442	19.048	90.2	79.5
7	16:04:15.680	1:02.570			18.860	90.9	80.0
8	16:05:18.631	1:02.951		23.318	19.223	89.4	79.0
9	16:06:21.480	1:02.849	20.446	23.366	19.037	89.7	79.5
10	16:07:24.414	1:02.934	20.323	23.343	19.268	89.4	79.8
11	16:08:27.153	1:02.739	20.661	23.107	18.971	89.6	78.6
12	16:09:29.890	1:02.737	20.507	23.174	19.056	90.1	77.8

Lap	Time of Day	Lap Tm	S1	S2	S3	S2Spd	SFSpd
(33) Iain BLACKLEY							
1	15:57:56.885				19.104	91.6	79.9
2	15:58:59.189	1:02.304			19.088	91.7	79.6
3	16:00:01.816	1:02.627			19.204	90.8	78.0
4	16:01:05.355	1:03.539			19.101	90.1	79.0
5	16:02:08.117	1:02.762			19.141	90.2	78.7
6	16:03:12.024	1:03.907			19.059	89.5	78.3
7	16:04:15.215	1:03.191			19.308	90.1	77.5
8	16:05:18.366	1:03.151	20.152	23.746	19.253	88.6	78.4
9	16:06:21.254	1:02.888	20.030	23.720	19.138	89.4	78.7
10	16:07:24.316	1:03.062	20.132	23.555	19.375	90.3	78.2
11	16:08:28.027	1:03.711			19.093	89.4	79.2
12	16:09:30.983	1:02.956		23.363	19.307	89.7	79.1

Lap	Time of Day	Lap Tm	S1	S2	S3	S2Spd	SFSpd
(33) Iain BLACKLEY							
1	15:57:59.690				24.269	19.717	90.6
2	15:59:03.051	1:03.361	20.466	23.426	19.469	90.3	79.2
3	16:00:06.068	1:03.017	20.488	23.693	18.836	91.9	79.5
4	16:01:10.557	1:04.489			20.076	88.5	78.6
5	16:02:14.741	1:04.184			19.062	88.4	78.0
6	16:03:17.570	1:02.829	20.365	23.382	19.082	89.6	79.7
7	16:04:20.655	1:03.085	20.498	23.620	18.967	90.6	78.6
8	16:05:23.223	1:02.568	20.200	23.305	19.063	89.6	78.4
9	16:06:25.835	1:02.612	20.235	23.351	19.026	90.8	79.4
10	16:07:29.023	1:03.188	20.181	23.811	19.196	88.8	78.9
11	16:08:31.832	1:02.809	20.281	23.455	19.073	90.0	78.6
12	16:09:35.464	1:03.632	20.453	23.709	19.470	89.6	78.6

Lap	Time of Day	Lap Tm	S1	S2	S3	S2Spd	SFSpd
(21) Kieren PREEDY							
1	15:57:58.182				24.061	19.344	92.2
2	15:59:01.917	1:03.735	20.420	23.929	19.386	88.8	81.5
3	16:00:04.360	1:02.443	20.365	23.191	18.887	91.6	81.3
4	16:01:08.124	1:03.764	20.434	24.239	19.091	89.8	81.6
5	16:02:11.505	1:03.381	20.633	23.450	19.298	91.1	80.9
6	16:03:14.981	1:03.476	20.585	23.856	19.035	90.4	80.2
7	16:04:18.585	1:03.604	20.668	23.801	19.135	90.2	80.3
8	16:05:22.046	1:03.461	20.610	23.679	19.172	90.4	80.1
9	16:06:25.199	1:03.153	20.596	23.572	18.985	90.2	80.3
10	16:0						

SMRC May race meeting
Scottish Fiesta ST Cup
Knockhill 1.267 miles
Race 11 - 2nd Race
08/05/2022 15:50
Race (12 Laps) started at 15:56:49

Lap	Time of Day	Lap Tm	S1	S2	S3	S2Spd	SFSpd	Lap	Time of Day	Lap Tm	S1	S2	S3	S2Spd	SFSpd
7	16:04:23.770	1:04.933			19.603	90.1	79.1								
8	16:05:27.380	1:03.610			19.138	91.2	80.1								
9	16:06:30.950	1:03.570			19.195	90.6	80.3								
10	16:07:35.283	1:04.333			19.352	88.1	80.3								
11	16:08:38.778	1:03.495			19.007	90.6	80.3								
12	16:09:42.257	1:03.479			19.118	91.1	80.3								

(55) Stephen WARD

1	15:57:59.368						79.8
2	15:59:02.651	1:03.283					79.8
3	16:00:05.686	1:03.035					79.2
4	16:01:09.053	1:03.367					79.1
5	16:02:20.611	1:11.558					72.7
6	16:03:25.419	1:04.808					78.4
7	16:04:28.656	1:03.237					78.6
8	16:05:31.529	1:02.973					77.8
9	16:06:34.696	1:03.167					79.0
10	16:07:37.696	1:03.000					79.0
11	16:08:40.641	1:02.945					78.8
12	16:09:43.871	1:03.230					76.6

(23) Lucy HALES-MAVER

1	15:58:01.172			25.044	19.176	89.4	81.0
2	15:59:05.777	1:04.605	21.115	24.415	19.075	89.8	81.0
3	16:00:10.336	1:04.559	21.232	24.276	19.051	89.5	80.8
4	16:01:15.325	1:04.989	21.362	24.447	19.180	89.2	80.9
5	16:02:19.968	1:04.643	21.056	24.270	19.317	89.2	79.5
6	16:03:25.782	1:05.814	21.468	25.153	19.193	88.5	80.9
7	16:04:30.864	1:05.082	21.462	24.401	19.219	89.4	80.3
8	16:05:35.519	1:04.655	21.291	24.186	19.178	89.5	80.6
9	16:06:40.317	1:04.798	21.252	24.262	19.284	89.5	79.4
10	16:07:45.217	1:04.900	21.457	24.272	19.171	89.7	79.8
11	16:08:50.822	1:05.605	21.858	24.599	19.148	89.2	80.1
12	16:09:55.353	1:04.531	21.117	24.229	19.185	89.2	80.4

(5) Wendy THORNE

1	15:59:49.203				20.049	87.7	78.5
2	16:00:55.929	1:06.726			19.242	88.8	79.2
3	16:02:05.450	1:09.521			22.144	67.7	79.6
4	16:03:16.526	1:11.076	22.264	28.135	20.677	75.1	78.8
5	16:04:25.152	1:08.626			19.362	90.0	79.2
6	16:05:32.643	1:07.491		26.169	19.856	77.0	79.4
7	16:06:38.892	1:06.249	21.553	25.361	19.335	89.1	79.0
8	16:07:44.805	1:05.913			19.515	89.2	79.0
9	16:08:52.586	1:07.781			19.387	89.0	78.7
10	16:09:59.040	1:06.454			19.227	88.9	79.6

Clerk of the Course
Sig : Steve Burns Time :
Chief Timekeeper : Ian Sharp (SMART Timing)
Results available at www.smart-timing.co.uk and www.speedhive.com
Printed: 08/05/2022 16:12:35
Orbits




Bulletin No. _____

SMRC May race meeting

Lapchart

Scottish Fiesta ST Cup

Knockhill 1.267 miles

Race 11 - 2nd Race

08/05/2022 15:50

Race (12 Laps) started at 15:56:49

Competitors	Laps												
	1	2	3	4	5	6	7	8	9	10	11	12	
Steven GRAY (24)	1	24	24	24	24	24	52	24	24	24	24	24	24
Dave COLVILLE (52)	2	52	52	52	52	52	24	52	52	52	52	52	52
Broddy ORR (31)	3	31	31	31	31	31	31	31	31	69	69	69	69
Mark DICKSON (69)	4	69	69	69	69	69	69	69	69	31	62	62	62
Russell MORGAN (37)	5	37	37	37	62	62	62	62	62	62	31	31	31
Liam MCGILL (62)	6	62	62	62	37	37	37	37	37	37	61	61	61
Kieren PREEDY (21)	7	21	21	21	61	61	61	61	61	61	37	37	37
Peter CRUICKSHANK (61)	8	61	61	61	21	21	21	21	21	333	333	333	333
Stephen WARD (55)	9	55	55	55	55	333	333	333	333	333	21	21	21
Iain BLACKLEY (333)	10	333	333	333	38	68	68	68	68	68	38	38	38
Ben CREANOR (38)	11	38	38	38	333	38	38	38	38	38	68	68	68
Arran WARD (68)	12	68	68	68	68	23	55	55	55	55	55	55	55
Lucy HALES-MAVER (23)	13	23	23	23	23	55	23	23	23	23	23	23	23
Wendy THORNE (5)	14	5	5	5	5	5	5	5	5	5	5	5	5

Clerk of the Course

Sig : Steve Burns Time :

Chief Timekeeper : Ian Sharp (SMART Timing)

Results available at www.smart-timing.co.uk and www.speedhive.com

Printed: 08/05/2022 16:13:09

Orbits





Bulletin No. _____

SMRC May race meeting**Sorted on Laps****Scottish Classic Sports & Saloon Championship****Knockhill 1.267 miles****Race 12 - 2nd Race****08/05/2022 16:15****Race (11 Laps) started at 16:35:21**

Pos	No.	Name	Make/Model	CC	Class	Laps	Total Tm	Diff	Best Tm	In Lap	2nd Best
1	63	John KINMOND	Rover 3500	3500	CE	11	10:40.844		57.540	6	57.733
2	13	Alastair BAPTIE	MGB GT V8	3500	CE	11	10:42.165	1.321	57.443	6	57.636
3	78	Andrew GRAHAM	Triumph TR8	3900	CE	11	10:43.002	2.158	57.423	4	57.605
4	73	Elliot PATERSON	Morgan 8	3500	CD	11	11:01.999	21.155	58.853	4	59.019
5	4	Charlie COPE	VW Golf Gti	1800	CB	11	11:19.828	38.984	59.987	2	1:00.022
6	51	Jimmy CROW	MGB GT V8	3500	CE	11	11:26.265	45.421	1:00.780	2	1:01.314
7	91	Craig HOUSTON	Lotus Excel	2174	CB	11	11:26.363	45.519	1:00.824	3	1:01.159
8	64	Adam KINMOND	Rover Vitesse		CD	10	10:47.097	1 Lap	1:03.038	7	1:03.731
9	69	Niki DICKSON	Lotus Cortina Mk1	1600	CB	10	10:52.031	1 Lap	1:03.263	5	1:03.375
10	11	Iain MITCHELL	Vauxhall Nova	1300	CA	10	11:01.268	1 Lap	1:04.660	2	1:04.952
11	40	Ian MORTON	Austin A40 Farina	1360	CA	10	11:34.003	1 Lap	1:07.339	3	1:08.424
12	66	Duncan O'NEILL	Ford Fiesta XR2	1600	XR	10	11:43.756	1 Lap	1:08.552	4	1:08.693
13	36	David REILLY	Ford Fiesta XR2	1600	XR	9	11:16.411	2 Laps	1:12.668	8	1:13.671

Not classified

DNF	71	Paul BOWERS	Fiat 128	1300	CA	3	3:30.714	DNF	1:07.155	3	1:08.422
DNS	173	Kenneth BROWN	TVR Griffith		CC			DNS		0	
DNS	2	Alasdair COATES	Ford Escort	2000	CB			DNS		0	
DNS	27	Mario FERRARI	Alfa Sprint Trofeo	1498	CA			DNS		0	
DNS	5	Michael LONGSTAFFE	MG Midget	1380	CA			DNS		0	

Announcements

Race distance reduced to 11 Laps, delayed start due to fluid on Grid
 New Track Record (58.853) for SMRC Classic S/S (D) by Elliot PATERSON.

Margin of Victory	Avg. Speed	Best Lap Tm	Best Speed	Best Lap by
1.321	78.286	57.423	79.425	78 - Andrew GRAHAM

Clerk of the Course

Sig : Steve Burns Time :

Chief Timekeeper : Ian Sharp (SMART Timing)

Results available at www.smart-timing.co.uk and www.speedhive.com

Printed: 08/05/2022 16:50:03

Orbits



Bulletin No. _____

SMRC May race meeting

Scottish Classic Sports & Saloon Championship

Knockhill 1.267 miles

Race 12 - 2nd Race

08/05/2022 16:15

Race (11 Laps) started at 16:35:21

Lap	Time of Day	Lap Tm	S1	S2	S3	S2Spd	SFSpd
(63) John KINMOND							
1	16:36:22.875			22.319	17.287	111.8	102.0
2	16:37:20.768	57.893	18.990	21.776	17.127	113.5	102.0
3	16:38:18.658	57.890	18.641	21.838	17.411	113.2	101.2
4	16:39:16.481	57.823	18.851	21.725	17.247	113.4	100.8
5	16:40:14.404	57.923	19.010	21.579	17.334	112.6	102.0
6	16:41:11.944	57.540	18.733	21.525	17.282	114.1	100.8
7	16:42:10.186	58.242	19.010	21.982	17.250	113.5	102.1
8	16:43:07.919	57.733	18.890	21.846	16.997	113.0	102.9
9	16:44:06.248	58.329	18.859	22.392	17.078	111.8	102.6
10	16:45:04.314	58.066	18.937	21.592	17.537	113.7	100.6
11	16:46:02.076	57.762	18.844	21.482	17.436	113.2	101.7

Lap	Time of Day	Lap Tm	S1	S2	S3	S2Spd	SFSpd
(13) Alastair BAPTIE							
1	16:36:23.570			22.073	17.626	105.0	95.7
2	16:37:21.287	57.717	19.184	21.484	17.049	106.5	95.6
3	16:38:19.397	58.110	18.783	21.797	17.530	106.0	94.9
4	16:39:17.033	57.636	18.785	21.694	17.157	105.8	96.4
5	16:40:14.944	57.911	18.860	21.697	17.354	106.5	96.4
6	16:41:12.387	57.443	18.794	21.428	17.221	107.5	96.7
7	16:42:10.544	58.157	18.857	22.043	17.257	107.2	97.7
8	16:43:08.509	57.965	18.871	21.832	17.262	106.4	96.4
9	16:44:07.179	58.670	18.710	22.625	17.335	104.7	95.9
10	16:45:05.450	58.271	19.122	21.768	17.381	106.5	96.8
11	16:46:03.397	57.947	18.903	21.790	17.254	105.8	95.6

Lap	Time of Day	Lap Tm	S1	S2	S3	S2Spd	SFSpd
(78) Andrew GRAHAM							
1	16:36:23.707				17.416	114.5	103.2
2	16:37:22.040	58.333			17.019	114.5	103.2
3	16:38:20.220	58.180			17.063	114.5	102.8
4	16:39:17.643	57.423			17.008	114.9	103.2
5	16:40:15.393	57.750			17.234	114.3	103.1
6	16:41:13.589	58.196			17.197	114.5	102.8
7	16:42:11.349	57.760			17.108	114.9	103.6
8	16:43:08.954	57.605			17.155	114.7	102.8
9	16:44:07.504	58.550			17.517	107.5	102.5
10	16:45:05.445	57.941			17.193	113.9	104.0
11	16:46:04.234	58.789			17.352	113.4	101.8

Lap	Time of Day	Lap Tm	S1	S2	S3	S2Spd	SFSpd
(73) Elliot PATERSON							
1	16:36:25.952			22.404	18.227	102.9	90.2
2	16:37:25.250	59.298	19.399	21.990	17.909	103.7	90.8
3	16:38:24.544	59.294	19.437	22.185	17.672	101.4	89.7
4	16:39:23.397	58.853	19.255	22.038	17.560	101.7	91.3
5	16:40:23.615	1:00.218	19.553	22.597	18.068	101.8	89.8
6	16:41:23.071	59.456	19.590	22.151	17.715	102.0	90.7
7	16:42:22.090	59.019	19.322	22.079	17.618	102.3	91.6
8	16:43:22.054	59.964	19.773	22.411	17.780	101.4	90.1
9	16:44:21.901	59.847	19.566	22.347	17.934	102.0	90.1
10	16:45:21.410	59.509	19.406	22.165	17.938	102.6	88.6
11	16:46:23.231	1:01.821	19.923	22.915	18.983	100.0	78.9

Lap	Time of Day	Lap Tm	S1	S2	S3	S2Spd	SFSpd
(4) Charlie COPE							
1	16:36:25.390			22.898	17.867	99.1	90.6
2	16:37:25.377	59.987	19.459	22.388	18.140	99.3	89.0
3	16:38:25.399	1:00.022	19.779	22.365	17.878	99.9	89.5
4	16:39:26.943	1:01.544	20.004	22.988	18.552	98.8	89.2
5	16:40:30.495	1:03.552	20.991	24.363	18.198	97.4	89.8
6	16:41:31.453	1:00.958			18.193	92.7	89.7
7	16:42:32.740	1:01.287			18.625	97.5	86.5
8	16:43:34.937	1:02.197			19.378	98.5	85.4
9	16:44:36.960	1:02.023			18.722	96.3	86.9
10	16:45:38.412	1:01.452			18.637	95.5	86.4
11	16:46:41.060	1:02.648			19.249	94.4	76.3

Lap	Time of Day	Lap Tm	S1	S2	S3	S2Spd	SFSpd
(51) Jimmy CROW							
1	16:36:27.255			23.183	18.180	100.9	92.2
2	16:37:28.035	1:00.780	19.751	22.876	18.153	101.5	92.3
3	16:38:29.679	1:01.644	19.995	23.218	18.431	100.3	91.2
4	16:39:30.993	1:01.314	19.853	22.894	18.567	100.5	90.9
5	16:40:33.335	1:02.342	20.054	23.540	18.748	100.5	91.8
6	16:41:35.807	1:02.472			18.992	99.1	91.2
7	16:42:37.709	1:01.902		23.607	18.229	97.8	90.9

Lap	Time of Day	Lap Tm	S1	S2	S3	S2Spd	SFSpd
8	16:43:40.955	1:03.246	20.202	23.177	19.867	100.6	80.3
9	16:44:42.929	1:01.974	20.712	23.059	18.203	101.2	84.3
10	16:45:45.922	1:02.993	20.801	23.053	19.139	101.5	87.7
11	16:46:47.497	1:01.575	19.966	23.074	18.535	101.1	84.9

Lap	Time of Day	Lap Tm	S1	S2	S3	S2Spd	SFSpd
(91) Craig HOUSTON							
1	16:36:28.621			23.481	18.788	94.8	84.5
2	16:37:29.780	1:01.159			18.695	94.9	84.8
3	16:38:30.604	1:00.824			18.737	96.3	85.2
4	16:39:31.823	1:01.219	19.616	22.808	18.795	96.4	84.8
5	16:40:33.835	1:02.012	19.999	23.230	18.783	95.9	83.1
6	16:41:36.414	1:02.579			19.040	93.5	81.8
7	16:42:38.874	1:02.460			18.731	94.0	83.3
8	16:43:40.867	1:01.993			18.900	92.9	84.3
9	16:44:42.932	1:02.065			19.102	93.7	82.8
10	16:45:45.159	1:02.227	19.956	23.372	18.899	93.3	82.1
11	16:46:47.595	1:02.436			19.006	93.7	84.0

Lap	Time of Day	Lap Tm	S1	S2	S3	S2Spd	SFSpd
(64) Adam KINMOND							
1	16:36:31.049				19.211	95.3	84.7
2	16:37:35.418	1:04.369			19.167	95.9	83.1
3	16:38:39.252	1:03.834			19.235	98.8	88.5
4	16:39:44.476	1:05.224			19.039	99.3	83.0
5	16:40:49.680	1:05.204			19.771	98.1	84.1
6	16:41:53.411	1:03.731			19.014	99.0	83.7
7	16:42:56.449	1:03.038			18.729	97.4	85.7
8	16:44:00.241	1:03.792			19.152	93.2	87.6
9	16:45:04.434	1:04.193			19.420	97.5	84.8
10	16:46:08.329	1:03.895			18.991	96.4	85.5

Lap	Time of Day	Lap Tm	S1	S2	S3	S2Spd	SFSpd
(69) Niki DICKSON							
1	16:36:31.835			24.858	19.206	93.9	84.8
2	16:37:35.888	1:04.053	21.326	23.929	18.798	95.1	85.9
3	16:38:39.606	1:03.718	20.888	23.724	19.106	95.6	84.5
4	16:39:43.346	1:03.740	21.233	23.899	18.608	94.1	84.3
5	16:40:46.609	1:03.263	20.762	23.710	18.791	94.3	85.4
6	16:41:49.984	1:03.375	20.791	23.756	18.828	94.7	84.8
7	16:42:59.642	1:09.658	20.997	23.776	24.885	94.1	69.6
8	16:44:04.528	1:04.886	21.727	24.365	18.794	93.5	84.7
9	16:45:09.771	1:05.243	22.729	23.754	18.760	94.5	84.9
10	16:46:13.263	1:03.492	20.799	23.840	18.853	93.9	82.5

Lap	Time of Day	Lap Tm	S1	S2	S3	S2Spd	SFSpd
(11) Iain MITCHELL							
1	16:36:32.483			24.938	19.318	89.6	80.2
2	16:37:37.143	1:04.660	21.194	24.388	19.078	90.2	80.5
3	16:38:42.095	1:04.952	21.180	24.599	19.173	89.1	80.8
4	16:39:47.575	1:05.480	21.473	25.000	19.007	88.9	80.7
5	16:40:53.069	1:05.494	21.680	24.810	19.004	89.1	80.5
6	16:41:58.351	1:05.282	21.333	24.810	19.139	89.4	80.2
7	16:43:03.885	1:05.534	21.338	24.889	19.307	88.5	80.0
8	16:44:11.159	1:07.274	21.693	26.342	19.239	88.1	79.8
9	16:45:16.798	1:05.639	21.655	24.824	19.160	88.6	79.8
10	16:46:22.500	1:05.702	21.240	25.113	19.349	88.1	79.6

Lap	Time of Day	Lap Tm	S1	S2	S3	S2Spd	SFSpd
(40) Ian MORTON							
1	16:36:37.402			26.214	20.142	83.7	76.1
2	16:37:45.928	1:08.526	22.534	25.802	20.190	84.7	76.4
3	16:38:53.267	1:07.339	22.212	25.033	20.094	84.7	76.3
4	16:40:02.665	1:09.398	22.833	26.266	20.299	82.1	76.0
5	16:4						



Bulletin No. _____

SMRC May race meeting

Scottish Classic Sports & Saloon Championship

Knockhill 1.267 miles

Race 12 - 2nd Race

08/05/2022 16:15

Race (11 Laps) started at 16:35:21

Lap	Time of Day	Lap Tm	S1	S2	S3	S2Spd	SFSpd	Lap	Time of Day	Lap Tm	S1	S2	S3	S2Spd	SFSpd
8	16:44:46.030	1:10.071	22.425	26.190	21.456		72.1								
9	16:45:54.783	1:08.753	22.460	25.526	20.767	80.5	72.0								
10	16:47:04.988	1:10.205	22.914	26.683	20.608	82.7	71.5								

(36) David REILLY

1	16:36:42.575			28.132	21.587	75.7	70.3
2	16:37:57.390	1:14.815	24.598	28.266	21.951	77.3	70.6
3	16:39:11.213	1:13.823	24.118	27.976	21.729	75.9	71.2
4	16:40:26.550	1:15.337	26.426	27.692	21.219	78.8	71.3
5	16:41:41.418	1:14.868			21.623	78.1	70.8
6	16:42:55.493	1:14.075			22.631	77.2	70.8
7	16:44:11.304	1:15.811	24.859	28.274	22.678	76.3	71.3
8	16:45:23.972	1:12.668			21.149	78.6	71.6
9	16:46:37.643	1:13.671			21.496	78.5	70.4

(71) Paul BOWERS

1	16:36:36.369			25.826	19.977	87.8	78.0
2	16:37:44.791	1:08.422	22.926	25.909	19.587	89.4	80.1
3	16:38:51.946	1:07.155	22.429	25.159	19.567	89.0	80.5

Clerk of the Course
Sig : Steve Burns Time :
Chief Timekeeper : Ian Sharp (SMART Timing)
Results available at www.smart-timing.co.uk and www.speedhive.com
Printed: 08/05/2022 16:50:40





Bulletin No. _____

SMRC May race meeting

Lapchart

Scottish Classic Sports & Saloon Championship

Knockhill 1.267 miles

Race 12 - 2nd Race

08/05/2022 16:15

Race (11 Laps) started at 16:35:21



Competitors	Laps											
	1	2	3	4	5	6	7	8	9	10	11	
John KINMOND (63)	1	63	63	63	63	63	63	63	63	63	63	63
Alastair BAPTIE (13)	2	13	13	13	13	13	13	13	13	13	78	13
Andrew GRAHAM (78)	3	78	78	78	78	78	78	78	78	78	13	78
Charlie COPE (4)	4	4	73	73	73	73	73	73	73	73	73	73
Elliot PATERSON (73)	5	73	4	4	4	4	4	4	4	4	4	4
Jimmy CROW (51)	6	51	51	51	51	51	51	91	51	91	51	51
Craig HOUSTON (91)	7	91	91	91	91	91	91	51	91	51	91	91
Adam KINMOND (64)	8	64	64	64	69	69	69	64	64	64	64	64
Niki DICKSON (69)	9	69	69	69	64	64	64	69	69	69	69	69
Iain MITCHELL (11)	10	11	11	11	11	11	11	11	11	11	11	11
Paul BOWERS (71)	11	71	71	71	40	40	40	40	40	40	40	40
Ian MORTON (40)	12	40	40	40	66	66	66	66	66	66	66	66
Duncan O'NEILL (66)	13	66	66	66	36	36	36	36	36	36	36	36
David REILLY (36)	14	36	36	36								
-	15											
-	16											
-	17											
-	18											

Clerk of the Course
Sig : Steve Burns Time :
Chief Timekeeper : Ian Sharp (SMART Timing)
Results available at www.smart-timing.co.uk and www.speedhive.com
Printed: 08/05/2022 16:51:22



Scottish Classic Sports and Saloons Championship



Pos	Car No.	Name	Class	Knockhill		Knockhill		Knockhill AC		Cadwell Park		Knokchill		Total	Diff
				10th April	8th May	12th June	16th July	21st August	9th October						
1	4	Charlie COPE	B	26	25	25	25							101	
2	63	John KINMOND	E	20	25	25	25							95	-6
3	11	Iain MITCHELL	A	20	20	25	25							90	-5
4	73	Elliot PATERSON	D	21	21	20	21							83	-7
5	91	Craig HOUSTON	B	20	20	20	20							80	-3
6	78	Andrew GRAHAM	E	14	16	20	16							66	-14
7=	64	Adam KINMOND	D	16	16	16	16							64	-2
7=	40	Ian MORTON	A	14	14	16	20							64	0
9	69	Niki DICKSON	B	14	14	14	16							58	-6
10	51	Jimmy CROW	E	12	14	14	14							54	-4
11	71	Paul BOWERS	A	16	16	20								52	-2
12	27	Mario FERRARI	A	25	25									50	-2
13	2	Alasdair COATES	B	16	16	16								48	-2
14=	88	Shonny PATERSON	E	16	20									36	-12
14=	13	Alastair BAPTIE	E			16	20							36	0
16	77	Tommy GILMARTIN	E	26										26	-10

Scottish XR2 Championship



Pos	Car No.	Name													Total	Diff
			Knockhill	10th April	Knockhill	8th May	Knockhill AC	12th June	Cadwell Park	16th July	Knokchill	21st August	Knokchill	9th October		
			1	2	3	4	5	6	7	8	9	10	11	12		
1	66	Duncan O'NEILL	20	20	20	20									80	
2	36	David REILLY	16	16		16									48	-32

SMRC May race meeting
Sorted on Laps
Scottish Mini Cooper / Mini Cooper S Cup
Knockhill 1.267 miles
Race 131- 3rd Race
08/05/2022 16:40
Race (11 Laps) started at 16:59:51

Pos	No.	Name	Make/Model	CC	Class	Laps	Total Tm	Diff	Best Tm	In Lap	2nd Best
1	65	Jack IRVINE	Mini Cooper	1600	SMN	11	13:34.440		1:02.509	9	1:03.163
2	25	Chad LITTLE	Mini Cooper	1600	SM	11	13:37.015	2.575	1:02.489	9	1:02.947
3	1	Michael WEDDELL	Mini Cooper	1600	SM	11	13:37.716	3.276	1:02.553	9	1:03.084
4	30	Gordon LONG	Mini Cooper	1600	SM	11	13:37.926	3.486	1:02.869	8	1:02.901
5	23	Ian MUNRO	Mini Cooper	1600	SM	11	13:38.094	3.654	1:02.735	8	1:02.936
6	17	Chris COCKBURN	Mini Cooper	1600	SM	11	13:43.900	9.460	1:03.743	4	1:03.995
7	333	Ewan ROBERTSON	Mini Cooper	1600	SMN	11	13:44.242	9.802	1:04.155	9	1:04.293
8	22	Finn MACHE	Mini Cooper	1600	SMN	11	13:44.841	10.401	1:03.791	8	1:04.070
9	18	Daniel PATTERSON	Mini Cooper	1600	SM	11	13:45.177	10.737	1:04.005	8	1:04.060
10	28	David TAYLOR	Mini Cooper	1600	SM	11	13:45.750	11.310	1:03.870	4	1:04.430
11	76	Jamie BROWN	Mini Cooper	1600	SMN	11	13:47.706	13.266	1:04.182	2	1:04.319
12	50	Andrew BELL	Mini Cooper	1600	SM	11	13:47.963	13.523	1:04.496	9	1:04.497

Not classified

DNF	111	Neil HOSE	Mini Cooper	1600	SM	9	11:26.600	DNF	1:02.685	9	1:02.796
DNF	94	Ryan SMITH	Mini Cooper	1600	SM	3	3:17.498	DNF	1:03.149	3	1:03.371

Announcements

Race distance increased to 11 Laps - 2 Laps completed behind the Safety Car

Margin of Victory	Avg. Speed	Best Lap Tm	Best Speed	Best Lap by
2.575	61.600	1:02.489	72.986	25 - Chad LITTLE

Clerk of the Course

Sig : Steve Burns Time :

Chief Timekeeper : Ian Sharp (SMART Timing)

 Results available at www.smart-timing.co.uk and www.speedhive.com

Printed: 08/05/2022 17:15:41

Orbits


SMRC May race meeting

Scottish Mini Cooper / Mini Cooper S Cup

Knockhill 1.267 miles

Race 131- 3rd Race

08/05/2022 16:40

Race (11 Laps) started at 16:59:51

Lap	Time of Day	Lap Tm	S1	S2	S3	S2Spd	SFSpd
(65) Jack IRVINE							
1	17:01:00.545			23.903	19.458	86.9	76.4
2	17:02:04.712	1:04.167	20.714	23.850	19.603	87.6	76.9
3	17:03:07.911	1:03.199			19.628	87.4	76.3
4	17:04:11.238	1:03.327		23.104	19.370	87.2	76.8
5	17:05:17.169	1:05.931	20.343	23.429	22.159	85.9	62.4
6	17:07:24.480	2:07.311	36.822	46.734	43.755	39.2	29.8
7	17:09:12.574	1:48.094	49.524	38.986	19.584	86.1	75.1
8	17:10:16.032	1:03.458	21.101	23.201	19.156	86.9	76.5
9	17:11:18.541	1:02.509	20.154	23.076	19.279	86.8	76.6
10	17:12:22.307	1:03.766	20.195	24.045	19.526	83.8	76.3
11	17:13:25.470	1:03.163	20.492	23.375	19.296	85.6	76.8

Lap	Time of Day	Lap Tm	S1	S2	S3	S2Spd	SFSpd
(25) Chad LITTLE							
1	17:00:59.289				19.571	86.4	76.1
2	17:02:03.526	1:04.237			19.495	85.8	76.3
3	17:03:07.216	1:03.690			19.719	82.6	75.7
4	17:04:10.163	1:02.947			19.205	85.2	76.0
5	17:05:14.071	1:03.908			20.205	85.2	57.7
6	17:07:22.335	2:08.264			43.538	37.7	32.0
7	17:09:12.358	1:50.023	49.728	39.193	21.102	85.7	69.0
8	17:10:16.416	1:04.058			19.124	87.2	77.1
9	17:11:18.905	1:02.489			19.264	86.8	76.5
10	17:12:22.683	1:03.778			19.769	85.2	75.5
11	17:13:28.045	1:05.362			19.830	85.2	75.8

Lap	Time of Day	Lap Tm	S1	S2	S3	S2Spd	SFSpd
(1) Michael WEDDELL							
1	17:00:59.718				19.805	85.5	75.6
2	17:02:04.234	1:04.516			20.097	85.5	75.7
3	17:03:07.755	1:03.521			20.087	86.0	75.8
4	17:04:10.896	1:03.141			19.376	86.3	76.1
5	17:05:16.534	1:05.638			21.713	80.0	60.2
6	17:07:23.407	2:06.873			43.518	38.1	30.3
7	17:09:12.417	1:49.010			20.554	85.9	68.5
8	17:10:15.501	1:03.084			19.157	86.1	76.6
9	17:11:18.054	1:02.553			19.370	85.8	76.3
10	17:12:22.721	1:04.667			19.895	82.6	74.1
11	17:13:28.746	1:06.025			20.408	84.8	73.4

Lap	Time of Day	Lap Tm	S1	S2	S3	S2Spd	SFSpd
(30) Gordon LONG							
1	17:00:59.822			23.741	19.440	86.4	76.2
2	17:02:05.090	1:05.268	21.028	24.071	20.169	87.6	77.2
3	17:03:08.048	1:02.958			19.416	87.6	76.6
4	17:04:11.572	1:03.524		23.207	19.192	87.8	77.6
5	17:05:18.533	1:06.961	20.602	24.425	21.934	80.1	65.1
6	17:07:25.099	2:06.566	36.205	46.751	43.610	39.3	28.3
7	17:09:13.900	1:48.801	49.657	40.006	19.138	86.0	78.1
8	17:10:16.769	1:02.869	20.458	23.306	19.105	88.0	77.8
9	17:11:19.670	1:02.901	20.341	23.192	19.368	87.7	77.0
10	17:12:23.967	1:04.297			20.434	87.3	72.0
11	17:13:28.956	1:04.989		24.187	19.976	86.5	77.7

Lap	Time of Day	Lap Tm	S1	S2	S3	S2Spd	SFSpd
(23) Ian MUNRO							
1	17:00:58.892			23.631	19.632	85.7	73.7
2	17:02:04.368	1:05.476	21.699	23.817	19.960	86.4	76.0
3	17:03:07.972	1:03.604	20.391	23.301	19.912	86.4	75.5
4	17:04:13.915	1:05.943	21.620	24.991	19.332	85.1	75.7
5	17:05:19.324	1:05.409	20.443	24.001	20.965	80.3	63.6
6	17:07:25.917	2:06.593	35.895	47.033	43.665	40.5	29.6
7	17:09:14.579	1:48.662	49.607	39.641	19.414	84.0	76.6
8	17:10:17.314	1:02.765	20.225	23.265	19.245	86.6	76.2
9	17:11:20.250	1:02.936	20.234	23.248	19.454	86.4	75.6
10	17:12:23.620	1:03.370	20.241	23.632	19.497	84.8	75.9
11	17:13:29.124	1:05.504	20.615	24.273	20.616	85.1	75.7

Lap	Time of Day	Lap Tm	S1	S2	S3	S2Spd	SFSpd
(17) Chris COCKBURN							
1	17:01:01.798			24.424	20.017	85.1	75.6
2	17:02:06.947	1:05.149	21.480	23.817	19.852	85.1	74.5
3	17:03:11.386	1:04.439	20.687	23.886	19.866	83.7	74.8
4	17:04:15.129	1:03.743	20.464	23.691	19.588	85.2	74.9
5	17:05:20.662	1:05.533	20.857	24.165	20.511	84.2	64.5
6	17:07:27.740	2:07.078	36.051	47.244	43.783	38.2	28.8
7	17:09:16.444	1:48.704	48.893	40.199	19.612	82.6	74.9

Lap	Time of Day	Lap Tm	S1	S2	S3	S2Spd	SFSpd
8	17:10:20.439	1:03.995	20.486	23.825	19.684	84.3	74.6
9	17:11:24.473	1:04.034	20.682	23.722	19.630	84.2	74.3
10	17:12:29.935	1:05.462	20.836	24.580	20.046	81.9	73.9
11	17:13:34.930	1:04.995	21.031	23.969	19.995	83.5	74.1

Lap	Time of Day	Lap Tm	S1	S2	S3	S2Spd	SFSpd
(333) Ewan ROBERTSON							
1	17:01:02.597			24.819	19.904	85.6	75.9
2	17:02:07.501	1:04.904	21.179	23.918	19.807	86.4	75.7
3	17:03:11.794	1:04.293	20.966	23.839	19.488	85.4	76.8
4	17:04:16.304	1:04.510	20.716	24.187	19.607	84.7	75.7
5	17:05:21.434	1:05.130	20.697	24.286	20.147	86.0	64.3
6	17:07:29.275	2:07.841	36.107	47.411	44.323	39.8	28.4
7	17:09:17.262	1:47.987	48.534	39.827	19.626	84.1	76.6
8	17:10:22.021	1:04.759	20.747	24.307	19.705	84.7	75.7
9	17:11:26.176	1:04.155	20.797	23.706	19.652	85.4	75.1
10	17:12:30.481	1:04.305	20.692	23.901	19.712	85.4	75.3
11	17:13:35.272	1:04.791	20.900	23.913	19.978	85.8	76.0

Lap	Time of Day	Lap Tm	S1	S2	S3	S2Spd	SFSpd
(22) Finn MACHE							
1	17:00:58.894			23.704	19.833	85.3	75.0
2	17:02:02.964	1:04.070	20.984	23.619	19.467	84.6	74.5
3	17:03:07.643	1:04.679	20.496	24.042	20.141	83.4	74.6
4	17:04:14.506	1:06.863			19.679	84.1	74.4
5	17:05:19.792	1:05.286		24.051	20.801	78.0	62.2
6	17:07:26.663	2:06.871	36.115	46.994	43.762	37.9	29.1
7	17:09:15.372	1:48.709	49.465	39.663	19.581	83.5	75.5
8	17:10:19.163	1:03.791	20.394	23.806	19.591	84.4	74.2
9	17:11:23.926	1:04.763	20.562	24.082	20.119	81.2	72.5
10	17:12:29.964	1:06.038	21.007	24.414	20.617	80.2	70.9
11	17:13:35.871	1:05.907	21.665	23.996	20.246	81.4	73.1

Lap	Time of Day	Lap Tm	S1	S2	S3	S2Spd	SFSpd
(18) Daniel PATTERSON							
1	17:01:01.707			24.468	20.146	84.7	73.0
2	17:02:07.604	1:05.897	21.780	23.956	20.161	83.8	72.0
3	17:03:12.769	1:05.165	21.729	23.753	19.683	83.1	74.5
4	17:04:17.211	1:04.442	20.845	23.825	19.772	83.9	73.8
5	17:05:23.552	1:06.341	20.438	24.118	21.785	84.3	55.3
6	17:07:31.694	2:08.142	36.542	47.215	44.385	36.7	23.8
7	17:09:18.367	1:46.673	48.634	38.312	19.727	83.2	74.9
8	17:10:22.372	1:04.005	20.425	23.872	19.708	83.9	75.0
9	17:11:26.903	1:04.531	20.872	23.552	20.107	84.5	72.3
10	17:12:32.147	1:05.244	21.159	24.106	19.979	84.1	72.9
11	17:13:36.207	1:04.060	20.772	23.359	19.929	84.3	72.6

Lap	Time of Day	Lap Tm	S1	S2	S3	S2Spd	SFSpd
(28) David TAYLOR							
1	17:01:02.836			24.031	19.840	85.7	75.7
2	17:02:07.911	1:05.075	21.198	23.917	19.960		

SMRC May race meeting

Scottish Mini Cooper / Mini Cooper S Cup

Knockhill 1.267 miles

Race 131- 3rd Race

08/05/2022 16:40

Race (11 Laps) started at 16:59:51

Lap	Time of Day	Lap Tm	S1	S2	S3	S2Spd	SFSpd	Lap	Time of Day	Lap Tm	S1	S2	S3	S2Spd	SFSpd
4	17:04:18.804	1:04.658	21.111	23.814	19.733	84.8	74.4								
5	17:05:25.575	1:06.771	20.992	24.099	21.680	84.1	45.4								
6	17:07:34.091	2:08.516	36.206	47.883	44.427	35.5	23.0								
7	17:09:20.269	1:46.178	48.286	38.169	19.723	83.7	74.6								
8	17:10:24.766	1:04.497	20.905	23.958	19.634	84.7	75.1								
9	17:11:29.262	1:04.496	20.988	23.831	19.677	84.6	74.7								
10	17:12:34.267	1:05.005	21.193	24.095	19.717	84.5	74.6								
11	17:13:38.993	1:04.726	20.953	23.936	19.837	84.5	75.1								

(111) Neil HOSE

1	17:00:57.575			23.378	19.357	85.5	76.7
2	17:02:00.647	1:03.072	20.381	23.299	19.392	85.7	77.1
3	17:03:03.443	1:02.796	20.269	23.229	19.298	85.7	77.1
4	17:04:06.269	1:02.826	20.254	23.275	19.297	85.8	76.6
5	17:05:12.534	1:06.265	20.382	23.765	22.118	85.7	49.5
6	17:07:21.513	2:08.979	39.120	46.379	43.480	37.0	32.0
7	17:09:11.865	1:50.352	49.943	39.422	20.987	85.1	70.2
8	17:10:14.945	1:03.080	20.698	23.228	19.154	86.1	76.4
9	17:11:17.630	1:02.685	20.281	23.159	19.245	86.6	76.3

(94) Ryan SMITH

1	17:01:02.008			23.980	19.594	84.9	76.4
2	17:02:05.379	1:03.371	20.881	23.175	19.315	86.5	77.2
3	17:03:08.528	1:03.149	20.303	23.326	19.520	86.5	76.7

Clerk of the Course

Sig : Steve Burns Time :

Chief Timekeeper : Ian Sharp (SMART Timing)

Results available at www.smart-timing.co.uk and www.speedhive.com

Printed: 08/05/2022 17:16:17

Orbits





Bulletin No. _____

SMRC May race meeting

Lapchart


Scottish Mini Cooper / Mini Cooper S Cup

Knockhill 1.267 miles

Race 131- 3rd Race

08/05/2022 16:40

Race (11 Laps) started at 16:59:51



Competitors	Laps											
	1	2	3	4	5	6	7	8	9	10	11	
Neil HOSE (111)	1	111	111	111	111	111	111	111	111	111	65	65
Ian MUNRO (23)	2	23	22	25	25	25	25	25	1	1	25	25
Finn MACHE (22)	3	22	25	22	1	1	1	1	65	65	1	1
Chad LITTLE (25)	4	25	1	1	65	65	65	65	25	25	23	30
Michael WEDDELL (1)	5	1	23	65	30	30	30	30	30	30	30	23
Gordon LONG (30)	6	30	65	23	23	23	23	23	23	23	17	17
Jack IRVINE (65)	7	65	30	30	22	22	22	22	22	22	22	333
Daniel PATTERSON (18)	8	18	94	94	17	17	17	17	17	17	333	22
Chris COCKBURN (17)	9	17	17	17	333	333	333	333	333	333	28	18
Ryan SMITH (94)	10	94	333	333	28	28	28	28	18	18	18	28
Ewan ROBERTSON (333)	11	333	18	18	18	18	18	18	28	28	76	76
David TAYLOR (28)	12	28	28	28	76	76	76	76	76	76	50	50
Jamie BROWN (76)	13	76	76	76	50	50	50	50	50	50		
Andrew BELL (50)	14	50	50	50								

Clerk of the Course
Sig : Steve Burns Time :
Chief Timekeeper : Ian Sharp (SMART Timing)
Results available at www.smart-timing.co.uk and www.speedhive.com
Printed: 08/05/2022 17:16:53



Orbits

Scottish Mini Cooper Cup (Newcomers)



Pos	Car No.	Name	Knockhill			Knockhill			Knockhill AC			Cadwell Park			Knockhill			Knockhill			Total	Diff
			1	2	3	4	5	6	7	8	9	10	11	12	12a	14	15	16	17	18		
1	65	Jack IRVINE	25	25	25	25	25	25													150	
2	22	Finn MACHE	20	20	20	20	20	16													116	-34
3	333	Ewan ROBERTSON	16	14	14	16	16	20													96	-20
4	777	Ian HOGGINS	14	16	16																46	-50

Scottish Mini Cooper S



Pos	Car No.	Name													Total	Diff
			Knockhill	10th April	Knockhill	8th May	Knockhill AC	12th June	Cadwell Park	16th July	Knokchill	21st August	Knokchill	9th October		
			1	2	3	4	5	6	7	8	9	10	11	12		
1	95	Craig BLAKE	25	20		25									70	
2	5	Andrew LAMONT	20	16	20	16									72	2
3	97	Jamie BLAKE	16		25	20									61	-11
4	19	Christopher WATT			16	14									30	-31