# **BTRDA Rallycross Championship**

# **Round 5 - Blyton Park**

26<sup>th</sup> June 2022



















# S.M.A.R.T **Scottish Motorsports Automatic Race Timing** Telephone: 01896 – 752447

Ravenslea, Melrose Road, Galashiels, TD1 2AT





Sorted on Laps

All Classes Blyton 0.808 miles

26/06/2022 10:15

Race 1 - Production 4x4 - Heat 1
Race (3 Laps) started at 10:47:42

Pos	No.	Name	Make/Model	CC	Class	Laps	<b>Total Tm</b>	Diff	Best Tm	In Lap	Best Speed
1	193	Christopher BAKER	Subaru Impreza	2000T	P4	3	3:19.644		1:06.822	2	43.520
2	888	Tomasz RAMANAUSKAS	Mitsubishi Lancer EVO4	2000T	P4	3	3:21.107	1.463	1:07.101	2	43.339
3	11	Paul DAVIS	Subaru Impreza Sti	2000T	P4	3	3:21.801	2.157	1:06.898	3	43,470

Margin of Victory Avg. Speed Best Lap Tm Best Speed Best Lap by

1.463 43.699 1:06.822 43.520 193 - Christopher BAKER

Clerk of the Course

Sig: Time:

**Chief Timekeeper: Ian Sharp (SMART Timing)** 

Results available at www.smart-timing.co.uk and www.speedhive.com

Printed: 26/06/2022 10:52:21








Race 1 - Production 4x4 - Heat 1

**All Classes** 

Blyton 0.808 miles 26/06/2022 10:15



_	(a									ч-	_=_'
касе (	(3 Laps) s	tarted a	t 10:47:42								
Lap	Lap Tm	Diff	Time of Day	Lap	Lap Tm	Diff	Time of Day	Lap	Lap Tm	Diff	Time of Day
(193) Chris	topher BAKER										
1	tophor Britter		10:48:47.173								
2	1:06.822		10:49:53.995								
3	1:07.754	+0.932	10:51:01.749								
(888) Toma	ısz RAMANAUSK	AS									
1			10:48:48.098								
2	1:07.101		10:49:55.199								
3	1:08.013	+0.912	10:51:03.212								
(11) Paul D	AVIS										
1			10:48:48.726								
2	1:08.282	+1.384	10:49:57.008								
3	1:06.898		10:51:03.906								

**Clerk of the Course** 

Sig:

Time: **Chief Timekeeper: Ian Sharp (SMART Timing)** 

Results available at www.smart-timing.co.uk and www.speedhive.com

Printed: 26/06/2022 10:53:07







Lapchart


**All Classes** 

Race 1 - Production 4x4 - Heat 1

Race (3 Laps) started at 10:47:42

Blyton 0.808 miles

26/06/2022 10:15



Competitors		Lap	s	
		1	2	3
Christopher BAKER (193)	1	193	193	193
Tomasz RAMANAUSKAS (888)	2	888	888	888
Paul DAVIS (11)	3	11	11	11

Clerk of the Course Orbits

Sig: Time:

**Chief Timekeeper: Ian Sharp (SMART Timing)** 

Results available at www.smart-timing.co.uk and www.speedhive.com

Printed: 26/06/2022 10:54:09









Sorted on Laps

All Classes

Race 2 - Production - Heat 1a

Race (3 Laps) started at 10:52:47

Blyton 0.808 miles

26/06/2022 10:22

10:2			
ff	Best Tm	In Lap	Best Speed
	1:10.211	3	41.419
760	1:09.636	2	41 761

Pos	No.	Name	Make/Model	CC	Class	Laps	Total Tm	Diff	Best Tm	In Lap	<b>Best Speed</b>
1	100	Mark HENRY	Alfa Romeo 147	1800	PC C	3	3:28.824		1:10.211	3	41.419
2	72	Cai MAINWARING	Peugeot 106 GTi	1600 16v	PC B	3	3:30.584	1.760	1:09.636	3	41.761
3	284	James ASHE	Citroen C2 VTS	1600 16v	PC B	3	3:41.148	12.324	1:13.999	3	39.299
4	606	Samual NOYE	Citroen Saxo VTS	1600 16V	PC B	3	3:42.110	13.286	1:13.418	3	39.610
5	401	Charlie TITCOMBE	Citroen Saxo VTS	1600 16v	PC B	3	4:12.689	43.865	1:10.689	2	41.139

Margin of Victory Avg. Speed Best Lap Tm Best Speed Best Lap by

1.760 41.778 1:09.636 41.761 72 - Cai MAINWARING

Clerk of the Course

Sig: Time:

**Chief Timekeeper: Ian Sharp (SMART Timing)** 

Results available at www.smart-timing.co.uk and www.speedhive.com

Printed: 26/06/2022 10:58:35










**All Classes** 

Race 2 - Production - Heat 1a

Race (3 Laps) started at 10:52:47

Blyton	0.808	miles
	_	_

26/06/2022 10:22



Lap	Lap Tm	Diff	Time of Day	Lap	Lap Tm	Diff	Time of Day		Lap	Lap Tm	Diff	Time of Da
(100) Mark	HENRY											
1			10:53:55.492									
2	1:10.598	+0.387	10:55:06.090									
3	1:10.211		10:56:16.301									
(72) Cai M	AINWARING											
1			10:53:56.257									
2	1:12.168	+2.532	10:55:08.425									
3	1:09.636		10:56:18.061									
(284) Jame	es ASHE											
1			10:54:00.571									
2	1:14.055	+0.056	10:55:14.626									
3	1:13.999		10:56:28.625									
(606) Samı	ual NOYE											
1			10:53:58.601									
2	1:17.568	+4.150	10:55:16.169									
3	1:13.418		10:56:29.587									
(401) Charl	lie TITCOMBE											
1			10:53:57.430									
2	1:10.689		10:55:08.119									
3	1:52.047	+41.358	10:57:00.166									
								ı				

**Clerk of the Course** 

Sig: Time:

**Chief Timekeeper: Ian Sharp (SMART Timing)** 

Results available at www.smart-timing.co.uk and www.speedhive.com

Printed: 26/06/2022 10:59:09









Lapchart


**All Classes** 

Race 2 - Production - Heat 1a

Race (3 Laps) started at 10:52:47

Blyton 0.808 miles

26/06/2022 10:22



Competitors		Lap	s	
		1	2	3
Mark HENRY (100)	1	100	100	100
Cai MAINWARING (72)	2	72	401	72
Charlie TITCOMBE (401)	3	401	72	284
Samual NOYE (606)	4	606	284	606
James ASHE (284)	5	284	606	401

Clerk of the Course Orbits

Sig: Time:

**Chief Timekeeper: Ian Sharp (SMART Timing)** 

Results available at www.smart-timing.co.uk and www.speedhive.com

Printed: 26/06/2022 11:00:00










Sorted on Laps

All Classes Blyton 0.808

Race 3 - Production - Heat 1b - Re-Start

Race (3 Laps) started at 11:33:16



Pos	No.	Name	Make/Model	CC	Class	Laps	Total Tm	Diff	Best Tm	In Lap	<b>Best Speed</b>
1	644	Karl JARVIS	Citroen Saxo VTS	1600 16v	PC B	3	3:21.754		1:07.411	2	43.140
2	626	Martin PETERS	Citreon Saxo VTS	160016v	PC B	3	3:22.818	1.064	1:07.623	3	43.004
3	212	Daniel COFIELD	Peugeot 206 GTi	2000	PC C	3	3:28.752	6.998	1:09.229	3	42.007
4	178	Ryan GREEN	Ford Fiesta Mk6	1600 16v	PC B	3	3:39.687	17.933	1:14.051	2	39.271
Not c	lassifie	ed									
DNS	7	Charley MORONEY	Citroen Saxo VTS	1600 16v	PC B			DNS		0	-

#### **Announcements**

RED FLAG on Lap 3 - Race re-started. Car No.7 - Did not take re-start

Margin of Victory	Avg. Speed	Best Lap Tm	Best Speed	Best Lap by	
1.064	43.242	1:07.411	43.140	644 - Karl JARVIS	

**Clerk of the Course** 

Sig: Time:

**Chief Timekeeper: Ian Sharp (SMART Timing)** 

Results available at www.smart-timing.co.uk and www.speedhive.com

Printed: 26/06/2022 11:38:53









Diff

Time of Day

### **BTRDA Clubmans Rallycross - Round 5**

Race 3 - Production - Heat 1b - Re-Start

at 1b - Re-Start 26/06/2022 10:30

Blyton 0.808 miles

Lap

Lap Tm

Race (3 Laps) started at 11:33:16

**All Classes** 

p	Lap Tm	Diff	Time of Day	Lap	Lap Tm	Diff	Time of
arl 、	JARVIS						
1			11:34:22.739				
2	1:07.411		11:35:30.150				
3	1:08.430	+1.019	11:36:38.580				
) Marti	n PETERS						
1			11:34:23.994				
2	1:08.027	+0.404	11:35:32.021				
3	1:07.623		11:36:39.644				
12) Danie	el COFIELD						
1			11:34:26.787				
2	1:09.562	+0.333	11:35:36.349				
3	1:09.229		11:36:45.578				
78) Rvan	GREEN						
			11:34:28.382				
1			11.34.20.302				
1 2	1:14.051		11:35:42.433				

Clerk of the Course Orbit

Sig: Time:

**Chief Timekeeper: Ian Sharp (SMART Timing)** 

Results available at www.smart-timing.co.uk and www.speedhive.com

Printed: 26/06/2022 11:41:21









Lapchart

Blyton 0.808 miles **All Classes** 

26/06/2022 10:30 Race 3 - Production - Heat 1b - Re-Start

Race (3 Laps) started at 11:33:16

Competitors Laps Karl JARVIS (644) 1 644 644 644 Martin PETERS (626) 2 626 626 626 Daniel COFIELD (212) 3 212 212 212 Ryan GREEN (178) 4 178 178 178

**Clerk of the Course** Orbits

Time: Sig:

**Chief Timekeeper: Ian Sharp (SMART Timing)** 

Results available at www.smart-timing.co.uk and www.speedhive.com

Printed: 26/06/2022 11:42:07









**Sorted on Laps** 


**All Classes** 

Race 4 - Modified - Heat 1

Race (3 Laps) started at 11:13:59

Blyton 0.808 miles

26/06/2022 10:36



Pos	No.	Name	Make/Model	СС	Class	Laps	Total Tm	Diff	Best Tm	In Lap	Best Speed
1	218	Alex FLETCHER	Honda Civic Type R	2000	М	3	3:31.987		1:10.399	2	41.309
2	744	Alan LAIDLER	Citroen Saxo VTS	1600 16v	М	3	3:34.109	2.122	1:11.495	3	40.675

Margin of Victory Avg. Speed Best Lap Tm Best Speed Best Lap by

1:10.399

41.309

Clerk of the Course

2.122

Sig: Time:

**Chief Timekeeper: Ian Sharp (SMART Timing)** 

Results available at www.smart-timing.co.uk and www.speedhive.com

41.155

Printed: 26/06/2022 11:18:35



218 - Alex FLETCHER







**All Classes** 

Race 4 - Modified - Heat 1

Blyton 0.808 miles



Race (	(3 Laps) s	tarted a	t 11:13:59								
Lap	Lap Tm	Diff	Time of Day	Lap	Lap Tm	Diff	Time of Day	Lap	Lap Tm	Diff	Time of Day
(218) Alex F	FLETCHER										
1			11:15:08.574								
2	1:10.399		11:16:18.973								
3	1:12.310	+1.911	11:17:31.283								
(744) Alan I	LAIDLER										
1			11:15:10.258								
2	1:11.652	+0.157	11:16:21.910								
3	1:11.495		11:17:33.405								

**Clerk of the Course** 

Sig:

Time: **Chief Timekeeper: Ian Sharp (SMART Timing)** 

Results available at www.smart-timing.co.uk and www.speedhive.com Printed: 26/06/2022 11:19:10









Lapchart

**All Classes** 

Race 4 - Modified - Heat 1

Race (3 Laps) started at 11:13:59

Blyton 0.808 miles

26/06/2022 10:36



 Competitors
 Laps

 1
 2
 3

 Alex FLETCHER (218)
 1
 218
 218
 218

 Alan LAIDLER (744)
 2
 744
 744
 744

**Clerk of the Course** 

Sig: Time:

**Chief Timekeeper: Ian Sharp (SMART Timing)** 

Results available at www.smart-timing.co.uk and www.speedhive.com

Printed: 26/06/2022 11:20:08











Sorted on Laps

All Classes Blyton 0.808 miles

Race 5 - Super Modified - Heat 1a

Race (3 Laps) started at 11:19:33

26/06/2022 10:43

Pos	No.	Name	Make/Model	CC	Class	Laps	Total Tm	Diff	Best Tm	In Lap	<b>Best Speed</b>
1	168	Darren BLEASDALE	Vauxhall VX220	2000T	SM 3	3	3:13.093		1:03.481	3	45.810
2	62	Phil CHICKEN	Citroen C2	1600	SM 1	3	3:20.145	7.052	1:05.821	3	44.182
Not c	lassifie	ed									
DNF	48	Todd CROOKS	BMW Mini Cooper S	1600T	SM 3	2	2:11.016	DNF	1:04.766	2	44.901
DNF	704	Dale FORD	Vauxhall Corsa	2000	SM 2	2	2:29.339	DNF	1:21.873	2	35.519

Margin of Victory Avg. Speed Best Lap Tm Best Speed Best Lap by

7.052 45.182 1:03.481 45.810 168 - Darren BLEASDALE

Clerk of the Course

Sig: Time:

**Chief Timekeeper: Ian Sharp (SMART Timing)** 

Results available at www.smart-timing.co.uk and www.speedhive.com

Printed: 26/06/2022 11:24:13





**All Classes** 








#### **BTRDA Clubmans Rallycross - Round 5**

Race 5 - Super Modified - Heat 1a

Race (3 Laps) started at 11:19:33

26/06/2022 10:43



Lap	Lap Tm	Diff	Time of Day	Lap	Lap Tm	Diff	Time of Day	ı	Lap	Lap Tm	Diff	Time of Day
(168) Darre	en BLEASDALE											
1			11:20:38.507									
2	1:05.043	+1.562	11:21:43.550									
3	1:03.481	1.002	11:22:47.031									
(62) Phil Ch	HICKEN											
1	-		11:20:41.803									
2	1:06.459	+0.638	11:21:48.262									
3	1:05.821	0.000	11:22:54.083									
(48) Todd C	CROOKS											
1			11:20:40.188									
2	1:04.766		11:21:44.954									
(704) Dale	FORD											
1			11:20:41.404									
2	1:21.873		11:22:03.277									

**Clerk of the Course** 

Sig: Time:

**Chief Timekeeper: Ian Sharp (SMART Timing)** 

Results available at www.smart-timing.co.uk and www.speedhive.com

Printed: 26/06/2022 11:24:47











Lapchart


**All Classes** 

Race 5 - Super Modified - Heat 1a

Race (3 Laps) started at 11:19:33

Blyton 0.808 miles

26/06/2022 10:43



Competitors		Lap	s		
		1	2	3	
Darren BLEASDALE (168)	1	168	168	168	
Todd CROOKS (48)	2	48	48	62	
Dale FORD (704)	3	704	62	_	
Phil CHICKEN (62)	4	62	704		

Clerk of the Course Orbits

Sig: Time:

**Chief Timekeeper: Ian Sharp (SMART Timing)** 

Results available at www.smart-timing.co.uk and www.speedhive.com

Printed: 26/06/2022 11:25:24











Sorted on Laps

All Classes Blyton 0.808 miles

Race 6 - Super Modified - Heat 1b 26/06/202

Race (3 Laps) started at 11:27:59

Diff I	Best Tm	In Lap	Best S	Speed
	<u>пи</u>	10		
<b>22 10:50</b>				

Pos	No.	Name	Make/Model	CC	Class Laps	<b>Total Tm</b>	Diff	<b>Best Tm</b>	In Lap	<b>Best Speed</b>
1	25	Darren SCOTT	Citroen C2 S1600	1600	SM 1 <b>3</b>	3:12.767		1:04.230	2	45.276
2	219	Gary COOK	Honda Civic Type R	2000	SM 2 <b>3</b>	3:16.119	3.352	1:04.628	2	44.997
3	61	Michelle SWALLOW	Porsche Boxster	2700	SM 3 <b>3</b>	3:36.004	23.237	1:08.187	3	42.649

Margin of Victory Avg. Speed Best Lap Tm Best Speed Best Lap by

1:04.230

Clerk of the Course

3.352

Sig: Time:

**Chief Timekeeper: Ian Sharp (SMART Timing)** 

Results available at www.smart-timing.co.uk and www.speedhive.com

45.258

Printed: 26/06/2022 11:43:18

Since 1938

45.276



25 - Darren SCOTT



**All Classes** 








#### **BTRDA Clubmans Rallycross - Round 5**

Race 6 - Super Modified - Heat 1b

Race (3 Laps) started at 11:27:59

26/06/2022 10:50





Lap	Lap Tm	Diff	Time of Day	Lap	Lap Tm	Diff	Time of Day	Ī	Lap	Lap Tm	Diff	Time of Day
(25) Darrer	n SCOTT											
1			11:29:03.434									
2	1:04.230		11:30:07.664									
3	1:04.742	+0.512	11:31:12.406									
(219) Gary	COOK											
1			11:29:04.820									
2	1:04.628		11:30:09.448									
3	1:06.310	+1.682	11:31:15.758									
(61) Michel	lle SWALLOW											
1			11:29:17.364									
2	1:10.092	+1.905	11:30:27.456									
3	1:08.187		11:31:35.643									
_												
								1				

**Clerk of the Course** 

Sig: Time:

**Chief Timekeeper: Ian Sharp (SMART Timing)** 

Results available at www.smart-timing.co.uk and www.speedhive.com

Printed: 26/06/2022 11:43:56











Lapchart


**All Classes** 

Race 6 - Super Modified - Heat 1b

Race (3 Laps) started at 11:27:59

Blyton 0.808 miles

26/06/2022 10:50



Competitors		Lap	s	
		1	2	3
Darren SCOTT (25)	1	25	25	25
Gary COOK (219)	2	219	219	219
Michelle SWALLOW (61)	3	61	61	61

Clerk of the Course Orbits

Sig: Time:

**Chief Timekeeper: Ian Sharp (SMART Timing)** 

Results available at www.smart-timing.co.uk and www.speedhive.com

Printed: 26/06/2022 11:44:43









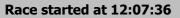


Sorted on Laps

All Classes Blyton 0.808 miles

Race 7 - BMW Mini - Heat 1a

26/06/2022 10:57



Pos	No.	Name	Make/Model	CC	Class	Laps	<b>Total Tm</b>	Diff	Best Tm	In Lap	Best Speed
1	18	Andrew HAWKES	BMW Mini Cooper S	1600S	BM	3	3:23.481		1:07.791	3	42.898
2	65	Andy BENNETT	BMW Mini Cooper S	1600S	BM	3	3:28.353	4.872	1:09.789	3	41.670
3	89	Stephen BLEASDALE	BMW Mini Cooper S	1600S	BM	3	3:29.261	5.780	1:09.481	3	41.854
4	12	Harvey HARMAN	BMW Mini Cooper S	1600S	BM	3	3:30.940	7.459	1:09.772	2	41.680
5	581	Harrison BARNES	BMW Mini Cooper S	1600S	BM	3	3:45.570	22.089	1:08.675	2	42.346

Margin of Victory Avg. Speed Best Lap Tm Best Speed Best Lap by

4.872 42.875 1:07.791 42.898 18 - Andrew HAWKES

Clerk of the Course

Sig: Time:

**Chief Timekeeper: Ian Sharp (SMART Timing)** 

Results available at www.smart-timing.co.uk and www.speedhive.com

Printed: 26/06/2022 12:12:15












Race 7 - BMW Mini - Heat 1a

26/06/2022 10:57



Time of Day

#### Race started at 12:07:36

**All Classes** 

Lap	Lap Tm	Diff	Time of Day	Lap	Lap Tm	Diff	Time of Day	Lap	Lap Tm
(18) Andrev	w HAWKES								
1			12:08:42.188						
2	1:09.549	+1.758	12:09:51.737						
3	1:07.791		12:10:59.528						
(65) Andy E	BENNETT								
1			12:08:44.762						
2	1:09.849	+0.060	12:09:54.611						
3	1:09.789		12:11:04.400						
(89) Stephe	en BLEASDALE								
1			12:08:45.540						
2	1:10.287	+0.806	12:09:55.827						
3	1:09.481		12:11:05.308						
(12) Harve	y HARMAN								
1			12:08:47.197						
2	1:09.772		12:09:56.969						
3	1:10.018	+0.246	12:11:06.987						
(581) Harri	son BARNES								
1			12:09:03.792						
2	1:08.675		12:10:12.467						
3	1:09.150	+0.475	12:11:21.617						

**Clerk of the Course** Orbits

Sig: Time:

**Chief Timekeeper: Ian Sharp (SMART Timing)** 

Results available at www.smart-timing.co.uk and www.speedhive.com

Printed: 26/06/2022 12:12:58











Lapchart

**All Classes** 

Race 7 - BMW Mini - Heat 1a

Race started at 12:07:36

Blyton 0.808 miles

26/06/2022 10:57



Competitors	Laps					
		1	2	3		
Andrew HAWKES (18)	1	18	18	18		
Andy BENNETT (65)	2	65	65	65		
Stephen BLEASDALE (89)	3	89	89	89		
Harvey HARMAN (12)	4	12	12	12		
Harrison BARNES (581)	5	581	581	581		

Clerk of the Course Orbits

Sig: Time:

**Chief Timekeeper: Ian Sharp (SMART Timing)** 

Results available at www.smart-timing.co.uk and www.speedhive.com

Printed: 26/06/2022 12:13:42











Sorted on Laps

All Classes Blyton 0.808 miles

Race 8 - BMW Mini - Heat 1b 26/06/2022 11:04

Race (3 Laps) started at 12:12:58

Pos	No.	Name	Make/Model	СС	Class	Laps	Total Tm	Diff	Best Tm	In Lap	Best Speed
1	614	Abbie McGUINNESS	BMW Mini Cooper S	1600S	BM	3	3:19.445		1:07.063	2	43.363
2	34	Nick ABBOTT	BMW Mini Cooper S	1600S	BM	3	3:19.891	0.446	1:07.191	2	43.281
3	56	Ansko PITKANEN	BMW Mini Cooper S	1600S	BM	3	3:34.096	14.651	1:11.232	2	40.825
4	51	Wesley WICKENS	BMW Mini Cooper S	1600S	BM	3	3:35.946	16.501	1:08.298	3	42.579
5	55	Michael AMLIN	BMW Mini Cooper S	1600S	BM	3	3:42.055	22.610	1:11.283	3	40.796

Margin of Victory Avg. Speed Best Lap Tm Best Speed Best Lap by

0.446 43.743 1:07.063 43.363 614 - Abbie McGUINNESS

Clerk of the Course

Sig: Time:

**Chief Timekeeper: Ian Sharp (SMART Timing)** 

Results available at www.smart-timing.co.uk and www.speedhive.com

Printed: 26/06/2022 12:17:25





**All Classes** 








### **BTRDA Clubmans Rallycross - Round 5**

Race 8 - BMW Mini - Heat 1b

Race (3 Laps) started at 12:12:58

Blyton 0.808 miles 26/06/2022 11:04



	(°											
Lap	Lap Tm	Diff	Time of Day	Lap	Lap Tm	Diff	Time of Day		Lap	Lap Tm	Diff	Tim
(614) Abbie	e McGUINNESS											
1			12:14:03.580									
2	1:07.063		12:15:10.643									
3	1:07.477	+0.414	12:16:18.120									
(34) Nick A	BBOTT											
1			12:14:04.180									
2	1:07.191		12:15:11.371									
3	1:07.195	+0.004	12:16:18.566									
(56) Ansko	PITKANEN											
1			12:14:09.621									
2	1:11.232		12:15:20.853									
3	1:11.918	+0.686	12:16:32.771									
(51) Wesley	y WICKENS											
1	•		12:14:16.764									
2	1:09.559	+1.261	12:15:26.323									
3	1:08.298		12:16:34.621									
(55) Michae	el AMLIN											
1			12:14:14.256									
2	1:15.191	+3.908	12:15:29.447									
3	1:11.283		12:16:40.730									
								1				

**Clerk of the Course** 

Sig: Time:

**Chief Timekeeper: Ian Sharp (SMART Timing)** 

Results available at www.smart-timing.co.uk and www.speedhive.com

Printed: 26/06/2022 12:17:53











Lapchart

**All Classes** 

Race 8 - BMW Mini - Heat 1b

Race (3 Laps) started at 12:12:58

Blyton 0.808 miles

26/06/2022 11:04



Competitors		Lap	s	
		1	2	3
Abbie McGUINNESS (614)	1	614	614	614
Nick ABBOTT (34)	2	34	34	34
Ansko PITKANEN (56)	3	56	56	56
Michael AMLIN (55)	4	55	51	51
Wesley WICKENS (51)	5	51	55	55

Clerk of the Course Orbits

Sig: Time:

**Chief Timekeeper: Ian Sharp (SMART Timing)** 

Results available at www.smart-timing.co.uk and www.speedhive.com

Printed: 26/06/2022 12:18:24











Sorted on Laps

All Classes

Race 9 - Classic - Heat 1a

Blyton 0.808 miles 26/06/2022 11:11

Race (3 Laps) started at 12:18:16

Pos	No.	Name	Make/Model	CC	Class	Laps	Total Tm	Diff	Best Tm	In Lap	Best Speed
1	183	Jamie McBAIN	Peugeot 205 GTi	1998	C 2	3	3:17.096		1:06.200	2	43.929
2	13	Ryan STUTCHBURY	Peugeot 205 GTi	1900	C 2	3	3:17.515	0.419	1:05.406	2	44.462
3	24	Thomas EDMUNDS	Vauxhall Corsa B	1600	C 2	3	3:23.288	6.192	1:06.525	3	43.714
4	17	David EWIN	Ford Fiesta Evo	2000T	C 4	3	3:33.291	16.195	1:11.765	3	40.522
5	422	Helen CROOKS	Classic Mini	1275	C 1	3	3:48.552	31.456	1:16.041	2	38.244

Margin of Victory Avg. Speed Best Lap Tm Best Speed Best Lap by

0.419 44.264 1:05.406 44.462 13 - Ryan STUTCHBURY

Clerk of the Course

Sig: Time:

**Chief Timekeeper: Ian Sharp (SMART Timing)** 

Results available at www.smart-timing.co.uk and www.speedhive.com

Printed: 26/06/2022 12:23:18












**All Classes** 

Race 9 - Classic - Heat 1a

Race (3 Laps) started at 12:18:16

Blyton 0.808 miles

26/06/2022 11:11



Lap	Lap Tm	Diff	Time of Day	Lap	Lap Tm	Diff	Time of Day	Lap	Lap Tm	Diff	Time of Day
(183) Jamie	e McBAIN										
1			12:19:20.959								
2	1:06.200		12:20:27.159								
3	1:06.743	+0.543	12:21:33.902								
(13) Ryan S	STUTCHBURY										
1			12:19:22.454								
2	1:05.406		12:20:27.860								
3	1:06.461	+1.055	12:21:34.321								
(24) Thoma	as EDMUNDS										
1			12:19:25.589								
2	1:07.980	+1.455	12:20:33.569								
3	1:06.525		12:21:40.094								
(17) David I	FWIN										
1			12:19:25.305								
2	1:13.027	+1.262	12:20:38.332								
3	1:11.765	1.202	12:21:50.097								
(400)	000010										
(422) Helen	1 CROOKS		10 10 00 005								
1			12:19:32.295								
2	1:16.041		12:20:48.336								
3	1:17.022	+0.981	12:22:05.358								

Clerk of the Course

Sig: Time:

**Chief Timekeeper: Ian Sharp (SMART Timing)** 

Results available at www.smart-timing.co.uk and www.speedhive.com

Printed: 26/06/2022 12:24:00



Orbits









Lapchart


**All Classes** 

Race 9 - Classic - Heat 1a

Race (3 Laps) started at 12:18:16

Blyton 0.808 miles

26/06/2022 11:11



Competitors		Lap	s	
		1	2	3
Jamie McBAIN (183)	1	183	183	183
Ryan STUTCHBURY (13)	2	13	13	13
David EWIN (17)	3	17	24	24
Thomas EDMUNDS (24)	4	24	17	17
Helen CROOKS (422)	5	422	422	422

Clerk of the Course Orbits

Sig: Time:

**Chief Timekeeper: Ian Sharp (SMART Timing)** 

Results available at www.smart-timing.co.uk and www.speedhive.com

Printed: 26/06/2022 12:24:53







Vauxhall Nova





**BTRDA Clubmans Rallycross - Round 5** 

**Sorted on Laps** 

**All Classes** 

Race 10 - Classic - Heat 1b

501 David ATTIWELL


Race (3 Laps) started at 12:23:24

Blyton 0.808 miles

3.541

26/06/2022 11:18

3:20.654



44.123

**1:05.909** 2

Pos	No.	Name	Make/Model	СС	Class	Laps	Total Tm	Diff	Best Tm	In Lap	Best Speed
1	99	John CROSS	Lancia Stratos R	2800	C 3	3	3:17.113		1:06.778	3	43.548
2	331	David CROCKETT	Vauxhall Chevette	2000	C 2	3	3:18.462	1.349	1:06.816	3	43.524
3	70	Richard MORONEY	Ford Escort	1998	C 2	3	3:19.899	2.786	1:07.265	2	43.233

C 2

3

1600

**Margin of Victory** Avg. Speed **Best Lap Tm Best Speed Best Lap by** 

1.349 44.260 1:05.909 44.123 501 - David ATTIWELL

Clerk of the Course

Sig: Time:

**Chief Timekeeper: Ian Sharp (SMART Timing)** 

Results available at www.smart-timing.co.uk and www.speedhive.com

Printed: 26/06/2022 12:27:15












**All Classes** 

Race 10 - Classic - Heat 1b

Race (3 Laps) started at 12:23:24

Blyton 0.808 miles



Lap	Lap Tm	Diff	Time of Day	Lap	Lap Tm	Diff	Time of Day	I	Lap	Lap Tm	Diff	Time of Day
(99) John C	CROSS											
1			12:24:28.094									
2	1:06.866	+0.088	12:25:34.960									
3	1:06.778		12:26:41.738									
(331) David	CROCKETT											
1			12:24:28.852									
2	1:07.419	+0.603	12:25:36.271									
3	1:06.816		12:26:43.087									
(70) Richard	d MORONEY											
1			12:24:29.628									
2	1:07.265		12:25:36.893									
3	1:07.631	+0.366	12:26:44.524									
(501) David	ATTIWELL											
1			12:24:31.535									
2	1:05.909		12:25:37.444									
3	1:07.835	+1.926	12:26:45.279									

**Clerk of the Course** 

Sig: Time:

**Chief Timekeeper: Ian Sharp (SMART Timing)** 

Results available at www.smart-timing.co.uk and www.speedhive.com

Printed: 26/06/2022 12:27:39











Lapchart


**All Classes** 

Race 10 - Classic - Heat 1b

Race (3 Laps) started at 12:23:24

Blyton 0.808 miles

26/06/2022 11:18



Competitors		Lap	s	
		1	2	3
John CROSS (99)	1	99	99	99
David CROCKETT (331)	2	331	331	331
Richard MORONEY (70)	3	70	70	70
David ATTIWELL (501)	4	501	501	501

Clerk of the Course Orbits

Sig: Time:

**Chief Timekeeper: Ian Sharp (SMART Timing)** 

Results available at www.smart-timing.co.uk and www.speedhive.com

Printed: 26/06/2022 12:28:16








Sorted on Laps

All Classes Blyton 0.808 miles

26/06/2022 11:25



Race (3 Laps) started at 12:28:39

Race 11 - Juniors - Heat 1

Pos	No.	Name	Make/Model	CC	Class	Laps	<b>Total Tm</b>	Diff	Best Tm	In Lap	<b>Best Speed</b>
1	5	Will OVENDEN	Suzuki Swift	1328	J	3	3:33.070		1:10.250	3	41.396
2	326	Corey PADGETT	Suzuki Swift	1300	J	3	3:36.473	3.403	1:12.279	3	40.234
3	10	Tyler McALPINE	Suzuki Swift	1300	J	3	3:40.212	7.142	1:11.902	3	40.445
4	927	Owen ROBBINS	Suzuki Swift	1300	J	3	3:48.543	15.473	1:12.705	2	39.998
5	59	Holly WOOLLEY	Suzuki Swift	1300	J	3	3:57.283	24.213	1:19.022	2	36.801
6	81	James HAWKES	Suzuki Swift	1300	J	3	4:05.795	32,725	1:20.380	2	36.179

 Margin of Victory
 Avg. Speed
 Best Lap Tm
 Best Speed
 Best Lap by

 3.403
 40.945
 1:10.250
 41.396
 5 - Will OVENDEN

Clerk of the Course

Sig: Time:

**Chief Timekeeper: Ian Sharp (SMART Timing)** 

Results available at www.smart-timing.co.uk and www.speedhive.com

Printed: 26/06/2022 12:35:26







**All Classes** 

Race 11 - Juniors - Heat 1

Race (3 Laps) started at 12:28:39

Blyton 0.808 miles



	<u> </u>		C 12120133								
Lap	Lap Tm	Diff	Time of Day	Lap	Lap Tm	Diff	Time of Day	Lap	Lap Tm	Diff	т
(5) Will OVI	ENDEN										
1			12:29:51.596								
2	1:10.269	+0.019	12:31:01.865								
3	1:10.250		12:32:12.115								
(326) Corey	y PADGETT										
1			12:29:50.586								
2	1:12.653	+0.374	12:31:03.239								
3	1:12.279		12:32:15.518								
(10) Tyler M	/IcALPINE										
1			12:29:51.312								
2	1:16.043	+4.141	12:31:07.355								
3	1:11.902		12:32:19.257								
(927) Ower	n ROBBINS										
1			12:29:50.745								
2	1:12.705		12:31:03.450								
3	1:24.138	+11.433	12:32:27.588								
(59) Holly V	WOOLLEY										
1			12:29:57.648								
2	1:19.022		12:31:16.670								
			12:32:36.328								
3	1:19.658	+0.636	12.32.30.320								
		+0.636	12.32.30.326								
3 (81) James 1		+0.636	12:30:03.158								
(81) James		+0.636									

**Clerk of the Course** 

Sig: Time:

**Chief Timekeeper: Ian Sharp (SMART Timing)** 

Results available at www.smart-timing.co.uk and www.speedhive.com

Printed: 26/06/2022 12:36:04







Lapchart

All Classes

Race 11 - Juniors - Heat 1

Race (3 Laps) started at 12:28:39

Blyton 0.808 miles

26/06/2022 11:25



Competitors		Lap	s	
		1	2	3
Corey PADGETT (326)	1	326	5	5
Owen ROBBINS (927)	2	927	326	326
Tyler McALPINE (10)	3	10	927	10
Will OVENDEN (5)	4	5	10	927
Holly WOOLLEY (59)	5	59	59	59
James HAWKES (81)	6	81	81	81

Clerk of the Course Orbits

Sig: Time:

**Chief Timekeeper: Ian Sharp (SMART Timing)** 

Results available at www.smart-timing.co.uk and www.speedhive.com

Printed: 26/06/2022 12:36:41







Sorted on Laps

All Classes

Blyton 0.808 miles

Race 12 - FIA Cross Car - Heat 1

26/06/2022 11:32

Race (3 Laps) started at 12:35:05

Pos	No.	Name	Make/Model	СС	Class	Laps	Total Tm	Diff	Best Tm	In Lap	Best Speed
1	23	Luke HOLLY	FIA Cross Car	600	CC	3	3:12.059		1:04.467	2	45.110
Not o	lassifie 21	ed Paul BATSON	FIA Cross Car	600	CC			DNS		0	_

Margin of Victory Avg. Speed Best Lap Tm Best Speed Best Lap by

45.425 1:04.467 45.110 23 - Luke HOLLY

Clerk of the Course

Sig: Time:

**Chief Timekeeper: Ian Sharp (SMART Timing)** 

Results available at www.smart-timing.co.uk and www.speedhive.com

Printed: 26/06/2022 12:39:05







**All Classes** 

Blyton 0.808 miles

s					
2					
2					

All Classes		2.,50		
Race 12 - FIA Cross Car - Heat 1		26/06/	2022 11:32	
Race (3 Laps) started at 12:35:05				
Lap Lap Tm Diff Time of Day	Lap Lap Tm	Diff Time of Day	Lap Lap T	m Diff Time of Day
(23) Luke HOLLY				
1 12:36:08.439 2 1:04.467 12:37:12.906				
3 <b>1:04.877</b> +0.410 12:38:17.783				

**Clerk of the Course** 

Time: Sig:

**Chief Timekeeper: Ian Sharp (SMART Timing)** 

Results available at www.smart-timing.co.uk and www.speedhive.com

Printed: 26/06/2022 12:39:59







Lapchart


**All Classes** 

Race 12 - FIA Cross Car - Heat 1

Race (3 Laps) started at 12:35:05

Blyton 0.808 miles

26/06/2022 11:32



Competitors		Lap	s		
		1	2	3	
Luke HOLLY (23)	1	23	23	23	•
	_				

**Clerk of the Course** 

Sig: Time:

**Chief Timekeeper: Ian Sharp (SMART Timing)** 

Results available at www.smart-timing.co.uk and www.speedhive.com

Printed: 26/06/2022 12:40:28







Sorted on Laps

All Classes Blyton 0.808 miles

Race 12a - Production 4x4 - Heat 2 26/06/2022 11:50

Race (3 Laps) started at 13:22:49

Pos	No.	Name	Make/Model	СС	Class	Laps	Total Tm	Diff	Best Tm	In Lap	Best Speed
1	11	Paul DAVIS	Subaru Impreza Sti	2000T	P4	3	3:20.123	•	1:06.906	3	43.465
2	888	Tomasz RAMANAUSKAS	Mitsubishi Lancer EVO4	2000T	P4	3	3:21.352	1.229	1:07.483	3	43.094
Not c	lassifie 193	ed Christopher BAKER	Subaru Impreza	2000T	P4			DNF		0	-

 Margin of Victory
 Avg. Speed
 Best Lap Tm
 Best Speed
 Best Lap by

 1.229
 43.594
 1:06.906
 43.465
 11 - Paul DAVIS

Clerk of the Course

Sig: Time:

**Chief Timekeeper: Ian Sharp (SMART Timing)** 

Results available at www.smart-timing.co.uk and www.speedhive.com

Printed: 26/06/2022 13:27:30







Lap

Lap Tm

Race 12a - Production 4x4 - Heat 2


Race (3 Laps) started at 13:22:49

**All Classes** 

26/06/2022 11:50

Lap

Time of Day



Diff

Time of Day

Lap Tm

Lap	Lap Tm	Diff	Time of Day	
(11) Paul D.	AVIS			
1			13:23:54.442	
2	1:08.462	+1.556	13:25:02.904	
3	1:06.906		13:26:09.810	
(888) Toma	sz RAMANAUSK	AS		
1			13:23:55.864	
2	1:07.692	+0.209	13:25:03.556	
3	1:07.483		13:26:11.039	

**Clerk of the Course** 

Sig: Time:

**Chief Timekeeper: Ian Sharp (SMART Timing)** 

Results available at www.smart-timing.co.uk and www.speedhive.com

Printed: 26/06/2022 13:28:10







Lapchart


All Classes

Race 12a - Production 4x4 - Heat 2

Race (3 Laps) started at 13:22:49

Blyton 0.808 miles

26/06/2022 11:50



Competitors		Lap	s	
		1	2	3
Paul DAVIS (11)	1	11	11	11
Tomasz RAMANAUSKAS (888)	2	888	888	888
_	2			

Clerk of the Course
Sig: Time:

**Chief Timekeeper: Ian Sharp (SMART Timing)** 

Results available at www.smart-timing.co.uk and www.speedhive.com

Printed: 26/06/2022 13:29:03









Sorted on Laps


All Classes

Race 14 - Production - Heat 2a

Race (3 Laps) started at 13:28:06

Blyton 0.808 miles

26/06/2022 11:57



Pos	No.	Name	Make/Model	CC	Class	Laps	Total Tm	Diff	Best Tm	In Lap	Best Speed
1	72	Cai MAINWARING	Peugeot 106 GTi	1600 16v	PC B	3	3:28.437		1:09.605	3	41.780
2	644	Karl JARVIS	Citroen Saxo VTS	1600 16v	PC B	3	3:30.067	1.630	1:10.419	3	41.297
3	284	James ASHE	Citroen C2 VTS	1600 16v	PC B	3	3:35.129	6.692	1:12.205	2	40.275
4	212	<b>Daniel COFIELD</b>	Peugeot 206 GTi	2000	PC C	3	3:35.469	7.032	1:10.814	3	41.066
5	178	Ryan GREEN	Ford Fiesta Mk6	1600 16v	PC B	3	3:41.086	12.649	1:13.872	2	39.366

#### **Announcements**

Car No.212 - Official warning for 2 wheels off







**All Classes** 

Race 14 - Production - Heat 1a

Race (3 Laps) started at 13:28:06

Blyton 0.808 miles



Lap	Lap Tm	Diff	Time of Day	Lap	Lap Tm	Diff	Time of Day	Lap	Lap Tm	Diff	Time of Day
(72) Cai MA	AINWARING										
1			13:29:14.328								
2	1:10.785	+1.180	13:30:25.113								
3	1:09.605		13:31:34.718								
(644) Karl J	IARVIS										
1			13:29:15.209								
2	1:10.720	+0.301	13:30:25.929								
3	1:10.419		13:31:36.348								
(284) James	s ASHE										
1			13:29:16.875								
2	1:12.205		13:30:29.080								
3	1:12.330	+0.125	13:31:41.410								
(212) Danie	el COFIELD										
1			13:29:19.793								
2	1:11.143	+0.329	13:30:30.936								
3	1:10.814		13:31:41.750								
(178) Ryan	GREEN										
1			13:29:19.387								
2	1:13.872		13:30:33.259								
3	1:14.108	+0.236	13:31:47.367								
								1			

**Clerk of the Course** 

Sig: Time:

**Chief Timekeeper: Ian Sharp (SMART Timing)** 

Results available at www.smart-timing.co.uk and www.speedhive.com

Printed: 26/06/2022 13:33:27










Lapchart

All Classes Blyton 0.808 miles

26/06/2022 11:57



Race 14 - Production - Heat 1a Race (3 Laps) started at 13:28:06

Competitors	Laps						
		1	2	3			
Cai MAINWARING (72)	1	72	72	72			
Karl JARVIS (644)	2	644	644	644			
James ASHE (284)	3	284	284	284			
Ryan GREEN (178)	4	178	212	212			
Daniel COFIELD (212)	5	212	178	178			

Clerk of the Course Orbits

Sig: Time:

**Chief Timekeeper: Ian Sharp (SMART Timing)** 

Results available at www.smart-timing.co.uk and www.speedhive.com

Printed: 26/06/2022 13:34:06









Sorted on Laps

**All Classes** 



Pos	No.	Name	Make/Model	CC	Class	Laps	Total Tm	Diff	Best Tm	In Lap	<b>Best Speed</b>
1	100	Mark HENRY	Alfa Romeo 147	1800	PC C	3	3:28.725		1:09.825	2	41.648
2	626	Martin PETERS	Citreon Saxo VTS	160016v	PC B	3	3:30.724	1.999	1:08.951	3	42.176
3	606	Samual NOYE	Citroen Saxo VTS	1600 16V	PC B	3	3:45.101	16.376	1:12.328	3	40.207
Not c	classific	ed									
DNS	7	Charley MORONEY	Citroen Saxo VTS	1600 16v	PC B			DNS		0	-
DNS	401	Charlie TITCOMBE	Citroen Saxo VTS	1600 16v	PC B			DNS		0	-

**Margin of Victory** Avg. Speed **Best Lap Tm Best Speed** Best Lap by

1.999 41.798 1:08.951 42.176 626 - Martin PETERS

Clerk of the Course

Sig: Time:

**Chief Timekeeper: Ian Sharp (SMART Timing)** 

Results available at www.smart-timing.co.uk and www.speedhive.com

Printed: 26/06/2022 13:40:29










**All Classes** 

Race 15 - Production - Heat 2b

Race (3 Laps) started at 13:35:28

Blyton 0.808 miles 26/06/2022 12:04



Lap	Lap Tm	Diff	Time of Day	Lap	Lap Tm	Diff	Time of Day	Ī	Lap	Lap Tm	Diff	Time of Day
(100) Mark	LIENDV											
(100) Mark	HENKI		<del></del>									
1			13:36:37.746									
2	1:09.825		13:37:47.571									
3	1:09.848	+0.023	13:38:57.419									
(626) Martir	n PETERS											
1			13:36:40.265									
2	1:10.202	+1.251	13:37:50.467									
3	1:08.951		13:38:59.418									
(606) Samu	ıal NOVE											
(000) Gaina	alitoil		10.00.17.070									
1			13:36:47.879									
2	1:13.588	+1.260	13:38:01.467									
3	1:12.328		13:39:13.795									
				I								

**Clerk of the Course** 

Sig: Time:

**Chief Timekeeper: Ian Sharp (SMART Timing)** 

Results available at www.smart-timing.co.uk and www.speedhive.com

Printed: 26/06/2022 13:41:04









Lapchart

**All Classes** 

Race 15 - Production - Heat 2b

Race (3 Laps) started at 13:35:28

Blyton 0.808 miles

26/06/2022 12:04



Competitors	Laps						
		1	2	3			
Mark HENRY (100)	1	100	100	100			
Martin PETERS (626)	2	626	626	626			
Samual NOYE (606)	3	606	606	606			
-	4						
-	5						

Clerk of the Course Orbits

Sig: Time:

**Chief Timekeeper: Ian Sharp (SMART Timing)** 

Results available at www.smart-timing.co.uk and www.speedhive.com

Printed: 26/06/2022 13:41:34










Sorted on Laps

All Classes Blyton 0.808 miles

26/06/2022 12:11



Race (3 Laps) started at 13:40:26

Race 16- Modified - Heat 2

Pos	No.	Name	Make/Model	СС	Class	Laps	Total Tm	Diff	Best Tm	In Lap	Best Speed
1	218	Alex FLETCHER	Honda Civic Type R	2000	М	3	3:31.890	•	1:11.384	2	40.739
2	744	Alan LAIDLER	Citroen Saxo VTS	1600 16v	М	3	3:34.051	2.161	1:11.661	3	40.581

Margin of Victory Avg. Speed Best Lap Tm Best Speed Best Lap by

1:11.384

40.739

Clerk of the Course

2.161

Sig: Time:

**Chief Timekeeper: Ian Sharp (SMART Timing)** 

Results available at www.smart-timing.co.uk and www.speedhive.com

41.173

Printed: 26/06/2022 13:45:20

BTRDA
THERA
CAR S

218 - Alex FLETCHER








**All Classes** 

Race 16- Modified - Heat 2

Race (3 Laps) started at 13:40:26

Blyton 0.808 miles



- 10.00	(C = G PC ) C										
Lap	Lap Tm	Diff	Time of Day	Lap	Lap Tm	Diff	Time of Day	Lap	Lap Tm	Diff	Time of Day
(218) Alex F	FLETCHER										
1			13:41:35.594								
2	1:11.384		13:42:46.978								
3	1:11.687	+0.303	13:43:58.665								
(744) Alan I	LAIDLER										
1			13:41:37.243								
2	1:11.922	+0.261	13:42:49.165								
3	1:11.661		13:44:00.826								
i											
Ī											

**Clerk of the Course** 

Sig: Time:

**Chief Timekeeper: Ian Sharp (SMART Timing)** 

Results available at www.smart-timing.co.uk and www.speedhive.com

Printed: 26/06/2022 13:46:00









2 744 744 744

Lapchart

**All Classes** 


Alan LAIDLER (744)

Race 16- Modified - Heat 2

Race (3 Laps) started at 13:40:26

Blyton 0.808 miles

26/06/2022 12:11



 Competitors
 Laps

 1
 2
 3

 Alex FLETCHER (218)
 1
 218
 218
 218

Clerk of the Course Orbits

Sig: Time:

**Chief Timekeeper: Ian Sharp (SMART Timing)** 

Results available at www.smart-timing.co.uk and www.speedhive.com

Printed: 26/06/2022 13:46:37











Sorted on Laps

All Classes Blyton 0.808 miles

Race 17 - Super Modified - Heat 2a 26/06/2022 12:18

Race (3 Laps) started at 13:45:39

Pos	No.	Name	Make/Model	СС	Class I	Laps	Total Tm	Diff	Best Tm	In Lap	Best Speed
1	168	Darren BLEASDALE	Vauxhall VX220	2000T	SM 3	3	3:08.536		1:02.988	3	46.169
2	62	Phil CHICKEN	Citroen C2	1600	SM 1	3	3:17.122	8.586	1:06.517	2	43.719
3	219	Gary COOK	Honda Civic Type R	2000	SM 2	3	3:18.073	9.537	1:05.392	2	44.471
4	48	Todd CROOKS	BMW Mini Cooper S	1600T	SM 3	3	3:23.749	15.213	1:05.388	2	44.474

Margin of Victory Avg. Speed Best Lap Tm Best Speed Best Lap by

8.586 46.274 1:02.988 46.169 168 - Darren BLEASDALE

Clerk of the Course

Sig: Time:

**Chief Timekeeper: Ian Sharp (SMART Timing)** 

Results available at www.smart-timing.co.uk and www.speedhive.com

Printed: 26/06/2022 13:49:47





**All Classes** 








#### **BTRDA Clubmans Rallycross - Round 5**

Race 17 - Super Modified - Heat 2a

26/06/2022 12:18



Race (3 Laps) started at 13:45:39

Lap	Lap Tm	Diff	Time of Day	Lap	Lap Tm	Diff	Time of Day	Lap	Lap Tm	Diff	Time of Day
(169) Dorro	en BLEASDALE										
(100) Dane	EII BLEASDALE		10 10 11 710								
1			13:46:41.712								
2	1:03.274	+0.286	13:47:44.986								
3	1:02.988		13:48:47.974								
(62) Phil Cl	HICKEN										
1			13:46:43.065								
2	1:06.517		13:47:49.582								
_		10.464									
3	1:06.978	+0.461	13:48:56.560								
(219) Gary	соок										
1			13:46:45.158								
2	1:05.392		13:47:50.550								
3	1:06.961	+1.569	13:48:57.511								
(40) T- 44 C	SDOOKS										
(48) Todd C	JRUUKS										
1			13:46:45.876								
2	1:05.388		13:47:51.264								
3	1:11.923	+6.535	13:49:03.187								
				I							

**Clerk of the Course** Orbits

Sig: Time:

**Chief Timekeeper: Ian Sharp (SMART Timing)** 

Results available at www.smart-timing.co.uk and www.speedhive.com

Printed: 26/06/2022 13:50:18











Lapchart


All Classes

Race 17 - Super Modified - Heat 2a

Race (3 Laps) started at 13:45:39

Blyton 0.808 miles

26/06/2022 12:18



Competitors	Laps					
		1	2	3		
Darren BLEASDALE (168)	1	168	168	168		
Phil CHICKEN (62)	2	62	62	62		
Gary COOK (219)	3	219	219	219		
Todd CROOKS (48)	4	48	48	48		

Clerk of the Course Orbits

Sig: Time:

**Chief Timekeeper: Ian Sharp (SMART Timing)** 

Results available at www.smart-timing.co.uk and www.speedhive.com

Printed: 26/06/2022 13:50:53











Sorted on Laps

All Classes Blyton 0.808 miles

Race 18 - Super Modified - Heat 2b 26/06/2022 12:25

Race (3 Laps) started at 13:51:00

Pos	No.	Name	Make/Model	CC	Class Laps	Total Tm	Diff	<b>Best Tm</b>	In Lap	<b>Best Speed</b>
1	25	Darren SCOTT	Citroen C2 S1600	1600	SM 1 <b>3</b>	3:12.808		1:04.351	2	45.191
2	704	Dale FORD	Vauxhall Corsa	2000	SM 2 <b>3</b>	3:21.330	8.522	1:06.957	2	43.432
3	61	Michelle SWALLOW	Porsche Royster	2700	SM 3 3	3:30 662	17 854	1.07 903	2	42 827

Margin of Victory Avg. Speed Best Lap Tm Best Speed Best Lap by

8.522 45.248 1:04.351 45.191 25 - Darren SCOTT

Clerk of the Course

Sig: Time:

**Chief Timekeeper: Ian Sharp (SMART Timing)** 

Results available at www.smart-timing.co.uk and www.speedhive.com

Printed: 26/06/2022 14:03:27





**All Classes** 







#### **BTRDA Clubmans Rallycross - Round 5**

Race 18 - Super Modified - Heat 2b

26/06/2022 12:25

Blyton 0.808 miles

ace (3	l ans'	started	at 13	2:51:00	

Lap	Lap Tm	Diff	Time of Day	Lap	Lap Tm	Diff	Time of Day	La	p Lap Tm	Diff	Time of Day
(25) Darren	SCOTT										
(23) Darreit	130011		40.50.04.504								
1			13:52:04.561								
2	1:04.351		13:53:08.912								
3	1:04.410	+0.059	13:54:13.322								
(704) Dale	FORD										
1			13:52:06.821								
2	1:06.957		13:53:13.778								
3	1:08.066	+1.109	13:54:21.844								
(61) Michell	le SWALLOW										
1			13:52:12.865								
2	1:07.903		13:53:20.768								
3	1:10.408	+2.505	13:54:31.176								
J	1.10.400	12.303	13.34.31.170								

**Clerk of the Course** 

Sig: Time:

**Chief Timekeeper: Ian Sharp (SMART Timing)** 

Results available at www.smart-timing.co.uk and www.speedhive.com

Printed: 26/06/2022 14:04:02











Lapchart


**All Classes** 

Race 20 - BMW Mini - Heat 2

Race (3 Laps) started at 14:01:20

Blyton 0.808 miles

26/06/2022 12:39



Competitors	Laps					
		1	2	3		
Wesley WICKENS (51)	1	51	614	614		
Abbie McGUINNESS (614)	2	614	51	51		
Ansko PITKANEN (56)	3	56	56	89		
Stephen BLEASDALE (89)	4	89	89	56		
Michael AMLIN (55)	5	55	55	55		

Clerk of the Course Orbits

Sig: Time:

**Chief Timekeeper: Ian Sharp (SMART Timing)** 

Results available at www.smart-timing.co.uk and www.speedhive.com

Printed: 26/06/2022 14:07:01











Sorted on Laps

All Classes Blyton 0.808 miles

Race 19 - BMW Mini - Heat 2a 26/06/2022 12:32

Race (3 Laps) started at 13:56:05

Pos	No.	Name	Make/Model	СС	Class	Laps	Total Tm	Diff	Best Tm	In Lap	Best Speed
1	34	Nick ABBOTT	BMW Mini Cooper S	1600S	BM	3	3:26.381		1:09.746	3	41.695
2	18	<b>Andrew HAWKES</b>	BMW Mini Cooper S	1600S	BM	3	3:26.909	0.528	1:10.476	2	41.263
3	581	<b>Harrison BARNES</b>	BMW Mini Cooper S	1600S	BM	3	3:28.187	1.806	1:09.361	2	41.927
4	65	Andy BENNETT	BMW Mini Cooper S	1600S	BM	3	3:31.175	4.794	1:08.875	2	42.223
5	12	Harvey HARMAN	BMW Mini Cooper S	1600S	BM	3	3:32.241	5.860	1:10.173	2	41.442

Margin of Victory Avg. Speed Best Lap Tm Best Speed Best Lap by

0.528 42.272 1:08.875 42.223 65 - Andy BENNETT

Clerk of the Course

Sig: Time:

**Chief Timekeeper: Ian Sharp (SMART Timing)** 

Results available at www.smart-timing.co.uk and www.speedhive.com

Printed: 26/06/2022 14:00:19





**All Classes** 








### **BTRDA Clubmans Rallycross - Round 5**

Race 19 - BMW Mini - Heat 2a

Race 19 - Dirivi irilli - Heat 2a

Race (3 Laps) started at 13:56:05

Blyton 0.808 miles 26/06/2022 12:32



•											
Lap	Lap Tm	Diff	Time of Day	Lap	Lap Tm	Diff	Time of Day	Lap	Lap Tm	Diff	Time of Day
(34) Nick AE	ВВОТТ										
1			13:57:11.934								
2	1:10.464	+0.718	13:58:22.398								
3	1:09.746		13:59:32.144								
(18) Andrew	ν ΗΔ\N/KES										
1	VIIAWKLO		13:57:11.500								
2	1:10.476		13:58:21.976								
3	1:10.696	+0.220	13:59:32.672								
3	1.10.090	10.220	13.39.32.072								
(581) Harris	son BARNES										
1			13:57:13.688								
2	1:09.361		13:58:23.049								
3	1:10.901	+1.540	13:59:33.950								
(65) Andy B	BENNETT										
1			13:57:16.604								
2	1:08.875		13:58:25.479								
3	1:11.459	+2.584	13:59:36.938								
(12) Harvey	/ HARMAN										
1			13:57:17.516								
2	1:10.173		13:58:27.689								
3	1:10.315	+0.142	13:59:38.004								

**Clerk of the Course** 

Sig: Time:

**Chief Timekeeper: Ian Sharp (SMART Timing)** 

Results available at www.smart-timing.co.uk and www.speedhive.com

Printed: 26/06/2022 14:01:00











Lapchart


**All Classes** 

Race 19 - BMW Mini - Heat 2a

Race (3 Laps) started at 13:56:05

Blyton 0.808 miles

26/06/2022 12:32



Competitors		Lap	s	
		1	2	3
Andrew HAWKES (18)	1	18	18	34
Nick ABBOTT (34)	2	34	34	18
Harrison BARNES (581)	3	581	581	581
Andy BENNETT (65)	4	65	65	65
Harvey HARMAN (12)	5	12	12	12

Clerk of the Course Orbits

Sig: Time:

**Chief Timekeeper: Ian Sharp (SMART Timing)** 

Results available at www.smart-timing.co.uk and www.speedhive.com

Printed: 26/06/2022 14:01:38











**Sorted on Laps** 



Pos	No.	Name	Make/Model	CC	Class	Laps	Total Tm	Diff	Best Tm	In Lap	<b>Best Speed</b>
1	614	Abbie McGUINNESS	BMW Mini Cooper S	1600S	BM	3	3:26.391	_	1:08.427	3	42.499
2	51	Wesley WICKENS	BMW Mini Cooper S	1600S	BM	3	3:29.415	3.024	1:09.237	3	42.002
3	89	Stephen BLEASDALE	BMW Mini Cooper S	1600S	BM	3	3:33.122	6.731	1:09.584	3	41.792
4	56	Ansko PITKANEN	BMW Mini Cooper S	1600S	BM	3	3:35.121	8.730	1:11.929	2	40.430
5	55	Michael AMLIN	BMW Mini Cooper S	1600S	BM	3	3:36.322	9.931	1:11.311	2	40.780

**Margin of Victory** Avg. Speed **Best Lap Tm Best Speed** Best Lap by

3.024 42.270 1:08.427 42.499 614 - Abbie McGUINNESS

Clerk of the Course

Sig: Time:

**Chief Timekeeper: Ian Sharp (SMART Timing)** 

Results available at www.smart-timing.co.uk and www.speedhive.com

Printed: 26/06/2022 14:05:45





**All Classes** 








# **BTRDA Clubmans Rallycross - Round 5**

Race 20 - BMW Mini - Heat 2

Race (3 Laps) started at 14:01:20

Blyton 0.808 miles 26/06/2022 12:39



Lap	Lap Tm	Diff	Time of Day	Lap	Lap Tm	Diff	Time of Day	Lap	Lap Tm	Diff	Time of Day
(614) Abbie	McGUINNESS										
1			14:02:30.204								
2	1:08.526	+0.099	14:03:38.730								
3	1:08.427		14:04:47.157								
(51) Wesley	y WICKENS										
1			14:02:29.789								
2	1:11.155	+1.918	14:03:40.944								
3	1:09.237		14:04:50.181								
(89) Stephe	en BLEASDALE										
1			14:02:32.035								
2	1:12.269	+2.685	14:03:44.304								
3	1:09.584		14:04:53.888								
(56) Ansko	PITKANEN										
1			14:02:31.482								
2	1:11.929		14:03:43.411								
3	1:12.476	+0.547	14:04:55.887								
(55) Michae	el AMLIN										
1			14:02:34.053								
2	1:11.311		14:03:45.364								
3	1:11.724	+0.413	14:04:57.088								
				1							

**Clerk of the Course** 

Time: **Chief Timekeeper: Ian Sharp (SMART Timing)** 

Results available at www.smart-timing.co.uk and www.speedhive.com

Printed: 26/06/2022 14:06:17

Sig:

Orbits









Lapchart


**All Classes** 

Race 20 - BMW Mini - Heat 2b

Race (3 Laps) started at 14:01:20

Blyton 0.808 miles

26/06/2022 12:39



Competitors		Lap	s	
		1	2	3
Wesley WICKENS (51)	1	51	614	614
Abbie McGUINNESS (614)	2	614	51	51
Ansko PITKANEN (56)	3	56	56	89
Stephen BLEASDALE (89)	4	89	89	56
Michael AMLIN (55)	5	55	55	55

Clerk of the Course Orbits

Sig: Time:

**Chief Timekeeper: Ian Sharp (SMART Timing)** 

Results available at www.smart-timing.co.uk and www.speedhive.com

Printed: 26/06/2022 14:18:54











Sorted on Laps

All Classes

Race 21 - Classic - Heat 2a

Blyton 0.808 miles

26/06/2022 12:46

Race (3 Laps) started at 14:07:06

Pos	No.	Name	Make/Model	CC	Class	Laps	Total Tm	Diff	Best Tm	In Lap	<b>Best Speed</b>
1	331	David CROCKETT	Vauxhall Chevette	2000	C 2	3	3:16.528		1:05.101	2	44.670
2	183	Jamie McBAIN	Peugeot 205 GTi	1998	C 2	3	3:17.836	1.308	1:05.644	2	44.301
3	24	Thomas EDMUNDS	Vauxhall Corsa B	1600	C 2	3	3:19.211	2.683	1:05.938	3	44.103
4	17	David EWIN	Ford Fiesta Evo	2000T	C 4	3	3:33.108	16.580	1:11.089	2	40.908
5	422	Helen CROOKS	Classic Mini	1275	C 1	3	3:47.505	30.977	1:16.189	2	38.169

Margin of Victory Avg. Speed Best Lap Tm Best Speed Best Lap by

1.308 44.392 1:05.101 44.670 331 - David CROCKETT

Clerk of the Course

Sig: Time:

**Chief Timekeeper: Ian Sharp (SMART Timing)** 

Results available at www.smart-timing.co.uk and www.speedhive.com

Printed: 26/06/2022 14:12:37












**All Classes** 

Race 21 - Classic - Heat 2a

Race (3 Laps) started at 14:07:06

Blyton 0.808 miles



Lap	Lap Tm	Diff	Time of Day	Lap	Lap Tm	Diff	Time of Day	Lap	Lap Tm	Diff	Time of Day
(331) David	d CROCKETT										
1			14:08:11.330								
2	1:05.101		14:09:16.431								
3	1:06.330	+1.229	14:10:22.761								
(183) Jami	e McBAIN										
1			14:08:11.597								
2	1:05.644		14:09:17.241								
3	1:06.828	+1.184	14:10:24.069								
(24) Thoma	as EDMUNDS										
1			14:08:13.460								
2	1:06.046	+0.108	14:09:19.506								
3	1:05.938		14:10:25.444								
(17) David	EWIN										
1			14:08:16.272								
2	1:11.089		14:09:27.361								
3	1:11.980	+0.891	14:10:39.341								
(422) Hele	n CROOKS										
1			14:08:20.579								
2	1:16.189		14:09:36.768								
3	1:16.970	+0.781	14:10:53.738								

**Clerk of the Course** 

Sig: Time:

**Chief Timekeeper: Ian Sharp (SMART Timing)** 

Results available at www.smart-timing.co.uk and www.speedhive.com

Printed: 26/06/2022 14:13:18



Orbits









Lapchart


**All Classes** 

Race 21 - Classic - Heat 2a

Race (3 Laps) started at 14:07:06

Blyton 0.808 miles

26/06/2022 12:46



Competitors		Lap	s					
		1 2						
David CROCKETT (331)	1	331	331	331				
Jamie McBAIN (183)	2	183	183	183				
Thomas EDMUNDS (24)	3	24	24	24				
David EWIN (17)	4	17	17	17				
Helen CROOKS (422)	5	422	422	422				

Clerk of the Course Orbits

Sig: Time:

**Chief Timekeeper: Ian Sharp (SMART Timing)** 

Results available at www.smart-timing.co.uk and www.speedhive.com

Printed: 26/06/2022 14:14:03







Peugeot 205 GTi





**BTRDA Clubmans Rallycross - Round 5** 

**Ryan STUTCHBURY** 

Sorted on Laps

43.830

All Classes

13

Race 22 - Classic - Heat 2b

Blyton 0.808 miles

26/06/2022 12:53

6.088

**1:06.349** 2

3:21.415

Rac	ce sta	rted at 14:16:25									
Pos	No.	Name	Make/Model	СС	Class	Laps	Total Tm	Diff	Best Tm	In Lap	Best Speed
1	99	John CROSS	Lancia Stratos R	2800	C 3	3	3:15.327		1:06.009	3	44.056
2	70	Richard MORONEY	Ford Escort	1998	C 2	3	3:17.247	1.920	1:06.356	3	43.825
3	501	David ATTIWELL	Vauxhall Nova	1600	C 2	3	3:17.760	2.433	1:06.361	3	43.822

C 2

1900

Margin of Victory Avg. Speed Best Lap Tm Best Speed Best Lap by

1.920 44.665 1:06.009 44.056 99 - John CROSS

Clerk of the Course

Sig: Time:

**Chief Timekeeper: Ian Sharp (SMART Timing)** 

Results available at www.smart-timing.co.uk and www.speedhive.com

Printed: 26/06/2022 14:20:20












**All Classes** 

Race 22 - Classic - Heat 2b

Race started at 14:16:25

Blyton 0.808 miles



Lap	Lap Tm	Diff	Time of Day	Lap	Lap Tm	Diff	Time of Day	Lap	Lap Tm	Diff	Time of Day
(99) John C	CROSS										
1			14:17:28.897								
2	1:06.112	+0.103	14:18:35.009								
3	1:06.009		14:19:41.018								
(70) Richar	d MORONEY										
1			14:17:29.735								
2	1:06.847	+0.491	14:18:36.582								
3	1:06.356		14:19:42.938								
(501) David	ATTIWELL										
1			14:17:30.564								
2	1:06.526	+0.165	14:18:37.090								
3	1:06.361		14:19:43.451								
(13) Ryan S	STUTCHBURY										
1			14:17:31.286								
2	1:06.349		14:18:37.635								
3	1:09.471	+3.122	14:19:47.106								

**Clerk of the Course** 

Sig: Time:

**Chief Timekeeper: Ian Sharp (SMART Timing)** 

Results available at www.smart-timing.co.uk and www.speedhive.com

Printed: 26/06/2022 14:21:03











Lapchart


**All Classes** 

Race 22 - Classic - Heat 2b

Race started at 14:16:25

Blyton 0.808 miles

26/06/2022 12:53



Competitors		Lap	s	
		1	2	3
John CROSS (99)	1	99	99	99
Richard MORONEY (70)	2	70	70	70
David ATTIWELL (501)	3	501	501	501
Ryan STUTCHBURY (13)	4	13	13	13

Clerk of the Course Orbits

Sig: Time:

**Chief Timekeeper: Ian Sharp (SMART Timing)** 

Results available at www.smart-timing.co.uk and www.speedhive.com

Printed: 26/06/2022 14:21:38





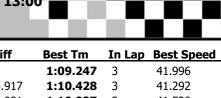


Sorted on Laps

Blyton 0.808 miles **All Classes** 

26/06/2022 13:00 Race 23 - Juniors - Heat 2

Race (3 Laps) started at 14:21:51



Pos	No.	Name	Make/Model	CC	Class	Laps	Total Tm	Diff	Best Tm	In Lap	<b>Best Speed</b>
1	927	Owen ROBBINS	Suzuki Swift	1300	J	3	3:26.165		1:09.247	3	41.996
2	326	Corey PADGETT	Suzuki Swift	1300	J	3	3:32.082	5.917	1:10.428	3	41.292
3	10	Tyler McALPINE	Suzuki Swift	1300	J	3	3:33.146	6.981	1:10.027	3	41.528
4	5	Will OVENDEN	Suzuki Swift	1328	J	3	3:39.457	13.292	1:09.880	3	41.615
5	81	James HAWKES	Suzuki Swift	1300	J	3	3:56.635	30.470	1:19.362	2	36.643
6	59	Holly WOOLLEY	Suzuki Swift	1300	J	3	3:56.994	30.829	1:19.305	2	36.670

**Margin of Victory** Avg. Speed **Best Lap Tm Best Speed** Best Lap by

5.917 42.317 1:09.247 41.996 927 - Owen ROBBINS

Clerk of the Course

Sig: Time:

**Chief Timekeeper: Ian Sharp (SMART Timing)** 

Results available at www.smart-timing.co.uk and www.speedhive.com

Printed: 26/06/2022 14:26:32








**All Classes** 

Race 23 - Juniors - Heat 2

Race (3 Laps) started at 14:21:51

Blyton 0.808 miles 26/06/2022 13:00



Lap	Lap Tm	Diff	Time of Day	Lap	Lap Tm	Diff	Time of Day	Lap	Lap Tm	Diff	Time of Day
(927) Owen	ROBBINS										
1	-		14:22:58.494								
2	1:09.680	+0.433	14:24:08.174								
3	1:09.247		14:25:17.421								
(326) Corey	PADGETT										
1			14:23:01.582								
2	1:11.328	+0.900	14:24:12.910								
3	1:10.428		14:25:23.338								
(10) Tyler Mo	cALPINE										
1			14:23:03.459								
2	1:10.916	+0.889	14:24:14.375								
3	1:10.027		14:25:24.402								
(5) Will OVE	NDEN										
1			14:23:10.012								
2	1:10.821	+0.941	14:24:20.833								
3	1:09.880		14:25:30.713								
(81) James I	HAWKES										
1			14:23:08.695								
2	1:19.362		14:24:28.057								
3	1:19.834	+0.472	14:25:47.891								
(59) Holly W	OOLLEY										
1			14:23:09.324								
2	1:19.305		14:24:28.629								
3	1:19.621	+0.316	14:25:48.250								
								1			

**Clerk of the Course** 

Sig: Time:

**Chief Timekeeper: Ian Sharp (SMART Timing)** 

Results available at www.smart-timing.co.uk and www.speedhive.com

Printed: 26/06/2022 14:27:16







Lapchart


**All Classes** 

Race 23 - Juniors - Heat 2

Race (3 Laps) started at 14:21:51

Blyton 0.808 miles

26/06/2022 13:00



Competitors		Lap	s	
		1	2	3
Owen ROBBINS (927)	1	927	927	927
Corey PADGETT (326)	2	326	326	326
Tyler McALPINE (10)	3	10	10	10
James HAWKES (81)	4	81	5	5
Holly WOOLLEY (59)	5	59	81	81
Will OVENDEN (5)	6	-5	59	59

Clerk of the Course Orbits

Sig: Time:

**Chief Timekeeper: Ian Sharp (SMART Timing)** 

Results available at www.smart-timing.co.uk and www.speedhive.com

Printed: 26/06/2022 14:28:07







Sorted on Laps

All Classes

Race 24 - FIA Cross Car - Heat 2

Blyton 0.808 miles 26/06/2022 13:07

Race (3 Laps) started at 14:27:50

	(	upo) otal tea at l	- 1112/100								
Pos	No.	Name	Make/Model	СС	Class	Laps	Total Tm	Diff	Best Tm	In Lap	Best Speed
1	23	Luke HOLLY	FIA Cross Car	600	CC	3	3:08.475		1:03.237	3	45.987
2	21	Paul BATSON	FIA Cross Car	600	CC	3	3:23.192	14.717	1:08.915	3	42.198

Margin of Victory Avg. Speed Best Lap Tm Best Speed Best Lap by

1:03.237

Clerk of the Course

14.717

Sig: Time:

**Chief Timekeeper: Ian Sharp (SMART Timing)** 

Results available at www.smart-timing.co.uk and www.speedhive.com

46.289

Printed: 26/06/2022 14:31:37

BTRDA THI Since 1938 CON CA

45.987




23 - Luke HOLLY





**All Classes** 

Blyton 0.808 miles



All Classes			Diyton	.ooo iiiies		
Race 24 - FIA Cross Car - Heat	2		26/06/2	2022 13:07	MONO.	<b>'***</b> **
Race (3 Laps) started at 14:27:	50					
Lap Lap Tm Diff Time of D	ay Lap L	Lap Tm Diff	Time of Day	Lap	Lap Tm	Diff Time of Day
(23) Luke HOLLY	-					
1 14:28:52.24 2 1:03.843 +0.606 14:29:56.08 3 1:03.237 14:30:59.32	8					
(21) Paul BATSON 1 14:28:55.82	2					
2 <b>1:09.304</b> +0.389 14:30:05.12 3 <b>1:08.915</b> 14:31:14.04	7					

**Clerk of the Course** 

Time: Sig:

**Chief Timekeeper: Ian Sharp (SMART Timing)** 

Results available at www.smart-timing.co.uk and www.speedhive.com

Printed: 26/06/2022 14:31:58







Lapchart


All Classes

Race 24 - FIA Cross Car - Heat 2

Race (3 Laps) started at 14:27:50

Blyton 0.808 miles

26/06/2022 13:07



Competitors		Lap	s		
		1	2	3	
Luke HOLLY (23)	1	23	23	23	_
Doub BATSON (21)	2	24	24	24	-

**Clerk of the Course** 

Sig: Time:

**Chief Timekeeper: Ian Sharp (SMART Timing)** 

Results available at www.smart-timing.co.uk and www.speedhive.com

Printed: 26/06/2022 14:32:27









Sorted on Laps


All Classes

Race 37 - Production - B Final

Race (5 Laps) started at 14:50:19

Blyton 0.808 miles

26/06/2022 15:30



Pos	No.	Name	Make/Model	СС	Class	Laps	Total Tm	Diff	Best Tm	In Lap	Best Speed
1	401	Charlie TITCOMBE	Citroen Saxo VTS	1600 16v	PC B	5	6:00.491		1:12.169	4	40.295
2	606	Samual NOYE	Citroen Saxo VTS	1600 16V	PC B	5	6:16.092	15.601	1:13.410	2	39.614
3	178	Ryan GREEN	Ford Fiesta Mk6	1600 16v	PC B	5	6:17.088	16.597	1:14.258	3	39.162

### **Announcements**

Car No.606 - Official warning for 2 wheels off










**All Classes** 

Race 37 - Production - B Final

Race (5 Laps) started at 14:50:19

Blyton 0.808 miles 26/06/2022 15:30



Lap	Lap Tm	Diff	Time of Day	Lap	Lap Tm	Diff	Time of Day	Lap	Lap Tm	Diff	Time
(401) Char	lie TITCOMBE										
1			14:51:30.070								
2	1:12.275	+0.106	14:52:42.345								
3	1:12.455	+0.286	14:53:54.800								
4	1:12.169		14:55:06.969								
5	1:12.761	+0.592	14:56:19.730								
(606) Sam	ual NOYE										
1			14:51:35.328								
2	1:13.410		14:52:48.738								
3	1:14.120	+0.710	14:54:02.858								
4	1:16.058	+2.648	14:55:18.916								
5	1:16.415	+3.005	14:56:35.331								
(178) Ryar	GREEN										
1	ORLLIT		14:51:32.478								
2	1:14.981	+0.723	14:52:47.459								
3	1:14.258	10.720	14:54:01.717								
4	1:18.466	+4.208	14:55:20.183								
5	1:16.144	+1.886	14:56:36.327								
5	1.16.144	+1.000	14.50.50.521								

**Clerk of the Course** 

Sig: Time:

**Chief Timekeeper: Ian Sharp (SMART Timing)** 

Results available at www.smart-timing.co.uk and www.speedhive.com

Printed: 26/06/2022 15:00:05









Lapchart


**All Classes** 

Race 37 - Production - B Final

Race (5 Laps) started at 14:50:19

Blyton 0.808 miles

26/06/2022 15:30



Competitors		Lap	s						
		1	2	3	4	5			
Charlie TITCOMBE (401)	1	401	401	401	401	401			
Ryan GREEN (178)	2	178	178	178	606	606			
Samual NOYE (606)	3	606	606	606	178	178			

Clerk of the Course Orbits

Sig: Time:

**Chief Timekeeper: Ian Sharp (SMART Timing)** 

Results available at www.smart-timing.co.uk and www.speedhive.com

Printed: 26/06/2022 15:00:39











Sorted on Laps


All Classes

Race 38 - Classic - B Final

Race (5 Laps) started at 14:58:28

Blyton 0.808 miles

26/06/2022 15:46



Pos	No.	Name	Make/Model	CC	Class	Laps	Total Tm	Diff	Best Tm	In Lap	<b>Best Speed</b>
1	24	Thomas EDMUNDS	Vauxhall Corsa B	1600	C 2	5	5:43.000		1:08.172	3	42.658
2	17	David EWIN	Ford Fiesta Evo	2000T	C 4	5	6:32.049	49.049	1:16.532	2	37.998
3	422	Helen CROOKS	Classic Mini	1275	C 1	5	6:40.953	57.953	1:19.994	5	36.354

Margin of Victory Avg. Speed Best Lap Tm Best Speed Best Lap by

1:08.172

42.658

Clerk of the Course

49.049

Sig: Time:

**Chief Timekeeper: Ian Sharp (SMART Timing)** 

Results available at www.smart-timing.co.uk and www.speedhive.com

42.392

Printed: 26/06/2022 15:10:03



24 - Thomas EDMUNDS










**All Classes** 

Race 38 - Classic - B Final

Race (5 Laps) started at 14:58:28

Blyton 0.808 miles



Lap	Lap Tm	Diff	Time of Day	Lap	Lap Tm	Diff	Time of Day	Lap	Lap Tm	Diff	Time of Day
(0.1) =	=======										
(24) Thoma	as EDMUNDS										
1			14:59:35.211								
2	1:08.532	+0.360	15:00:43.743								
3	1:08.172		15:01:51.915								
4	1:09.479	+1.307	15:03:01.394								
5	1:09.615	+1.443	15:04:11.009								
(17) David	EWIN										
1			14:59:46.108								
2	1:16.532		15:01:02.640								
3	1:17.974	+1.442	15:02:20.614								
4	1:18.162	+1.630	15:03:38.776								
5	1:21.282	+4.750	15:05:00.058								
5	1.21.202	+4.750	13.03.00.036								
(422) Heler	n CROOKS										
1			14:59:45.684								
2	1:20.195	+0.201	15:01:05.879								
3	1:21.713	+1.719	15:02:27.592								
4	1:21.376	+1.382	15:03:48.968								
5	1:19.994	1.002	15:05:08.962								
3	1.19.994		13.03.00.902								

**Clerk of the Course** 

Sig: Time:

**Chief Timekeeper: Ian Sharp (SMART Timing)** 

Results available at www.smart-timing.co.uk and www.speedhive.com

Printed: 26/06/2022 15:13:21











Lapchart


**All Classes** 

Race 38 - Classic - B Final

Race (5 Laps) started at 14:58:28

Blyton 0.808 miles

26/06/2022 15:46



Competitors		Lap	s			
		1	2	3	4	5
Thomas EDMUNDS (24)	1	24	24	24	24	24
Helen CROOKS (422)	2	422	17	17	17	17
David EWIN (17)	3	17	422	422	422	422

**Clerk of the Course** 

Sig: Time:

**Chief Timekeeper: Ian Sharp (SMART Timing)** 

Results available at www.smart-timing.co.uk and www.speedhive.com

Printed: 26/06/2022 15:14:22











**Sorted on Laps** 

Blyton 0.808 miles **All Classes** 



Pos	No.	Name	Make/Model	CC	Class	Laps	Total Tm	Diff	Best Tm	In Lap	Best Speed
1	12	Harvey HARMAN	BMW Mini Cooper S	1600S	ВМ	5	5:51.642		1:09.622	4	41.770
2	56	Ansko PITKANEN	BMW Mini Cooper S	1600S	BM	5	6:01.212	9.570	1:11.300	2	40.787
3	55	Michael AMLIN	BMW Mini Cooper S	1600S	BM	5	6:03.932	12.290	1:10.557	3	41.216
4	51	Weslev WICKENS	BMW Mini Cooper S	1600S	BM	5	6:07.095	15.453	1:11.045	3	40.933

**Margin of Victory** Avg. Speed **Best Lap Tm Best Speed** Best Lap by

9.570 41.350 1:09.622 41.770 12 - Harvey HARMAN

Clerk of the Course

Sig: Time:

**Chief Timekeeper: Ian Sharp (SMART Timing)** 

Results available at www.smart-timing.co.uk and www.speedhive.com

Printed: 26/06/2022 15:20:00












**All Classes** 

Race 39 - BMW Mini - B Final

Race (5 Laps) started at 15:13:11

Blyton 0.808 miles



Lap	Lap Tm	Diff	Time of Day	Lap	Lap Tm	Diff	Time of Day	Lap	Lap Tm	Diff	Time of Day
(12) Harvey	/ HARMAN										
1			15:14:21.053								
2	1:11.018	+1.396	15:15:32.071								
3	1:11.241	+1.619	15:16:43.312								
4	1:09.622		15:17:52.934								
5	1:10.408	+0.786	15:19:03.342								
(56) Ansko	PITKANEN										
1			15:14:21.842								
2	1:11.300		15:15:33.142								
3	1:12.360	+1.060	15:16:45.502								
4	1:14.542	+3.242	15:18:00.044								
5	1:12.868	+1.568	15:19:12.912								
(55) Michae	el AMLIN										
1			15:14:23.952								
2	1:12.432	+1.875	15:15:36.384								
3	1:10.557		15:16:46.941								
4	1:14.923	+4.366	15:18:01.864								
5	1:13.768	+3.211	15:19:15.632								
(51) Wesley	/ WICKENS										
1			15:14:23.186								
2	1:14.069	+3.024	15:15:37.255								
3	1:11.045		15:16:48.300								
4	1:12.526	+1.481	15:18:00.826								
5	1:17.969	+6.924	15:19:18.795								

**Clerk of the Course** 

Sig: Time:

**Chief Timekeeper: Ian Sharp (SMART Timing)** 

Results available at www.smart-timing.co.uk and www.speedhive.com

Printed: 26/06/2022 15:21:07

Orbits









Lapchart


**All Classes** 

Race 39 - BMW Mini - B Final

Race (5 Laps) started at 15:13:11

Blyton 0.808 miles

26/06/2022 15:54



Competitors		Laps							
		1	2	3	4	5			
Harvey HARMAN (12)	1	12	12	12	12	12			
Ansko PITKANEN (56)	2	56	56	56	56	56			
Wesley WICKENS (51)	3	51	55	55	51	55			
Michael AMLIN (55)	4	55	51	51	55	51			

Clerk of the Course Orbits

Sig: Time:

**Chief Timekeeper: Ian Sharp (SMART Timing)** 

Results available at www.smart-timing.co.uk and www.speedhive.com

Printed: 26/06/2022 15:22:22








Sorted on Laps

**All Classes** 



Pos	No.	Name	Make/Model	CC	Class	Laps	Total Tm	Diff	<b>Best Tm</b>	In Lap	<b>Best Speed</b>
1	888	Tomasz RAMANAUSKAS	Mitsubishi Lancer EVO4	2000T	P4	6	6:42.946		1:07.105	3	43.336
2	11	Paul DAVIS	Subaru Impreza Sti	2000T	P4	6	6:57.397	14.451	1:08.866	2	42.228
Not c	lassifie	ed .									
DNS	193	Christopher BAKER	Subaru Impreza	2000T	P4			DNS		0	-

**Margin of Victory** Avg. Speed **Best Lap Tm Best Speed** Best Lap by

1:07.105

43.336

Clerk of the Course

14.451

Sig: Time:

**Chief Timekeeper: Ian Sharp (SMART Timing)** 

Results available at www.smart-timing.co.uk and www.speedhive.com

43.302

Printed: 26/06/2022 15:28:59



888 - Tomasz RAMANAUSKAS






Race 40 - Production 4x4 - A Final

**All Classes** 

Blyton 0.808 miles 26/06/2022 16:15



Race	(6	Laps)	started	at	15:20:37

Lap	Lap Tm	Diff	Time of Day	Lap	Lap Tm	Diff	Time of Day	"	ap Lap Tm	Diff
388) Toma	sz RAMANAUSK	AS								
1	-		15:21:41.317							
2	1:08.306	+1.201	15:22:49.623							
3	1:07.105		15:23:56.728							
4	1:07.167	+0.062	15:25:03.895							
5	1:07.558	+0.453	15:26:11.453							
6	1:09.123	+2.018	15:27:20.576							
11) Paul D.	AVIS									
1			15:21:42.143							
2	1:08.866		15:22:51.009							
3	1:10.013	+1.147	15:24:01.022							
4	1:11.982	+3.116	15:25:13.004							
5	1:11.416	+2.550	15:26:24.420							
6	1:10.607	+1.741	15:27:35.027							
				I						

**Clerk of the Course** 

Sig: Time:

**Chief Timekeeper: Ian Sharp (SMART Timing)** 

Results available at www.smart-timing.co.uk and www.speedhive.com

Printed: 26/06/2022 15:30:11







Lapchart

**All Classes** 

Race 40 - Production 4x4 - A Final

Race (6 Laps) started at 15:20:37

Blyton 0.808 miles

26/06/2022 16:15



Competitors		Lap	s				
		1	2	3	4	5	6
Tomasz RAMANAUSKAS (888)	1	888	888	888	888	888	888
Paul DAVIS (11)	2	11	11	11	11	11	11
	•						

Clerk of the Course Orbit

Sig: Time:

**Chief Timekeeper: Ian Sharp (SMART Timing)** 

Results available at www.smart-timing.co.uk and www.speedhive.com

Printed: 26/06/2022 15:30:58










Sorted on Laps

All Classes

Race 41 - Modified - A Final - Re-Start

26/06/2022 16:25

Blyton 0.808 miles



Race (6 La	ps) started	at 15:37:18
------------	-------------	-------------

Pos	No.	Name	Make/Model	CC	Class	Laps	<b>Total Tm</b>	Diff	<b>Best Tm</b>	In Lap	<b>Best Speed</b>
1	218	Alex FLETCHER	Honda Civic Type R	2000	М	6	7:18.688		1:12.498	2	40.113
2	744	Alan LAIDLER	Citroen Saxo VTS	1600 16v	М	6	7:23.728	5.040	1:11.839	2	40.481

### **Announcements**

RED FLAG after Leader completed 3 laps - Race re-started







Race 41 - Modified - A Final - Re-Start

26/06/2022 16:25



### Race (6 Laps) started at 15:37:18

**All Classes** 

Lap	Lap Tm	Diff	Time of Day	Lap	Lap Tm	Diff	Time of Day	Lap	Lap Tm	Diff	Time of Day
(218) Alex I	FLETCHER										
1			15:38:27.647								
2	1:12.498		15:39:40.145								
3	1:13.356	+0.858	15:40:53.501								
4	1:14.819	+2.321	15:42:08.320								
5	1:13.874	+1.376	15:43:22.194								
6	1:14.938	+2.440	15:44:37.132								
(744) Alan	LAIDLER										
1			15:38:31.343								
2	1:11.839		15:39:43.182								
3	1:17.762	+5.923	15:41:00.944								
4	1:14.863	+3.024	15:42:15.807								
5	1:13.844	+2.005	15:43:29.651								
6	1:12.521	+0.682	15:44:42.172								

**Clerk of the Course** 

Sig: Time:

**Chief Timekeeper: Ian Sharp (SMART Timing)** 

Results available at www.smart-timing.co.uk and www.speedhive.com

Printed: 26/06/2022 15:47:08









Lapchart


**All Classes** 

Race 41 - Modified - A Final - Re-Start

Race (6 Laps) started at 15:37:18

Blyton 0.808 miles

26/06/2022 16:25



Competitors

Alex FLETCHER (218)

Alan LAIDLER (744)

Laps

1 218 218 218 218 218 218 2 744 744 744 744 744 744

**Clerk of the Course** 

Sig: Time:

**Chief Timekeeper: Ian Sharp (SMART Timing)** 

Results available at www.smart-timing.co.uk and www.speedhive.com

Printed: 26/06/2022 15:47:59







Sorted on Laps

All Classes

Race 42 - FIA Cross Car - A Final

26/06/2022 16:33

Blyton 0.808 miles



Dage /	(6 Lane)	started a	L 1 E. 16.00
Race (	o Laps	) starteu a	t 15:46:08

Pos	No.	Name	Make/Model	CC	Class	Laps	<b>Total Tm</b>	Diff	<b>Best Tm</b>	In Lap	<b>Best Speed</b>
1	23	Luke HOLLY	FIA Cross Car	600	CC	6	6:30.446		1:04.212	6	45.289
2	21	Paul BATSON	FIA Cross Car	600	CC	6	6:53.563	23.117	1:06.042	5	44.034






Race 42 - FIA Cross Car - A Final

**All Classes** 

Race 42 - FIA Cluss Cal - A Fillal

Race (6 Laps) started at 15:46:08

Blyton 0.808 miles 26/06/2022 16:33



	Lap Tm	Diff	Time of Day	Lap	Lap Tm	Diff	Time of Day	Lap	Lap Tm	Diff	Time
ke H	HOLLY										
1			15:47:09.837								
2	1:05.334	+1.122	15:48:15.171								
3	1:10.548	+6.336	15:49:25.719								
4	1:04.265	+0.053	15:50:29.984								
5	1:04.370	+0.158	15:51:34.354								
6	1:04.212		15:52:38.566								
Paul B	ATSON										
1			15:47:16.670								
2	1:08.896	+2.854	15:48:25.566								
3	1:09.261	+3.219	15:49:34.827								
4	1:09.805	+3.763	15:50:44.632								
5	1:06.042		15:51:50.674								
6	1:11.009	+4.967	15:53:01.683								

**Clerk of the Course** 

Sig: Time:

**Chief Timekeeper: Ian Sharp (SMART Timing)** 

Results available at www.smart-timing.co.uk and www.speedhive.com

Printed: 26/06/2022 15:54:51







Lapchart


**All Classes** 

Race 42 - FIA Cross Car - A Final

Race (6 Laps) started at 15:46:08

Blyton 0.808 miles

26/06/2022 16:33



Competitors		Lap	s					
		1	2	3	4	5	6	
Luke HOLLY (23)	1	23	23	23	23	23	23	•
Paul BATSON (21)	2	21	21	21	21	21	21	•

**Clerk of the Course** 

Time: **Chief Timekeeper: Ian Sharp (SMART Timing)** 

Results available at www.smart-timing.co.uk and www.speedhive.com

Printed: 26/06/2022 15:55:41

Sig:







Sorted on Laps

All Classes

Race 43 - BMW Mini - A Final - Re-Start 26/06/2022 16:48

Race (6 Laps) started at 16:15:17



Pos	No.	Name	Make/Model	CC	Class	Laps	Total Tm	Diff	Best Tm	In Lap	Best Speed
1	18	Andrew HAWKES	BMW Mini Cooper S	1600S	BM	6	6:44.920		1:07.415	3	43.137
2	614	Abbie McGUINNESS	BMW Mini Cooper S	1600S	BM	6	6:46.279	1.359	1:07.430	3	43.127
3	581	Harrison BARNES	BMW Mini Cooper S	1600S	BM	6	6:46.949	2.029	1:06.134	3	43.973
4	89	Stephen BLEASDALE	BMW Mini Cooper S	1600S	BM	6	6:54.159	9.239	1:08.597	3	42.394
5	56	Ansko PITKANEN	BMW Mini Cooper S	1600S	BM	6	7:03.624	18.704	1:09.869	3	41.622
Not o	lassifi	ed									
DNS	12	Harvey HARMAN	BMW Mini Cooper S	1600S	BM			DNS		0	-
DNS	34	Nick ABBOTT	BMW Mini Cooper S	1600S	BM			DNS		0	-
DNS	65	Andy BENNETT	BMW Mini Cooper S	1600S	BM			DNS		0	-

### **Announcements**

RED FLAG after Leader completed 2 Laps - Race re-started

RED FLAG after Leader completed 1 Lap - Race re-started. Car No's 12, 34 & 65 Did not take re-start



**All Classes** 



Lap

Lap Tm





### **BTRDA Clubmans Rallycross - Round 5**

Race 43 - BMW Mini - A Final - Re-Start

26/06/2022 16:48

Time of Day

Blyton 0.808 miles

Lap



Lap Tm

Diff

Time of Day

#### Race (6 Laps) started at 16:15:17 Diff Lap Lap Tm Time of Day (18) Andrew HAWKES 16:16:23.463 1:07.790 +0.375 16:17:31.253 1:07.415 3 16:18:38.668 +0.222 16:19:46.305 4 1:07.637 1:08.282 +0.867 16:20:54.587 5 +0.391 16:22:02.393 1:07.806 (614) Abbie McGUINNESS 16:16:24.151 +0.514 16:17:32.095 1:07.944 3 1:07.430 16:18:39.525 +1.235 16:19:48.190 1:08.665 16:20:56.069 5 1:07.879 +0.449 6 1:07.683 +0.253 16:22:03.752 (581) Harrison BARNES 16:16:24.679 16:17:33.994 1:09.315 +3.181 3 1:06.134 16:18:40.128 1:08.584 +2.450 16:19:48.712 +1.755 16:20:56.601 5 1:07.889 6 1:07.821 +1.687 16:22:04.422 (89) Stephen BLEASDALE 16:16:26.005 1:08.936 +0.339 16:17:34.941 3 16:18:43.538 1:08.597 +0.719 16:19:52.854 1:09.316 +0.541 16:21:01.992 5 1:09.138 1:09.640 +1.043 16:22:11.632 (56) Ansko PITKANEN 16:16:28.597

**Clerk of the Course** Sig: Time:

1:10.636

1:10.541

1:10.371

1:11.083

1:09.869

3

4

5

+0.767

+0 672

+0.502

+1.214

16:17:39.233

16:18:49.102

16:19:59 643

16:21:10.014

16:22:21.097

**Chief Timekeeper: Ian Sharp (SMART Timing)** 

Results available at www.smart-timing.co.uk and www.speedhive.com

Printed: 26/06/2022 16:24:31

Orbits









Lapchart


**All Classes** 

Race 43 - BMW Mini - A Final - Re-Start

Race (6 Laps) started at 16:15:17

Blyton 0.808 miles

26/06/2022 16:48



Competitors		Lap	s				
		1	2	3	4	5	6
Andrew HAWKES (18)	1	18	18	18	18	18	18
Abbie McGUINNESS (614)	2	614	614	614	614	614	614
Harrison BARNES (581)	3	581	581	581	581	581	581
Stephen BLEASDALE (89)	4	89	89	89	89	89	89
Ansko PITKANEN (56)	5	56	56	56	56	56	56
-	6						
-	7						
-	8						

Clerk of the Course Orbits

Sig: Time:

**Chief Timekeeper: Ian Sharp (SMART Timing)** 

Results available at www.smart-timing.co.uk and www.speedhive.com

Printed: 26/06/2022 16:25:44








**Sorted on Laps** 

**All Classes** 

Race 44 - Junior - A Final

Blyton 0.808 miles

26/06/2022 16:51



Race (6 Laps) started at 16:25:22

Pos	No.	Name	Make/Model	CC	Class	Laps	Total Tm	Diff	Best Tm	In Lap	<b>Best Speed</b>
1	927	Owen ROBBINS	Suzuki Swift	1300	J	6	6:54.754		1:08.531	6	42.435
2	5	Will OVENDEN	Suzuki Swift	1328	J	6	6:55.992	1.238	1:08.642	6	42.366
3	326	Corey PADGETT	Suzuki Swift	1300	J	6	7:04.799	10.045	1:10.764	3	41.095
4	10	Tyler McALPINE	Suzuki Swift	1300	J	6	7:05.211	10.457	1:10.406	3	41.304
5	59	Holly WOOLLEY	Suzuki Swift	1300	J	6	7:37.974	43.220	1:15.515	5	38.510
6	81	James HAWKES	Suzuki Swift	1300	J	6	7:50.747	55.993	1:17.716	2	37.419






**All Classes** 

Race 44 - Junior - A Final

26/06/2022 16:51



Race (	(6 Laps) s	tarted a	t 16:25:22							10	■**
Lap	Lap Tm	Diff	Time of Day	Lap	Lap Tm	Diff	Time of Day	Lap	Lap Tm	Diff	Time of
(927) Ower	n ROBBINS										
1			16:26:30.498								
2	1:09.702	+1.171	16:27:40.200								
3	1:09.143	+0.612	16:28:49.343								
4	1:09.690	+1.159	16:29:59.033								
5	1:09.489	+0.958	16:31:08.522								
6	1:08.531		16:32:17.053								
(5) Will OV	ENDEN										
1			16:26:31.664								
2	1:10.373	+1.731	16:27:42.037								
3	1:09.257	+0.615	16:28:51.294								
4	1:09.285	+0.643	16:30:00.579								
5	1:09.070	+0.428	16:31:09.649								
6	1:08.642		16:32:18.291								
(326) Core	y PADGETT										
1			16:26:31.408								
2	1:11.605	+0.841	16:27:43.013								
3	1:10.764		16:28:53.777								
4	1:11.222	+0.458	16:30:04.999								
5	1:11.277	+0.513	16:31:16.276								
6	1:10.822	+0.058	16:32:27.098								
(10) Tyler N	McALPINE										
1			16:26:32.944								
2	1:10.935	+0.529	16:27:43.879								
3	1:10.406	. 0 004	16:28:54.285								
4	1:11.010	+0.604	16:30:05.295								
5	1:11.414	+1.008	16:31:16.709								
6	1:10.801	+0.395	16:32:27.510								
(59) Holly V	WOOLLEY		16:26:37.338								
1 2	1:17.458	+1.943	16:27:54.796	1							
3	1:17.456	+1.484	16:29:11.795								
4	1:16.999	+0.756	16:30:28.066								
5		±0.730	16:31:43.581	1							
6	1:15.515 1:16.692	+1.177	16:33:00.273	1							
O	1.10.032	11.177	10.33.00.273								
(81) James	HAWKES		16:26:38.809								
2	1:17.716		16:27:56.525	1							
3	1:19.299	+1.583	16:29:15.824								
4	1:18.720	+1.004	16:30:34.544	1							
5	1:19.907	+2.191	16:31:54.451								
6	1:18.595	+0.879	16:33:13.046								
ŭ		2.0.0									

**Clerk of the Course** 

Sig: Time:

**Chief Timekeeper: Ian Sharp (SMART Timing)** 

Results available at www.smart-timing.co.uk and www.speedhive.com

Printed: 26/06/2022 16:40:26







326 326

10

81 81 81 81

927

326

10

59

326 326

10

Lapchart

All Classes

Will OVENDEN (5)

Tyler McALPINE (10)


Holly WOOLLEY (59)

James HAWKES (81)

Race 44 - Junior - A Final

Blyton 0.808 miles

26/06/2022 16:51



Race (6 Laps) st	arte	d a	t 16	:25	:22	
Competitors		Lap	s			
		1	2	3	4	5
Owen ROBBINS (927)	1	927	927	927	927	927
Corev PADGETT (326)	2	326	5	5	5	5

4 10

6 81

Clerk of the Course

. . .

Sig: Time:

**Chief Timekeeper: Ian Sharp (SMART Timing)** 

Results available at www.smart-timing.co.uk and www.speedhive.com

Printed: 26/06/2022 16:41:42









**Sorted on Laps** 

**All Classes** 

**Race 45 - Production - A Final** 

26/06/2022 17:00

Blyton 0.808 miles

Race (6 Laps) started at 16:37:01

Pos	No.	Name	Make/Model	CC	Class	Laps	Total Tm	Diff	Best Tm	In Lap	Best Speed
1	644	Karl JARVIS	Citroen Saxo VTS	1600 16v	PC B	6	6:45.166		1:07.747	2	42.926
2	72	Cai MAINWARING	Peugeot 106 GTi	1600 16v	PC B	6	6:45.591	0.425	1:07.230	5	43.256
3	100	Mark HENRY	Alfa Romeo 147	1800	PC C	6	6:47.153	1.987	1:07.648	6	42.988
4	401	Charlie TITCOMBE	Citroen Saxo VTS	1600 16v	PC B	6	6:49.989	4.823	1:07.674	5	42.972
5	626	Martin PETERS	Citreon Saxo VTS	160016v	PC B	6	6:50.660	5.494	1:07.520	5	43.070
6	212	Daniel COFIELD	Peugeot 206 GTi	2000	PC C	6	6:56.336	11.170	1:08.389	6	42.523
7	606	Samual NOYE	Citroen Saxo VTS	1600 16V	PC B	6	7:11.482	26.316	1:09.795	3	41.666
Not c	lassifie	ed									
DNF	284	James ASHE	Citroen C2 VTS	1600 16v	PC B	5	5:58.098	DNF	1:09.711	4	41.716



**All Classes** 








### **BTRDA Clubmans Rallycross - Round 5**

Race 45 - Production - A Final

Blyton 0.808 miles 26/06/2022 17:00



Race	(6 Lans) s	tarted a	t 16:37:01
Race			
Lap	Lap Tm	Diff	Time of Day
(644) Karl	JARVIS		
1			16:38:06.994
2	1:07.747		16:39:14.741
3	1:07.838	+0.091	16:40:22.579
4	1:08.169	+0.422	16:41:30.748
5	1:07.827	+0.080	16:42:38.575
6	1:08.478	+0.731	16:43:47.053
(72) Coi M	A INIVATA DINIC		
(72) Car M.	AINWARING		16:38:08.357
2	1:08.003	+0.773	16:39:16.360
3	1:08.090	+0.860	16:40:24.450
4	1:07.646	+0.416	16:41:32.096
5	1:07.230	0.110	16:42:39.326
6	1:08.152	+0.922	16:43:47.478
Ü	1.00.102	. 0.022	10.40.47.470
(100) Mark	HENRY		
1			16:38:09.204
2	1:08.391	+0.743	16:39:17.595
3	1:08.124	+0.476	16:40:25.719
4	1:07.789	+0.141	16:41:33.508
5	1:07.884	+0.236	16:42:41.392
6	1:07.648		16:43:49.040
(401) Char	lie TITCOMBE		
1			16:38:10.228
2	1:08.850	+1.176	16:39:19.078
3	1:08.377	+0.703	16:40:27.455
4	1:08.824	+1.150	16:41:36.279
5	1:07.674		16:42:43.953
6	1:07.923	+0.249	16:43:51.876
	in PETERS		10.00.11.150
1			16:38:11.452
2	1:09.204	+1.684	16:39:20.656
3	1:08.025	+0.505	16:40:28.681
4 _	1:08.333	+0.813	16:41:37.014
5	1:07.520	. 0. 400	16:42:44.534
6	1:08.013	+0.493	16:43:52.547
(212) Dani	el COFIELD		
1			16:38:14.473
2	1:09.146	+0.757	16:39:23.619
3	1:08.655	+0.266	16:40:32.274
4	1:08.485	+0.096	16:41:40.759
5	1:09.075	+0.686	16:42:49.834
6	1:08.389		16:43:58.223
(606) Sam	ual NOYF		
1			16:38:14.003
2	1:10.762	+0.967	16:39:24.765
3	1:09.795		16:40:34.560
4	1:11.801	+2.006	16:41:46.361
5	1:14.182	+4.387	16:43:00.543
6	1:12.826	+3.031	16:44:13.369
(00.4)			
(284) Jame	es ASHE		16:38:16.185
2	1:11.074	+1.363	16:39:27.259
3	1:09.901	+0.190	16:40:37.160
4	1:09.711	3.100	16:41:46.871
5	1:13.114	+3.403	16:42:59.985
3	1.13.114	. 5.405	10.72.03.300

**Clerk of the Course** 

Sig: Time:

**Chief Timekeeper: Ian Sharp (SMART Timing)** 

Results available at www.smart-timing.co.uk and www.speedhive.com

Printed: 26/06/2022 16:46:04









Lapchart


**All Classes** 

Race 45 - Production - A Final

Race (6 Laps) started at 16:37:01

Blyton 0.808 miles

26/06/2022 17:00



Competitors		Lap	)S				
		1	2	3	4	5	6
Karl JARVIS (644)	1	644	644	644	644	644	644
Cai MAINWARING (72)	2	72	72	72	72	72	72
Mark HENRY (100)	3	100	100	100	100	100	100
Charlie TITCOMBE (401)	4	401	401	401	401	401	401
Martin PETERS (626)	5	626	626	626	626	626	626
Samual NOYE (606)	6	606	212	212	212	212	212
Daniel COFIELD (212)	7	212	606	606	606	284	606
James ASHE (284)	8	284	284	284	284	606	

Clerk of the Course Orbits

Sig: Time:

Chief Timekeeper : Ian Sharp (SMART Timing)

Results available at www.smart-timing.co.uk and www.speedhive.com

Printed: 26/06/2022 16:47:01












Sorted on Laps

Blyton 0.808 miles **All Classes** Race 46 - Super Modified - A Final

26/06/2022 17:09



Race (6 Laps) started at 16:48:49

Pos	No.	Name	Make/Model	CC	Class Lap	s Total Tm	Diff	Best Tm	In Lap	<b>Best Speed</b>
1	168	Darren BLEASDALE	Vauxhall VX220	2000T	SM 3 <b>6</b>	6:03.672		1:00.363	3	48.177
2	25	Darren SCOTT	Citroen C2 S1600	1600	SM 1 <b>6</b>	6:20.304	16.632	1:02.355	2	46.637
3	219	Gary COOK	Honda Civic Type R	2000	SM 2 <b>6</b>	6:27.954	24.282	1:04.585	3	45.027
4	62	Phil CHICKEN	Citroen C2	1600	SM 1 <b>6</b>	6:28.568	24.896	1:04.253	5	45.260
5	48	Todd CROOKS	BMW Mini Cooper S	1600T	SM 3 <b>6</b>	6:29.308	25.636	1:03.807	4	45.576
6	704	Dale FORD	Vauxhall Corsa	2000	SM 2 <b>6</b>	6:44.314	40.642	1:06.575	5	43.681
7	61	Michelle SWALLOW	Porsche Boxster	2700	SM 3 <b>6</b>	7:11.423	1:07.751	1:09.202	2	42.023



**All Classes** 








## **BTRDA Clubmans Rallycross - Round 5**

Race 46 - Super Modified - A Final

26/06/2022 17:09





Race 4	io - Supei	Modifie	eu - A Fillai					20/00/	202	2 17:03			
Race (	6 Laps) st	tarted a	t 16:48:49										
Lap	Lap Tm	Diff	Time of Day	La	p	Lap Tm	Diff	Time of Day		Lap	Lap Tm	Diff	Time of Day
(168) Darren	n BLEASDALE												
1			16:49:48.410										
2	1:00.814	+0.451	16:50:49.224										
3	1:00.363		16:51:49.587										
4	1:00.410	+0.047	16:52:49.997										
5	1:00.844	+0.481	16:53:50.841										
6	1:02.435	+2.072	16:54:53.276										
(25) Darren	SCOTT												
1			16:49:49.551										
2	1:02.355		16:50:51.906										
3	1:03.684	+1.329	16:51:55.590										
4	1:04.341	+1.986	16:52:59.931										
5	1:04.084	+1.729	16:54:04.015										
6	1:05.893	+3.538	16:55:09.908										
(219) Gary C	COOK												
1	4 05 400	. 0 000	16:49:52.772										
2	1:05.493	+0.908	16:50:58.265										
3	1:04.585		16:52:02.850										
4	1:04.847	+0.262	16:53:07.697										
5	1:04.714	+0.129	16:54:12.411										
6	1:05.147	+0.562	16:55:17.558										
(62) Phil CH	IICKEN		10:10:53.100										
1	4.05.005	11.610	16:49:53.199										
2	1:05.865	+1.612	16:50:59.064										
3	1:05.015	+0.762	16:52:04.079										
4	1:04.908	+0.655	16:53:08.987										
5	1:04.253		16:54:13.240										
6	1:04.932	+0.679	16:55:18.172										
(48) Todd CF	ROOKS		40:40:50.007										
1	4.05.004	14 007	16:49:56.867										
2	1:05.034	+1.227	16:51:01.901										
3	1:04.570	+0.763	16:52:06.471										
4	1:03.807	.0.054	16:53:10.278										
5	1:03.858	+0.051	16:54:14.136										
6	1:04.776	+0.969	16:55:18.912										
(704) Dale F	ORD		16:40:56 577										
1	4.07.040	+1 070	16:49:56.577										
2	1:07.848	+1.273	16:51:04.425										
3	1:07.343	+0.768	16:52:11.768										
4	1:07.394	+0.819	16:53:19.162										
5	1:06.575	. 1 000	16:54:25.737										
6	1:08.181	+1.606	16:55:33.918										
	e SWALLOW		16.40.50.004										
1	4.00.000		16:49:58.291										
2	1:09.202	. 4 504	16:51:07.493										
3	1:13.736	+4.534	16:52:21.229										
4	1:12.934	+3.732	16:53:34.163										
5	1:11.981	+2.779	16:54:46.144										
6	1:14.883	+5.681	16:56:01.027										

**Clerk of the Course** Sig: Time:

**Chief Timekeeper: Ian Sharp (SMART Timing)** 

Results available at www.smart-timing.co.uk and www.speedhive.com

Printed: 26/06/2022 17:02:26











Lapchart


**All Classes** 

Race 46 - Super Modified - A Final

Race (6 Laps) started at 16:48:49

Blyton 0.808 miles

26/06/2022 17:09



Competitors		Lap	s					
		1	2	3	4	5	6	
Darren BLEASDALE (168)	1	168	168	168	168	168	168	
Darren SCOTT (25)	2	25	25	25	25	25	25	
Gary COOK (219)	3	219	219	219	219	219	219	
Phil CHICKEN (62)	4	62	62	62	62	62	62	
Dale FORD (704)	5	704	48	48	48	48	48	•
Todd CROOKS (48)	6	48	704	704	704	704	704	
Michelle SWALLOW (61)	7	61	61	61	61	61	61	•

Clerk of the Course Orbits

Sig: Time:

**Chief Timekeeper: Ian Sharp (SMART Timing)** 

Results available at www.smart-timing.co.uk and www.speedhive.com

Printed: 26/06/2022 17:03:28












Sorted on Laps

All Classes

Race 47 - Classic - A Final

Blyton 0.808 miles

26/06/2022 17:18



Pos	No.	Name	Make/Model	CC	Class	Laps	Total Tm	Diff	Best Tm	In Lap	Best Speed
1	99	John CROSS	Lancia Stratos R	2800	C 3	6	6:38.321		1:05.666	2	44.286
2	70	Richard MORONEY	Ford Escort	1998	C 2	6	6:39.225	0.904	1:06.289	3	43.870
3	<b>501</b>	David ATTIWELL	Vauxhall Nova	1600	C 2	6	6:39.899	1.578	1:06.520	6	43.717
4	331	David CROCKETT	Vauxhall Chevette	2000	C 2	6	6:44.988	6.667	1:06.660	3	43.626
5	24	Thomas EDMUNDS	Vauxhall Corsa B	1600	C 2	6	7:00.146	21.825	1:07.935	5	42.807
6	17	David EWIN	Ford Fiesta Evo	2000T	C 4	6	7:14.945	36.624	1:11.605	5	40.613
Not c	lassifie	ed									
DNF	183	Jamie McBAIN	Peugeot 205 GTi	1998	C 2			DNF		0	-
DNF	13	Ryan STUTCHBURY	Peugeot 205 GTi	1900	C 2			DNF		0	-










**All Classes** 

Race 47 - Classic - A Final

Blyton 0.808 miles



ace (	(6 Laps) s	tarted a	t 16:58:35								
Lap	Lap Tm	Diff	Time of Day	Lap	Lap Tm	Diff	Time of Day	Lap	Lap Tm	Diff	Tim
9) John C	CROSS										
1	-		16:59:36.780								
2	1:05.666		17:00:42.446								
3	1:07.240	+1.574	17:01:49.686								
4	1:10.353	+4.687	17:03:00.039								
5	1:07.745	+2.079	17:04:07.784								
6	1:05.916	+0.250	17:05:13.700								
0) Richar	d MORONEY										
1			16:59:40.538								
2	1:06.884	+0.595	17:00:47.422								
3	1:06.289		17:01:53.711								
4	1:06.658	+0.369	17:03:00.369								
5	1:07.900	+1.611	17:04:08.269								
6	1:06.335	+0.046	17:05:14.604								
01) David	ATTIWELL										
1			16:59:41.044								
2	1:06.903	+0.383	17:00:47.947								
3	1:06.585	+0.065	17:01:54.532								
4	1:06.869	+0.349	17:03:01.401								
5	1:07.357	+0.837	17:04:08.758								
6	1:06.520		17:05:15.278								
	CROCKETT										
1			16:59:38.690								
2	1:07.424	+0.764	17:00:46.114								
3	1:06.660		17:01:52.774								
4	1:12.184	+5.524	17:03:04.958								
5	1:07.583	+0.923	17:04:12.541								
6	1:07.826	+1.166	17:05:20.367								
	as EDMUNDS		10 50 15 000								
1	4 4	. 7	16:59:45.080								
2	1:15.333	+7.398	17:01:00.413					1			
3	1:08.331	+0.396	17:02:08.744								
4	1:09.431	+1.496	17:03:18.175					1			
5	1:07.935	. 4 400	17:04:26.110								
6	1:09.415	+1.480	17:05:35.525								
7) David I	EWIN		10.50.50.015								
1	4.44.000	10.004	16:59:50.615								
2	1:11.836	+0.231	17:01:02.451								
3	1:11.780	+0.175	17:02:14.231								
4	1:11.898	+0.293	17:03:26.129					1			
5	1:11.605	10.005	17:04:37.734					1			
6	1:12.590	+0.985	17:05:50.324								
								1			
								1			

**Clerk of the Course** 

Time: Sig:

**Chief Timekeeper: Ian Sharp (SMART Timing)** 

Results available at www.smart-timing.co.uk and www.speedhive.com

Printed: 26/06/2022 17:07:53











Lapchart


**All Classes** 

Race 47 - Classic - A Final

Race (6 Laps) started at 16:58:35

Blyton 0.808 miles

26/06/2022 17:18



Competitors		Lap	os				
		1	2	3	4	5	6
John CROSS (99)	1	99	99	99	99	99	99
David CROCKETT (331)	2	331	331	331	70	70	70
Richard MORONEY (70)	3	70	70	70	501	501	501
David ATTIWELL (501)	4	501	501	501	331	331	331
Thomas EDMUNDS (24)	5	24	24	24	24	24	24
David EWIN (17)	6	17	17	17	17	17	17
-	7						
-	8						

Clerk of the Course Orbits

Sig: Time:

**Chief Timekeeper: Ian Sharp (SMART Timing)** 

Results available at www.smart-timing.co.uk and www.speedhive.com

Printed: 26/06/2022 17:09:07








**Sorted on Laps** 

Blyton 0.808 miles **All Classes** Race 48 - Superfinal

26/06/2022 17:25



Race (5 Laps) started at 17:25:33

Pos	No.	Name	Make/Model	CC	Class	Laps	Total Tm	Diff	Best Tm	In Lap	Best Speed
1	99	John CROSS	Lancia Stratos R	2800	C 3	5	5:23.053		1:04.218	3	45.284
2	331	David CROCKETT	Vauxhall Chevette	2000	C 2	5	5:23.570	0.517	1:04.138	2	45.341
3	70	Richard MORONEY	Ford Escort	1998	C 2	5	5:26.056	3.003	1:04.221	3	45.282
4	13	Ryan STUTCHBURY	Peugeot 205 GTi	1900	C 2	5	5:27.102	4.049	1:04.573	3	45.036
5	704	Dale FORD	Vauxhall Corsa	2000	SM 2	5	5:37.539	14.486	1:06.172	5	43.947
6	644	Karl JARVIS	Citroen Saxo VTS	1600 16v	PC B	5	5:47.804	24.751	1:08.853	3	42.236
Not c	lassifie	ed									
DNF	62	Phil CHICKEN	Citroen C2	1600	SM 1	4	4:20.810	DNF	1:03.651	3	45.688
DNF	581	Harrison BARNES	BMW Mini Cooper S	1600S	BM	3	3:24.153	DNF	1:07.127	3	43.322






**All Classes** 

Race 48 - Superfinal

Blyton 0.808 miles 26/06/2022 17:25



Race (	(5 Laps) s	tarted a	t 17:25:33								
Lap	Lap Tm	Diff	Time of Day	Lap	Lap Tm	Diff	Time of Day	Lap	Lap Tm	Diff	Time
(99) John C	ROSS										
1			17:26:36.255								
2	1:04.521	+0.303	17:27:40.776								
3	1:04.218		17:28:44.994								
4	1:05.407	+1.189	17:29:50.401								
5	1:06.157	+1.939	17:30:56.558								
(331) David	CROCKETT										
1			17:26:37.008								
2	1:04.138		17:27:41.146								
3	1:04.578	+0.440	17:28:45.724								
4	1:05.345	+1.207	17:29:51.069								
5	1:06.006	+1.868	17:30:57.075								
(70) Richard	d MORONEY										
1			17:26:37.961								
2	1:04.607	+0.386	17:27:42.568	1							
3	1:04.221		17:28:46.789								
4	1:05.331	+1.110	17:29:52.120								
5	1:07.441	+3.220	17:30:59.561								
(13) Ryan S	STUTCHBURY										
1			17:26:38.550								
2	1:05.018	+0.445	17:27:43.568								
3	1:04.573		17:28:48.141								
4	1:04.753	+0.180	17:29:52.894								
5	1:07.713	+3.140	17:31:00.607								
(704) Dale I	FORD										
1			17:26:42.943								
2	1:08.219	+2.047	17:27:51.162								
3	1:06.903	+0.731	17:28:58.065								
4	1:06.807	+0.635	17:30:04.872								
5	1:06.172		17:31:11.044								
(644) Karl J	ARVIS										
1			17:26:44.628	1							
2	1:09.699	+0.846	17:27:54.327								
3	1:08.853		17:29:03.180	1							
4	1:09.249	+0.396	17:30:12.429	1							
5	1:08.880	+0.027	17:31:21.309								
(62) Phil CH	HICKEN										
1			17:26:39.179								
2	1:05.977	+2.326	17:27:45.156	1							
3	1:03.651		17:28:48.807	1							
4	1:05.508	+1.857	17:29:54.315								
(581) Harris	on BARNES										
1			17:26:42.169								
2	1:08.362	+1.235	17:27:50.531								
3	1:07.127		17:28:57.658	1							
_	·			1							
				1							
				1							

**Clerk of the Course** 

Sig: Time:

**Chief Timekeeper: Ian Sharp (SMART Timing)** 

Results available at www.smart-timing.co.uk and www.speedhive.com

Printed: 26/06/2022 17:33:10







Lapchart


**All Classes** 

Race 48 - Superfinal

Race (5 Laps) started at 17:25:33

Blyton 0.808 miles

26/06/2022 17:25



Competitors		Lap	s			
		1	2	3	4	5
John CROSS (99)	1	99	99	99	99	99
David CROCKETT (331)	2	331	331	331	331	331
Richard MORONEY (70)	3	70	70	70	70	70
Ryan STUTCHBURY (13)	4	13	13	13	13	13
Phil CHICKEN (62)	5	62	62	62	62	704
Harrison BARNES (581)	6	581	581	581	704	644
Dale FORD (704)	7	704	704	704	644	_
Karl JARVIS (644)	8	644	644	644	_	

Clerk of the Course Orbits

Sig: Time:

**Chief Timekeeper: Ian Sharp (SMART Timing)** 

Results available at www.smart-timing.co.uk and www.speedhive.com

Printed: 26/06/2022 17:34:26

