BTRDA Rallycross Championship

Round 1 - Blyton Park

26th March 2023





















Telephone: 01896 – 752447



S.M.A.R.T Scottish Motorsports Automatic Race Timing

Ravenslea, Melrose Road, Galashiels, TD1 2AT











BTRDA Clubmans Rallycross - Round 1

Sorted on Laps

Race 1 - Modified 4x4 - Heat 1

Blyton 0.908 miles 26/03/2023 10:30

Race	(4 Laps)	started	at 10:23:29	

Pos	No.	Name	Make/Model	CC	Class	Laps	Total Tm	Diff	Best Tm	In Lap	Best Speed
1	888	Tomasz RAMANUASKAS	Mitsubishi Lancer	2000	P4 A	4	4:17.014		1:04.795	4	50.437
2	15	Max LANGMAID	BMW Mini All4	1600T	M4 B	4	4:19.574	2.560	1:05.587	3	49.828
3	93	David BELL	BMW Mini All4	1600T	M4 B	4	4:19.866	2.852	1:04.609	2	50.582
4	193	Christopher BAKER	Subaru Impreza	2000T	P4 A	4	4:23.555	6.541	1:05.622	2	49.802
5	28	Edward STALLARD	BMW Mini All4	1600T	M4 B	4	4:24.348	7.334	1:05.070	2	50.224
6	18	Andrew HAWKES	BMW Mini All4	1600T	M4 B	4	4:39.795	22.781	1:09.231	4	47.205

Margin of Victory Avg. Speed Best Lap Tm Best Speed Best Lap by

2.560 50.862 1:04.609 50.582 93 - David BELL

Clerk of the Course

Sig: Time:

Chief Timekeeper: Ian Sharp (SMART Timing)

Results available at www.smart-timing.co.uk and www.speedhive.com













BTRDA Clubmans Rallycross - Round 1

Race 1 - Modified 4x4 - Heat 1

_

Race (4 Laps) started at 10:23:29

Blyton 0	.908 r	niles	
26/02/2	0022 1	U-3U -	



Lap	Lap Tm	Diff	Time of Day	Lap	Lap Tm	Diff	Time of Day	1	Lap	Lap Tm	Diff	Time of Day
(888) Toma	asz RAMANUASK	AS										
1			10:24:31.692									
2	1:04.927	+0.132	10:25:36.619									
3	1:04.796	+0.001	10:26:41.415									
4	1:04.795		10:27:46.210									
(15) Max L	ANGMAID											
1			10:24:31.197									
2	1:05.780	+0.193	10:25:36.977									
3	1:05.587		10:26:42.564									
4	1:06.206	+0.619	10:27:48.770									
(93) David	BELL											
1			10:24:33.586									
2	1:04.609		10:25:38.195									
3	1:05.932	+1.323	10:26:44.127									
4	1:04.935	+0.326	10:27:49.062									
(193) Chris	stopher BAKER											
1			10:24:34.649									
2	1:05.622		10:25:40.271									
3	1:05.655	+0.033	10:26:45.926									
4	1:06.825	+1.203	10:27:52.751									
(28) Edwar	rd STALLARD											
1			10:24:36.405									
2	1:05.070		10:25:41.475									
3	1:06.015	+0.945	10:26:47.490									
4	1:06.054	+0.984	10:27:53.544									
(18) Andre	w HAWKES											
1			10:24:39.338					1				
2	1:10.005	+0.774	10:25:49.343									
3	1:10.417	+1.186	10:26:59.760									
4	1:09.231		10:28:08.991									
								1				

Clerk of the Course

Sig: Time:

Chief Timekeeper: Ian Sharp (SMART Timing)

Results available at www.smart-timing.co.uk and www.speedhive.com

Printed: 27/03/2023 17:21:41













Lapchart


All Classes

Race 1 - Modified 4x4 - Heat 1

Race (4 Laps) started at 10:23:29

Blyton 0.908 miles

26/03/2023 10:30



Competitors		Lap	s		
		1	2	3	4
Max LANGMAID (15)	1	15	888	888	888
Tomasz RAMANUASKAS (888)	2	888	15	15	15
David BELL (93)	3	93	93	93	93
Christopher BAKER (193)	4	193	193	193	193
Edward STALLARD (28)	5	28	28	28	28
Andrew HAWKES (18)	6	18	18	18	18

Clerk of the Course Orbits

Sig: Time:

Chief Timekeeper: Ian Sharp (SMART Timing)

Results available at www.smart-timing.co.uk and www.speedhive.com

Printed: 27/03/2023 17:22:01







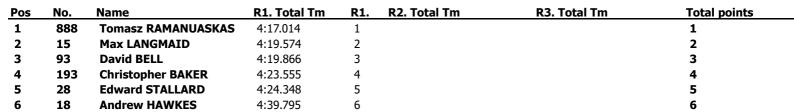






All Classes Blyton 0.908 miles

Modfied 4x4 - Points



Clerk of the Course

Sig: Time:

Chief Timekeeper: Ian Sharp (SMART Timing)

Results available at www.smart-timing.co.uk and www.speedhive.com

Printed: 27/03/2023 17:49:41



Orbits










Sorted on Laps

All Classes Blyton 0.908 miles

Race 2 - Supermodified - Heat 1

26/03/2023 10:37



Race (4 Laps) started at 10:35:55

Pos	No.	Name	Make/Model	CC	Class	Laps	Total Tm	Diff	Best Tm	In Lap	Best Speed
1	219	Gary COOK	Ford Fiesta ST Mk6	2000	SM B	4	4:13.544		1:03.548	3	51.427
2	48	Todd CROOKS	BMW Mini Cooper S	1600T	SM C	4	4:14.171	0.627	1:02.886	3	51.968
3	184	Chris SMITH	Honda Civic Type R	2000	М	4	4:16.151	2.607	1:04.311	4	50.817
4	62	Phil CHICKEN	Citroen C2	1600	SM A	4	4:24.620	11.076	1:04.137	3	50.955
5	414	Tony CHRISP	Vauxhall Nova	1959T	SM D	4	4:32.831	19.287	1:07.124	3	48.687
Not c	lassifie	ed									
DNF	39	Fred LING	Ford Fiesta Mk6	2400	SM C	1	1:01.708	DNF		0	-
DNS	2	Richard MOORE	Mercedes SLK V8	4000	SM C			DNS		0	-

Announcements

Car No.62 - Racetime includes 5 second False Start penalty

 Margin of Victory
 Avg. Speed
 Best Lap Tm
 Best Speed
 Best Lap by

 0.627
 51.558
 1:02.886
 51.968
 48 - Todd CROOKS

Clerk of the Course

Sig: Time:

Chief Timekeeper: Ian Sharp (SMART Timing)

Results available at www.smart-timing.co.uk and www.speedhive.com

Printed: 27/03/2023 17:35:54














BTRDA Clubmans Rallycross - Round 1

Race 2 - Supermodified - Heat 1

Race (4 Laps) started at 10:35:55

Blyton 0.908 miles 26/03/2023 10:37



	(p- / -											
Lap	Lap Tm	Diff	Time of Day	Lap	Lap Tm	Diff	Time of Day	La	ap L	ap Tm	Diff	Time of D
(219) Gary	соок											
1			10:36:57.668									
2	1:04.313	+0.765	10:38:01.981									
3	1:03.548		10:39:05.529									
4	1:03.629	+0.081	10:40:09.158									
(48) Todd (CROOKS											
1			10:36:59.524									
2	1:03.584	+0.698	10:38:03.108									
3	1:02.886		10:39:05.994									
4	1:03.791	+0.905	10:40:09.785									
(184) Chris	SMITH											
1			10:36:58.057									
2	1:04.445	+0.134	10:38:02.502									
3	1:04.952	+0.641	10:39:07.454									
4	1:04.311		10:40:11.765									
(62) Phil Cl	HICKEN											
1			10:37:01.966									
2	1:04.780	+0.643	10:38:06.746									
3	1:04.137		10:39:10.883									
4	1:04.351	+0.214	10:40:15.234									
(414) Tony	CHRISP											
1			10:37:04.169									
2	1:08.704	+1.580	10:38:12.873									
3	1:07.124		10:39:19.997									
4	1:08.448	+1.324	10:40:28.445									
(39) Fred L	INC											
1	ING		10:36:57.322									
' 💻			10.30.37.322									
								I				

Clerk of the Course

Sig: Time:

Chief Timekeeper: Ian Sharp (SMART Timing)

Results available at www.smart-timing.co.uk and www.speedhive.com

Printed: 27/03/2023 17:39:43











Lapchart


All Classes

Race 2 - Supermodified - Heat 1

Race (4 Laps) started at 10:35:55

Blyton 0.908 miles

26/03/2023 10:37



Competitors		Lap	s		
		1	2	3	4
Fred LING (39)	1	39	219	219	219
Gary COOK (219)	2	219	184	48	48
Chris SMITH (184)	3	184	48	184	184
Todd CROOKS (48)	4	48	62	62	62
Phil CHICKEN (62)	5	62	414	414	414
Tony CHRISP (414)	6	414	_		
	7				

Clerk of the Course Orbits

Sig: Time:

Chief Timekeeper: Ian Sharp (SMART Timing)

Results available at www.smart-timing.co.uk and www.speedhive.com

Printed: 27/03/2023 17:39:58









All Classes

Super Modified - Points



Pos	No.	Name	R1. Total Tm	R1.	R2. Total Tm	R3. Total Tm	Total points
1	219	Gary COOK	4:13.544	1			1
2	48	Todd CROOKS	4:14.171	2			2
3	184	Chris SMITH	4:16.151	3			3
4	62	Phil CHICKEN	4:24.620	4			4
5	414	Tony CHRISP	4:32.831	5			5
DNF	39	Fred LING		80			80
DNS	2	Richard MOORE		90			90

Clerk of the Course

Sig: Time:

Chief Timekeeper: Ian Sharp (SMART Timing)

Results available at www.smart-timing.co.uk and www.speedhive.com

Printed: 27/03/2023 17:45:47











Sorted on Laps

All Classes Blyton 0.908 miles

Race 3 - BMW Mini - Heat 1a 26/03/2023 10:44

Race (4 Laps) started at 10:43:50

Pos	No.	Name	Make/Model	CC	Class	Laps	Total Tm	Diff	Best Tm	In Lap	Best Speed
1	112	Harvey HARMAN	BMW Mini Cooper R53	1600S	BM	4	4:26.533		1:06.661	4	49.025
2	614	Abbie McGUINNESS	BMW Mini Cooper R53	1600S	BM	4	4:27.065	0.532	1:06.580	3	49.085
3	4	David ELLIS	BMW Mini Cooper R53	1600S	BM	4	4:27.604	1.071	1:06.318	2	49.279
4	144	Leigh-Anne SEDGEWICK	BMW Mini Cooper R53	1600S	BM	4	4:30.752	4.219	1:06.781	4	48.937
5	81	James HAWKES	BMW Mini Cooper R53	1600S	BM	4	4:54.593	28.060	1:11.938	3	45,429

Margin of Victory Avg. Speed Best Lap Tm Best Speed Best Lap by

1:06.318

49.279

Clerk of the Course

0.532

Sig: Time:

Chief Timekeeper: Ian Sharp (SMART Timing)

Results available at www.smart-timing.co.uk and www.speedhive.com

49.046

Printed: 27/03/2023 17:51:01

BTRDA
THE RACING CAR SHOW

4 - David ELLIS











BTRDA Clubmans Rallycross - Round 1

Race 3 - BMW Mini - Heat 1a

Blyton 0.908 miles 26/03/2023 10:44



Race (4 Laps) started at 10:43:50

Lap	Lap Tm	Diff	Time of Day	Lap	Lap Tm	Diff	Time of Day	Lap	Lap Tm	Diff	Time of Day
(112) Harve	ey HARMAN										
1			10:44:56.031								
2	1:06.901	+0.240	10:46:02.932								
3	1:07.198	+0.537	10:47:10.130								
4	1:06.661		10:48:16.791								
(614) Abbie	e McGUINNESS										
1			10:44:56.522								
2	1:07.460	+0.880	10:46:03.982								
3	1:06.580		10:47:10.562								
4	1:06.761	+0.181	10:48:17.323								
(4) David E	ELLIS										
1			10:44:56.900								
2	1:06.318		10:46:03.218								
3	1:07.911	+1.593	10:47:11.129								
4	1:06.733	+0.415	10:48:17.862								
(144) Leigh	h-Anne SEDGEWI	CK									
1	TAULIC CEDCETTI	OIT	10:44:57.725								
2	1:09.254	+2.473	10:46:06.979								
3	1:07.250	+0.469	10:47:14.229								
4	1:06.781	0.100	10:48:21.010								
(81) James	. HΔWKES										
1	TIAWILLO		10:45:04.068								
2	1:14.386	+2.448	10:46:18.454								
3	1:11.938	12.440	10:47:30.392								
4	1:14.459	+2.521	10:47:30:392								
-	1.14.433	12.021	10.40.44.001								

Clerk of the Course Orbit

Sig: Time:

Chief Timekeeper: Ian Sharp (SMART Timing)

Results available at www.smart-timing.co.uk and www.speedhive.com

Printed: 27/03/2023 17:51:38













Lapchart


All Classes

Race 3 - BMW Mini - Heat 1a

Race (4 Laps) started at 10:43:50

Blyton 0.908 miles

26/03/2023 10:44



Competitors		Lap	s		
		1	2	3	4
Harvey HARMAN (112)	1	112	112	112	112
Abbie McGUINNESS (614)	2	614	4	614	614
David ELLIS (4)	3	4	614	4	4
Leigh-Anne SEDGEWICK (144)	4	144	144	144	144
James HAWKES (81)	5	81	81	81	81

Clerk of the Course

Sig: Time:

Chief Timekeeper: Ian Sharp (SMART Timing)

Results available at www.smart-timing.co.uk and www.speedhive.com

Printed: 27/03/2023 17:51:50



Orbits









Sorted on Laps

Blyton 0.908 miles **All Classes**

26/03/2023 10:51 Race 4 - BMW Mini - Heat 1b

Race (4 Laps) started at 10:51:17

Pos	No.	Name	Make/Model	CC	Class	Laps	Total Tm	Diff	Best Tm	In Lap	Best Speed
1	7	Charlie MORONEY	BMW Mini Cooper R53	1600S	BM	4	4:22.764		1:06.162	4	49.395
2	77	Ben SAYER	BMW Mini Cooper R53	1600S	BM	4	4:23.902	1.138	1:05.582	3	49.832
3	744	Alan LAIDLER	BMW Mini Cooper R53	1600S	BM	4	4:29.666	6.902	1:07.500	2	48.416
4	55	Michael AMLIN	BMW Mini Cooper R53	1600S	BM	4	4:41.122	18.358	1:09.731	2	46.867
5	20	Gus GI ASS	RMW Mini Cooper R53	16005	RM	4	4.59 575	36 811	1.11 867	4	45 474

Margin of Victory Avg. Speed **Best Lap Tm Best Speed Best Lap by** 1.138

49.749 1:05.582 49.832 77 - Ben SAYER

Clerk of the Course

Sig: Time:

Chief Timekeeper: Ian Sharp (SMART Timing)

Results available at www.smart-timing.co.uk and www.speedhive.com

Printed: 27/03/2023 17:52:05



Orbits












BTRDA Clubmans Rallycross - Round 1

Race (4 Laps) started at 10:51:17

Race 4 - BMW Mini - Heat 1b

Blyton 0.908 miles 26/03/2023 10:51



Lap	Lap Tm	Diff	Time of Day	Lap	Lap Tm	Diff	Time of Day	Lap	Lap Tm	Diff	Time of Day
(7) Charlie	MORONEY										
1			10:52:21.067								
2	1:06.807	+0.645	10:53:27.874								
3	1:06.572	+0.410	10:54:34.446								
4	1:06.162		10:55:40.608								
(77) Ben S	AYER										
1			10:52:23.397								
2	1:06.466	+0.884	10:53:29.863								
3	1:05.582		10:54:35.445								
4	1:06.301	+0.719	10:55:41.746								
(744) Alan	LAIDLER										
1			10:52:22.954								
2	1:07.500		10:53:30.454								
3	1:08.884	+1.384	10:54:39.338								
4	1:08.172	+0.672	10:55:47.510								
(55) Michae	el AMLIN										
1			10:52:26.921								
2	1:09.731		10:53:36.652								
3	1:10.650	+0.919	10:54:47.302								
4	1:11.664	+1.933	10:55:58.966								
(20) Gus G	SLASS										
1			10:52:35.240								
2	1:15.956	+4.089	10:53:51.196								
3	1:14.356	+2.489	10:55:05.552								
4	1:11.867		10:56:17.419								

Clerk of the Course

Sig: Time:

Chief Timekeeper: Ian Sharp (SMART Timing)

Results available at www.smart-timing.co.uk and www.speedhive.com

Printed: 27/03/2023 17:52:17













Lapchart


All Classes

Race 4 - BMW Mini - Heat 1b

Race (4 Laps) started at 10:51:17

Blyton 0.908 miles

26/03/2023 10:51



Competitors		Lap	s		
		1	2	3	4
Charlie MORONEY (7)	1	7	7	7	7
Alan LAIDLER (744)	2	744	77	77	77
Ben SAYER (77)	3	77	744	744	744
Michael AMLIN (55)	4	55	55	55	55
Gus GLASS (20)	5	20	20	20	20

Clerk of the Course Orbits

Sig: Time:

Chief Timekeeper: Ian Sharp (SMART Timing)

Results available at www.smart-timing.co.uk and www.speedhive.com

Printed: 27/03/2023 17:52:31













All Classes

BMW Mini - Heat 1

Slyton 0	.908	miles	5					
•								
				Г				

Pos	No.	Name	Make/Model	Class Code	Laps	Total Tm	Points
1	7	Charlie MORONEY	BMW Mini Cooper R53	BM	4	4:22.764	1
2	77	Ben SAYER	BMW Mini Cooper R53	BM	4	4:23.902	2
3	112	Harvey HARMAN	BMW Mini Cooper R53	BM	4	4:26.533	3
4	614	Abbie McGUINNESS	BMW Mini Cooper R53	BM	4	4:27.065	4
5	4	David ELLIS	BMW Mini Cooper R53	BM	4	4:27.604	5
6	744	Alan LAIDLER	BMW Mini Cooper R53	BM	4	4:29.666	6
7	144	Leigh-Anne SEDGEWICK	BMW Mini Cooper R53	BM	4	4:30.752	7
8	55	Michael AMLIN	BMW Mini Cooper R53	BM	4	4:41.122	8
9	81	James HAWKES	BMW Mini Cooper R53	BM	4	4:54.593	9
10	20	Gus GLASS	BMW Mini Cooper R53	BM	4	4:59.575	10

Clerk of the Course Orb

Sig: Time:

Chief Timekeeper: Ian Sharp (SMART Timing)

Results available at www.smart-timing.co.uk and www.speedhive.com

Printed: 27/03/2023 17:53:28







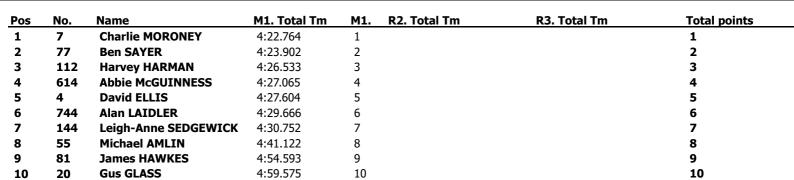






All Classes Blyton 0.908 miles

BMW Mini - Points



Clerk of the Course Orbits

Sig: Time:

Chief Timekeeper: Ian Sharp (SMART Timing)

Results available at www.smart-timing.co.uk and www.speedhive.com







Sorted on Laps


All Classes

Race 5 - Modified - Heat 1

Race (4 Laps) started at 10:57:50

Blyton 0.908 miles

26/03/2023 10:58



Pos	No.	Name	Make/Model	СС	Class	Laps	Total Tm	Diff	Best Tm	In Lap	Best Speed
1	84	Chris SMITH	Honda Civic Type R	2000	М	4	4:58.675		1:15.485	2	43.294
2	11	Robert TINTO	Ford Puma	1700	M	4	5:00.773	2.098	1:12.965	3	44.790

Margin of VictoryAvg. SpeedBest Lap TmBest SpeedBest Lap by2.09843.7681:12.96544.79011 - Robert TINTO

Clerk of the Course

Sig: Time:

Chief Timekeeper: Ian Sharp (SMART Timing)

Results available at www.smart-timing.co.uk and www.speedhive.com








All Classes

Race 5 - Modified - Heat 1 Race (4 Laps) started at 10:57:50 Blyton 0.908 miles



10:59:01.169 1:15.485 11:00:16.654 1:16.755 1:15.590 1:105:48.999	•											
1:15.485	0	Lap Tm	Diff	Time of Day	Lap	Lap Tm	Diff	Time of Day	Lap	Lap Tm	Diff	Ti
11:15.485	hris SI	MITH										
3 1:16.755 +1.270 11:01:33.409 4 1:15.590 +0.105 11:02:48.999 Robert TINTO 1 10:59:10.024 2 1:15.127 +2.162 11:00:25.151 3 1:12.965 11:01:38.116	1			10:59:01.169								
4 1:15.590 +0.105 11:02:48.999 Robert TINTO 1	2	1:15.485		11:00:16.654								
Robert TINTO 1	3	1:16.755	+1.270	11:01:33.409								
1	4	1:15.590	+0.105	11:02:48.999								
1	1) Robert	TINTO										
2 1:15.127 +2.162 11:00:25.151 3 1:12.965 11:01:38.116	1	111110		10:59:10 024								
3 1:12.965 11:01:38.116	2	1:15.127	+2.162									
	3											
	4		+0.016									

Clerk of the Course

Sig:

Time: **Chief Timekeeper: Ian Sharp (SMART Timing)**

Results available at www.smart-timing.co.uk and www.speedhive.com





Lapchart


All Classes

Race 5 - Modified - Heat 1

Race (4 Laps) started at 10:57:50

Blyton 0.908 miles

26/03/2023 10:58



Competitors		Lap	s			
		1	2	3	4	
Chris SMITH (84)	1	84	84	84	84	_
Pobort TINITO (11)	2	11	11	11	11	-

Clerk of the Course

Sig: Time:

Chief Timekeeper: Ian Sharp (SMART Timing)

Results available at www.smart-timing.co.uk and www.speedhive.com

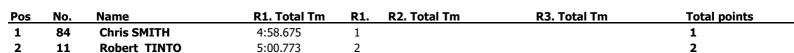






All Classes Blyton 0.908 miles

Modified - Points



Clerk of the Course Orbits

Sig: Time:

Chief Timekeeper: Ian Sharp (SMART Timing)

Results available at www.smart-timing.co.uk and www.speedhive.com







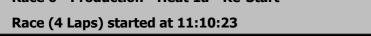




Sorted on Laps

Blyton 0.908 miles **All Classes**

26/03/2023 11:05 Race 6 - Production - Heat 1a - Re-Start



Pos	No.	Name	Make/Model	CC	Class	Laps	Total Tm	Diff	Best Tm	In Lap	Best Speed
1	626	Martin PETERS	Citreon Saxo VTS	160016v	PC A	4	4:31.429		1:06.720	2	48.982
2	284	James ASHE	Citroen C2 VTS	1600 16v	PC A	4	4:38.228	6.799	1:09.541	2	46.995
3	757	Johnathan BENNETT	Citroen Saxo VTS	1600 16v	PC A	4	4:47.813	16.384	1:11.978	3	45.404
4	777	Kestutis BUTKIS	Suzuki Swift	1600	PC A	4	5:06.269	34.840	1:16.144	2	42.920
Not c	lassifie	ed									
DNF	98	Jonny CHRISP	Citroen Saxo VTS	1600 16v	PC A	3	3:22.325	DNF	1:08.321	3	47.834

Announcements

RED FLAG after Leader completed 2 Laps - Race re-started

Margin of Victory Avg. Speed **Best Lap Tm Best Speed** Best Lap by 6.799 48.161 1:06.720 48.982 626 - Martin PETERS

Clerk of the Course

Sig: Time:

Chief Timekeeper: Ian Sharp (SMART Timing)

Results available at www.smart-timing.co.uk and www.speedhive.com











Blyton 0.908 miles

26/03/2023 11:05



BTRDA Clubmans Rallycross - Round 1

Race 6 - Production - Heat 1a - Re-Start

Race (4	l Laps) sta	rted at	11:10:23								
Lap	Lap Tm	Diff	Time of Day	Lap	Lap Tm	Diff	Time of Day	Lap	Lap Tm	Diff	Time of Day
(626) Martin I	PETERS										
1			11.11.31 160								

(626) Marti	n PETERS		
1			11:11:31.169
2	1:06.720		11:12:37.889
3	1:08.366	+1.646	11:13:46.255
4	1:08.446	+1.726	11:14:54.701
(284) Jame	es ASHE		
1			11:11:31.614
2	1:09.541		11:12:41.155
3	1:09.890	+0.349	11:13:51.045
4	1:10.455	+0.914	11:15:01.500
(757) John	athan BENNETT		
1			11:11:34.566
2	1:12.016	+0.038	11:12:46.582
3	1:11.978		11:13:58.560
4	1:12.525	+0.547	11:15:11.085
(777) Kestu	utis BUTKIS		
1			11:11:37.652
2	1:16.144		11:12:53.796
3	1:17.331	+1.187	11:14:11.127
4	1:18.414	+2.270	11:15:29.541
(98) Jonny	CHRISP		
1			11:11:28.705
2	1:08.571	+0.250	11:12:37.276
3	1:08.321		11:13:45.597

Clerk of the Course

Sig: Time:

Chief Timekeeper: Ian Sharp (SMART Timing)

Results available at www.smart-timing.co.uk and www.speedhive.com














Lapchart

All Classes

26/03/2023 11:05



Race (4 Laps) started at 11:10:23

Race 6 - Production - Heat 1a - Re-Start

Competitors		Lap	s		
		1	2	3	4
Jonny CHRISP (98)	1	98	98	98	626
Martin PETERS (626)	2	626	626	626	284
James ASHE (284)	3	284	284	284	757
Johnathan BENNETT (757)	4	757	757	757	777
Kestutis BUTKIS (777)	5	777	777	777	-

Clerk of the Course Orbits

Sig: Time:

Chief Timekeeper: Ian Sharp (SMART Timing)

Results available at www.smart-timing.co.uk and www.speedhive.com











Sorted on Laps

Race 7 - Production - Heat 1b - Re-Start

26/03/2023 11:15

DNS

Blyton 0.908 miles

Race (4 Laps) started at 11:34:53

Stuart WOOLLEN

All Classes

DNS 26

Pos	No.	Name	Make/Model	СС	Class	Laps	Total Tm	Diff	Best Tm	In Lap	Best Speed
1	606	Samual NOYE	Citroen Saxo VTS	1600 16V	PC A	4	4:40.590		1:10.403	4	46.420
2	100	Mark HENRY	Alfa Romeo 147	1950	PC B	4	4:41.348	0.758	1:10.855	2	46.123
3	605	James ORTON	Peugeot 106 GTi	1600 16v	PC A	4	4:41.751	1.161	1:06.951	3	48.813
4	88	Daniel GRIFFITHS	Citroen C2 VTS	1600 16v	PC A	4	4:55.554	14.964	1:11.580	2	45.656
Not c	lassifie	ed									
DNF	179	Mark FINCH	Renault Clio 172	2000	PC B	1	1:18.288	DNF		0	-

1600 16v PC A

Peugeot 106 GTi

Announcements

RED FLAG after Leader completed 1 Laps - Race re-started

 Margin of Victory
 Avg. Speed
 Best Lap Tm
 Best Speed
 Best Lap by

 0.758
 46.589
 1:06.951
 48.813
 605 - James ORTON

Clerk of the Course

Sig: Time:

Chief Timekeeper: Ian Sharp (SMART Timing)

Results available at www.smart-timing.co.uk and www.speedhive.com














BTRDA Clubmans Rallycross - Round 1

Race 7 - Production - Heat 1b - Re-Start

Race (4 Laps) started at 11:34:53

Blyton 0	.908	miles
26/03/2	2023 :	11:15



771	aps) s	tai tea a	111154155									
	Lap Tm	Diff	Time of Day	Lap	Lap Tm	Diff	Time of Day	Ī	Lap	Lap Tm	Diff	Т
ımı	ıal NOYE											
			11:36:01.495									
	1:10.927	+0.524	11:37:12.422									
3	1:11.527	+1.124	11:38:23.949									
4	1:10.403		11:39:34.352									
Mark	HENRY											
1			11:36:01.863									
2	1:10.855		11:37:12.718									
3	1:11.482	+0.627	11:38:24.200									
4	1:10.910	+0.055	11:39:35.110									
5) Jame	s ORTON											
1			11:36:12.717									
2	1:07.274	+0.323	11:37:19.991									
3	1:06.951		11:38:26.942									
4	1:08.571	+1.620	11:39:35.513									
) Daniel	GRIFFITHS											
1			11:36:04.345									
2	1:11.580		11:37:15.925									
3	1:19.736	+8.156	11:38:35.661									
4	1:13.655	+2.075	11:39:49.316									
9) Mark	FINCH											
1	TINOTT		11:36:12.050									
			11.00.12.000									

Clerk of the Course

Sig: Time:

Chief Timekeeper: Ian Sharp (SMART Timing)

Results available at www.smart-timing.co.uk and www.speedhive.com











Lapchart


All Classes

Race 7 - Production - Heat 1b - Re-Start

Race (4 Laps) started at 11:34:53

Blyton 0.908 miles

26/03/2023 11:15



Competitors		Lap	s		
		1	2	3	4
Samual NOYE (606)	1	606	606	606	606
Mark HENRY (100)	2	100	100	100	100
Daniel GRIFFITHS (88)	3	88	88	605	605
Mark FINCH (179)	4	179	605	88	88
James ORTON (605)	5	605			
-	6				

Clerk of the Course Orbit

Sig: Time:

Chief Timekeeper: Ian Sharp (SMART Timing)

Results available at www.smart-timing.co.uk and www.speedhive.com











Blyton 0.908 miles



BTRDA Clubmans Rallycross - Round 1

All Classes

Production - Heat 1

Pos	No.	Name	Make/Model	Class Code	Laps	Total Tm	Points
1	626	Martin PETERS	Citreon Saxo VTS	PC A	4	4:31.429	1
2	284	James ASHE	Citroen C2 VTS	PC A	4	4:38.228	2
3	606	Samual NOYE	Citroen Saxo VTS	PC A	4	4:40.590	3
4	100	Mark HENRY	Alfa Romeo 147	PC B	4	4:41.348	4
5	605	James ORTON	Peugeot 106 GTi	PC A	4	4:41.751	5
6	757	Johnathan BENNETT	Citroen Saxo VTS	PC A	4	4:47.813	6
7	88	Daniel GRIFFITHS	Citroen C2 VTS	PC A	4	4:55.554	7
8	777	Kestutis BUTKIS	Suzuki Swift	PC A	4	5:06.269	8
DNF	98	Jonny CHRISP	Citroen Saxo VTS	PC A	0		80
DNF	179	Mark FINCH	Renault Clio 172	PC B	0		80
DNS	26	Stuart WOOLLEN	Peugeot 106 GTi	PC A	0		90

Clerk of the Course Orbits

Sig: Time:

Chief Timekeeper: Ian Sharp (SMART Timing)

Results available at www.smart-timing.co.uk and www.speedhive.com









Blyton 0.908 miles



8

80

80

90

BTRDA Clubmans Rallycross - Round 1

Kestutis BUTKIS

Mark FINCH

Jonny CHRISP

Stuart WOOLLEN

All Classes

Production - Points

777

179

98

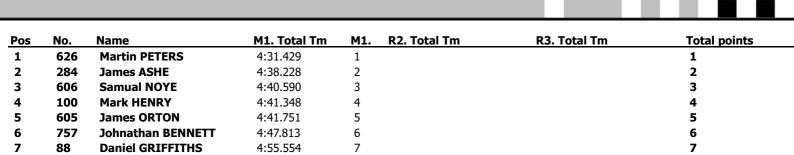
26

8

DNF

DNF

DNS



8

80

80

90

5:06.269

Clerk of the Course Orbits

Sig: Time:

Chief Timekeeper: Ian Sharp (SMART Timing)

Results available at www.smart-timing.co.uk and www.speedhive.com














Sorted on Laps

All Classes

Race 8 - Classic - Heat 1 - Re-Start

Race (4 Laps) started at 11:53:26



Pos	No.	Name	Make/Model	CC	Class	Laps	Total Tm	Diff	Best Tm	In Lap	Best Speed
1	99	John CROSS	Lancia Stratos R	2800	СС	4	4:15.187		1:04.172	2	50.927
2	333	Lee WOOD	Ford Escort Mk2	2000	СВ	4	4:15.398	0.211	1:04.019	2	51.049
3	22	Dan SWAYLAND	Ford Escort Mk1	1600	CA	4	4:31.699	16.512	1:08.149	4	47.955
4	170	Daryl AMBROSE	Peugeot 106 XSi	1600	CA	4	4:49.496	34.309	1:11.054	3	45.994
5	43	Tony BROWES	MG Maestro	1994T	CC	4	4:56.302	41.115	1:12.074	3	45.343
6	422	Helen CROOKS	Classic Mini	1300	C A	4	5:10.831	55.644	1:17.860	4	41.974
Not c	lassifie	ed									
DNS	12	Marc JONES	Toyota MR2	2000T	CC			DNS		0	-
DNS	183	Jamie McBAIN	Peugeot 205 GTi	1998	СВ			DNS		0	_

Announcements

RED FLAG after Leader completed 2 Laps - Race re-started

 Margin of Victory
 Avg. Speed
 Best Lap Tm
 Best Speed
 Best Lap by

 0.211
 51.226
 1:04.019
 51.049
 333 - Lee WOOD

Clerk of the Course

Sig: Time:

Chief Timekeeper: Ian Sharp (SMART Timing)

Results available at www.smart-timing.co.uk and www.speedhive.com













BTRDA Clubmans Rallycross - Round 1

Race 8 - Classic - Heat 1 - Re-Start

26/03/2023 11:22

Blyton 0.908 miles



Race (4 Laps) started at 11:53:26

Lap	Lap Tm	Diff	Time of Day	Lap	Lap Tm	Diff	Time of Day	Lap	Lap Tm	Diff	Time of Day
(99) John (CROSS										
1			11:54:28.130								
2	1:04.172		11:55:32.302								
3	1:04.185	+0.013	11:56:36.487								
4	1:05.235	+1.063	11:57:41.722								
(333) Lee \	WOOD										
1			11:54:28.712								
2	1:04.019		11:55:32.731								
3	1:04.021	+0.002	11:56:36.752								
4	1:05.181	+1.162	11:57:41.933								
(22) Dan S	WAYLAND										
1			11:54:32.759								
2	1:08.510	+0.361	11:55:41.269								
3	1:08.816	+0.667	11:56:50.085								
4	1:08.149		11:57:58.234								
(170) Dary	IAMBROSE										
1			11:54:40.832								
2	1:12.205	+1.151	11:55:53.037								
3	1:11.054		11:57:04.091								
4	1:11.940	+0.886	11:58:16.031								
(43) Tony E	BROWES										
1			11:54:42.934								
2	1:13.410	+1.336	11:55:56.344								
3	1:12.074		11:57:08.418								
4	1:14.419	+2.345	11:58:22.837								
(422) Helei	n CROOKS										
1			11:54:40.440								
2	1:19.774	+1.914	11:56:00.214								
3	1:19.292	+1.432	11:57:19.506								
4	1:17.860		11:58:37.366								

Clerk of the Course Orbits

Sig: Time:

Chief Timekeeper: Ian Sharp (SMART Timing)

Results available at www.smart-timing.co.uk and www.speedhive.com













Lapchart


All Classes

Race 8 - Classic - Heat 1 - Re-Start

Race (4 Laps) started at 11:53:26

Blyton 0.908 miles

26/03/2023 11:22



Competitors		Lap	s		
		1	2	3	4
John CROSS (99)	1	99	99	99	99
Lee WOOD (333)	2	333	333	333	333
Dan SWAYLAND (22)	3	22	22	22	22
Helen CROOKS (422)	4	422	170	170	170
Daryl AMBROSE (170)	5	170	43	43	43
Tony BROWES (43)	6	43	422	422	422
-	7				
-	8				

Clerk of the Course Orbits

Sig: Time:

Chief Timekeeper: Ian Sharp (SMART Timing)

Results available at www.smart-timing.co.uk and www.speedhive.com







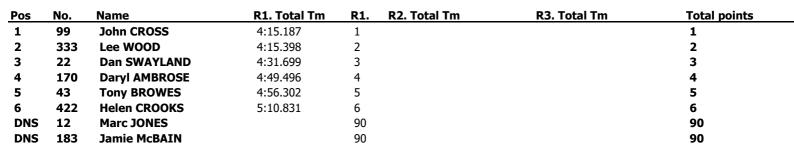






All Classes Blyton 0.908 miles

Classic - Points



Clerk of the Course Orbits

Sig: Time:

Chief Timekeeper: Ian Sharp (SMART Timing)

Results available at www.smart-timing.co.uk and www.speedhive.com





Race 9 - Juniors - Heat 1









BTRDA Clubmans Rallycross - Round 1

Sorted on Laps

All Classes Blyton 0.908 miles

26/03/2023 11:26

Race (4 Laps) started at 12:00:49

Pos	No.	Name	Make/Model	CC	Class	Laps	Total Tm	Diff	Best Tm	In Lap	Best Speed
1	5	Will OVENDEN	Suzuki Swift	1328	J	4	4:39.978		1:09.807	4	46.816
2	326	Corey PADGETT	Suzuki Swift	1300	J	4	4:45.268	5.290	1:10.971	3	46.048
3	10	Tyler McALPINE	Suzuki Swift	1300	J	4	4:47.551	7.573	1:11.608	2	45.638
4	59	Holly WOOLLEY	Suzuki Swift	1300	J	4	4:57.146	17.168	1:14.397	4	43.928
5	754	Jimmy JEAKINS	Nissan Micra	1400	J	4	4:57.756	17.778	1:14.147	2	44.076
6	44	Benjamin BARTLETT	Suzuki Swift	1300	J	4	5:22.735	42.757	1:18.842	4	41.451
7	8	Harvey HUTCHINSON	Suzuki Swift	1300	1	4	5:51.449	1.11.47	1:20.912	2	40 391

Announcements

Car No.44 - Racetime includes 5 second False Start penalty

 Margin of Victory
 Avg. Speed
 Best Lap Tm
 Best Speed
 Best Lap by

 5.290
 46.691
 1:09.807
 46.816
 5 - Will OVENDEN

Clerk of the Course

Sig: Time:

Chief Timekeeper: Ian Sharp (SMART Timing)

Results available at www.smart-timing.co.uk and www.speedhive.com














All Classes

Race 9 - Juniors - Heat 1

Blyton 0.908 miles



Race ((4 Laps) s	tarted a	t 12:00:49										
Lap	Lap Tm	Diff	Time of Day	Laı	р	Lap Tm	ı	Diff	Time of Day	Lap	Lap Tm	Diff	Time of Day
(5) Will OV	ENDEN												
1			12:01:58.615										
2	1:10.359	+0.552	12:03:08.974										
3	1:10.928	+1.121	12:04:19.902										
4	1:09.807		12:05:29.709										
(326) Core	y PADGETT												
1			12:02:00.875										
2	1:11.554	+0.583	12:03:12.429										
3	1:10.971		12:04:23.400										
4	1:11.599	+0.628	12:05:34.999										
(10) Tyler N	McALPINE												
1			12:01:59.865										
2	1:11.608		12:03:11.473										
3	1:13.574	+1.966	12:04:25.047										
4	1:12.235	+0.627	12:05:37.282										
(59) Holly V	WOOLLEY												
1			12:02:02.088										
2	1:15.178	+0.781	12:03:17.266										
3	1:15.214	+0.817	12:04:32.480										
4	1:14.397		12:05:46.877										
(754) Jimm	y JEAKINS												
1			12:02:04.104										
2	1:14.147		12:03:18.251										
3	1:14.953	+0.806	12:04:33.204										
4	1:14.283	+0.136	12:05:47.487										
(44) Benjar	min BARTLETT												
1			12:02:09.128										
2	1:20.222	+1.380	12:03:29.350										
3	1:19.274	+0.432	12:04:48.624										
4	1:18.842		12:06:07.466										
(8) Harvey	HUTCHINSON												
1			12:02:12.820										
2	1:20.912		12:03:33.732										
3	1:23.143	+2.231	12:04:56.875										
4	1:44.305	+23.393	12:06:41.180										

Clerk of the Course

Time: Sig:

Chief Timekeeper: Ian Sharp (SMART Timing)

Results available at www.smart-timing.co.uk and www.speedhive.com













Lapchart


All Classes

Race 9 - Juniors - Heat 1

Race (4 Laps) started at 12:00:49

Blyton 0.908 miles

26/03/2023 11:26



Competitors		Laps						
		1	2	3	4			
Will OVENDEN (5)	1	5	5	5	5			
Tyler McALPINE (10)	2	10	10	326	326			
Corey PADGETT (326)	3	326	326	10	10			
Holly WOOLLEY (59)	4	59	59	59	59			
Jimmy JEAKINS (754)	5	754	754	754	754			
Benjamin BARTLETT (44)	6	44	44	44	44			
Harvey HUTCHINSON (8)	7	8	8	8	8			

Clerk of the Course Orbits

Sig: Time:

Chief Timekeeper: Ian Sharp (SMART Timing)

Results available at www.smart-timing.co.uk and www.speedhive.com







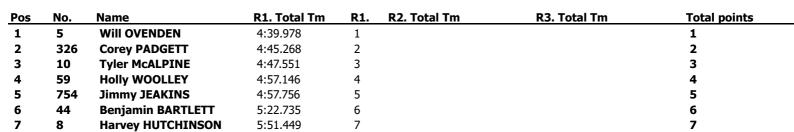






All Classes Blyton 0.908 miles

Juniors - Points



Clerk of the Course Orbits

Sig: Time:

Chief Timekeeper: Ian Sharp (SMART Timing)

Results available at www.smart-timing.co.uk and www.speedhive.com

Printed: 27/03/2023 18:29:21









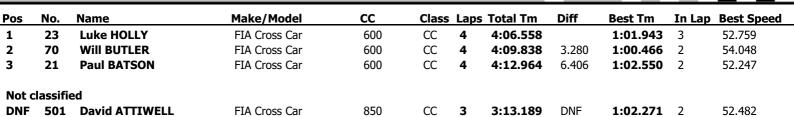


Sorted on Laps

All Classes Blyton 0.908 miles

Race 10 - FIA Cross Car - Heat 1 26/03/2023 11:33

Race (4 Laps) started at 12:08:25



 Margin of Victory
 Avg. Speed
 Best Lap Tm
 Best Speed
 Best Lap by

 3.280
 53.019
 1:00.466
 54.048
 70 - Will BUTLER

Clerk of the Course

Sig: Time:

Chief Timekeeper: Ian Sharp (SMART Timing)

Results available at www.smart-timing.co.uk and www.speedhive.com

Printed: 27/03/2023 18:30:01





All Classes










BTRDA Clubmans Rallycross - Round 1

Race 10 - FIA Cross Car - Heat 1

Race (4 Laps) started at 12:08:25

Blyton 0.908 miles 26/03/2023 11:33



Lap	Lap Tm	Diff	Time of Day	Lap	Lap Tm	Diff	Time of Day	Lap	Lap Tm	Diff	Time of Day
(23) Luke F	HOLLY										
1			12:09:23.454								
2	1:02.980	+1.037	12:10:26.434								
3	1:01.943		12:11:28.377								
4	1:03.585	+1.642	12:12:31.962								
(70) Will BU	JTLER										
1			12:09:28.744								
2	1:00.466		12:10:29.210								
3	1:03.006	+2.540	12:11:32.216								
4	1:03.026	+2.560	12:12:35.242								
(21) Paul B	BATSON										
1			12:09:26.062								
2	1:02.550		12:10:28.612								
3	1:04.235	+1.685	12:11:32.847								
4	1:05.521	+2.971	12:12:38.368								
(501) David	d ATTIWELL										
1			12:09:25.488								
2	1:02.271		12:10:27.759								
3	1:10.834	+8.563	12:11:38.593								
								1			

Clerk of the Course

Sig:

Time: **Chief Timekeeper: Ian Sharp (SMART Timing)**

Results available at www.smart-timing.co.uk and www.speedhive.com

Printed: 27/03/2023 18:30:21

Orbits











Lapchart


All Classes

Race 10 - FIA Cross Car - Heat 1

Race (4 Laps) started at 12:08:25

Blyton	0.908	miles
_	_	

26/03/2023 11:33



Competitors		Laps					
		1	2	3	4		
Luke HOLLY (23)	1	23	23	23	23		
David ATTIWELL (501)	2	501	501	70	70		
Paul BATSON (21)	3	21	21	21	21		
Will BUTLER (70)	4	70	70	501	_1		

Clerk of the Course

Sig: Time:

Chief Timekeeper: Ian Sharp (SMART Timing)

Results available at www.smart-timing.co.uk and www.speedhive.com

Printed: 27/03/2023 18:30:32













All Classes Blyton 0.908 miles

FIA Cross Car - Points

Pos	No.	Name	R1. Total Tm	R1.	R2. Total Tm	R3. Total Tm	Total points
1	23	Luke HOLLY	4:06.558	1			1
2	70	Will BUTLER	4:09.838	2			2
3	21	Paul BATSON	4:12.964	3			3
DNF	501	David ATTIWELL		80			80

Clerk of the Course Orbit

Sig: Time:

Chief Timekeeper: Ian Sharp (SMART Timing)

Results available at www.smart-timing.co.uk and www.speedhive.com

Printed: 27/03/2023 18:33:07













Sorted on Laps

All Classes Blyton 0.908 miles

26/03/2023 12:00

Race (4 Laps) started at 12:16:55

Race 11 - Modified 4x4 - Heat 2

Pos	No.	Name	Make/Model	СС	Class	Laps	Total Tm	Diff	Best Tm	In Lap	Best Speed
1	28	Edward STALLARD	BMW Mini All4	1600T	M4 B	4	4:16.137		1:04.145	2	50.948
2	193	Christopher BAKER	Subaru Impreza	2000T	P4 A	4	4:16.511	0.374	1:04.198	2	50.906
3	888	Tomasz RAMANUASKAS	Mitsubishi Lancer	2000	P4 A	4	4:18.838	2.701	1:03.520	3	51.450
4	93	David BELL	BMW Mini All4	1600T	M4 B	4	4:20.943	4.806	1:04.357	4	50.780
5	18	Andrew HAWKES	BMW Mini All4	1600T	M4 B	4	4:34.951	18.814	1:08.189	3	47.927
Not classified											
DNS	15	Max LANGMAID	BMW Mini All4	1600T	M4 B			DNS		0	-

Margin of Victory Avg. Speed Best Lap Tm Best Speed Best Lap by

0.374 51.036 1:03.520 51.450 888 - Tomasz RAMANUASKAS

Clerk of the Course

Sig: Time:

Chief Timekeeper: Ian Sharp (SMART Timing)

Results available at www.smart-timing.co.uk and www.speedhive.com

Printed: 27/03/2023 17:22:25





All Classes










BTRDA Clubmans Rallycross - Round 1

Race 11 - Modified 4x4 - Heat 2

Race (4 Laps) started at 12:16:55

Blyton 0.908 miles 26/03/2023 12:00



Lap	Lap Tm	Diff	Time of Day	Lap	Lap Tm	Diff	Time of Day	Lap	Lap Tm	Diff	Time of Day
(28) Edward	d STALLARD										
1			12:17:58.595								
2	1:04.145		12:19:02.740								
3	1:04.646	+0.501	12:20:07.386								
4	1:04.594	+0.449	12:21:11.980								
-											
(193) Chris	topher BAKER										
1			12:17:59.055								
2	1:04.198		12:19:03.253								
3	1:04.575	+0.377	12:20:07.828								
4	1:04.526	+0.328	12:21:12.354								
(888) Toma	sz RAMANUASK	AS									
1			12:18:02.367								
2	1:03.939	+0.419	12:19:06.306								
3	1:03.520		12:20:09.826								
4	1:04.855	+1.335	12:21:14.681								
(93) David	BELL										
1			12:18:02.868								
2	1:05.112	+0.755	12:19:07.980								
3	1:04.449	+0.092	12:20:12.429								
4	1:04.357		12:21:16.786								
_											
(18) Andrev	w HAWKES										
1			12:18:05.160								
2	1:08.229	+0.040	12:19:13.389								
3	1:08.189		12:20:21.578								
4	1:09.216	+1.027	12:21:30.794								
				1							

Clerk of the Course

Sig: Time:

Chief Timekeeper: Ian Sharp (SMART Timing)

Results available at www.smart-timing.co.uk and www.speedhive.com

Printed: 27/03/2023 17:22:38













Lapchart


All Classes

Race 11 - Modified 4x4 - Heat 2

Race (4 Laps) started at 12:16:55

Blyton 0.908 miles

26/03/2023 12:00



Competitors		Laps						
		1	2	3	4			
Edward STALLARD (28)	1	28	28	28	28			
Christopher BAKER (193)	2	193	193	193	193			
Tomasz RAMANUASKAS (888)	3	888	888	888	888			
David BELL (93)	4	93	93	93	93			
Andrew HAWKES (18)	5	18	18	18	18			
-	6							

Clerk of the Course Orbits

Sig: Time:

Chief Timekeeper: Ian Sharp (SMART Timing)

Results available at www.smart-timing.co.uk and www.speedhive.com

Printed: 27/03/2023 17:22:50











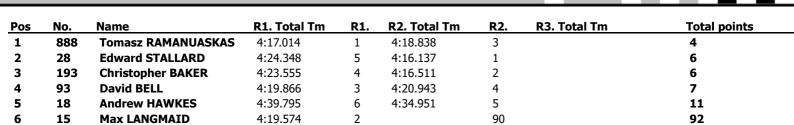
Blyton 0.908 miles



BTRDA Clubmans Rallycross - Round 1

All Classes

Modfied 4x4 - Points



Clerk of the Course Orbits

Sig: Time:

Chief Timekeeper: Ian Sharp (SMART Timing)

Results available at www.smart-timing.co.uk and www.speedhive.com

Printed: 27/03/2023 17:49:21












Sorted on Laps

All Classes Blyton 0.908 miles

Race 12 - Supermodified - Heat 2 26/03/2023 12:07

Race (4 Laps) started at 12:24:32



Pos	No.	Name	Make/Model	CC	Class	Laps	Total Tm	Diff	Best Tm	In Lap	Best Speed
1	62	Phil CHICKEN	Citroen C2	1600	SM A	4	4:18.214		1:04.256	2	50.860
2	219	Gary COOK	Ford Fiesta ST Mk6	2000	SM B	4	4:19.488	1.274	1:03.274	2	51.650
3	48	Todd CROOKS	BMW Mini Cooper S	1600T	SM C	4	4:22.467	4.253	1:02.977	2	51.893
4	184	Chris SMITH	Honda Civic Type R	2000	М	4	4:23.104	4.890	1:05.370	2	49.994
5	39	Fred LING	Ford Fiesta Mk6	2400	SM C	4	4:31.440	13.226	1:03.131	3	51.767
Not c	lassifie	ed									
DNF	414	Tony CHRISP	Vauxhall Nova	1959T	SM D	3	3:23.112	DNF	1:06.489	2	49.152
DNS	2	Richard MOORE	Mercedes SLK V8	4000	SM C			DNS		0	-

Margin of Victory Avg. Speed Best Lap Tm Best Speed Best Lap by

51.893

1:02.977

Clerk of the Course

1.274

Sig: Time:

Chief Timekeeper: Ian Sharp (SMART Timing)

Results available at www.smart-timing.co.uk and www.speedhive.com

50.626

Printed: 27/03/2023 17:40:16



48 - Todd CROOKS



All Classes










BTRDA Clubmans Rallycross - Round 1

Race 12 - Supermodified - Heat 2

Race (4 Laps) started at 12:24:32

Blyton 0.908 miles 26/03/2023 12:07



Race (4 Laps) 5	tai teu a	112:24:32								
Lap	Lap Tm	Diff	Time of Day	Lap	Lap Tm	Diff	Time of Day	Lap	Lap Tm	Diff	Time
(62) Phil CH	HICKEN										
1			12:25:35.001								
2	1:04.256		12:26:39.257								
3	1:05.848	+1.592	12:27:45.105								
4	1:05.731	+1.475	12:28:50.836								
(219) Gary (соок										
1			12:25:37.173								
2	1:03.274		12:26:40.447								
3	1:05.619	+2.345	12:27:46.066								
4	1:06.044	+2.770	12:28:52.110								
(48) Todd C	ROOKS										
1			12:25:36.672								
2	1:02.977		12:26:39.649								
3	1:05.995	+3.018	12:27:45.644								
4	1:09.445	+6.468	12:28:55.089								
(184) Chris	SMITH										
1			12:25:38.060								
2	1:05.370		12:26:43.430								
3	1:05.382	+0.012	12:27:48.812								
4	1:06.914	+1.544	12:28:55.726								
(39) Fred LI	NG										
1			12:25:51.587								
2	1:03.724	+0.593	12:26:55.311								
3	1:03.131		12:27:58.442								
4	1:05.620	+2.489	12:29:04.062								
(414) Tony (CHRISP										
1			12:25:41.431								
2	1:06.489		12:26:47.920								
3	1:07.814	+1.325	12:27:55.734								

Clerk of the Course Orbit

Sig: Time:

Chief Timekeeper: Ian Sharp (SMART Timing)

Results available at www.smart-timing.co.uk and www.speedhive.com

Printed: 27/03/2023 17:40:26











Lapchart


All Classes

Race 12 - Supermodified - Heat 2

Race (4 Laps) started at 12:24:32

Blyton 0.908 miles

26/03/2023 12:07



Competitors	Lap	s			
		1	2	3	4
Phil CHICKEN (62)	1	62	62	62	62
Todd CROOKS (48)	2	48	48	48	219
Gary COOK (219)	3	219	219	219	48
Chris SMITH (184)	4	184	184	184	184
Tony CHRISP (414)	5	414	414	414	39
Fred LING (39)	6	39	39	39	-
_	7				

Clerk of the Course Orbits

Sig: Time:

Chief Timekeeper: Ian Sharp (SMART Timing)

Results available at www.smart-timing.co.uk and www.speedhive.com

Printed: 27/03/2023 17:40:37










All Classes

Super Modified - Points



Pos	No.	Name	R1. Total Tm	R1.	R2. Total Tm	R2.	R3. Total Tm	Total points
1	219	Gary COOK	4:13.544	1	4:19.488	2		3
2	48	Todd CROOKS	4:14.171	2	4:22.467	3		5
3	62	Phil CHICKEN	4:24.620	4	4:18.214	1		5
4	184	Chris SMITH	4:16.151	3	4:23.104	4		7
5	39	Fred LING		80	4:31.440	5		85
6	414	Tony CHRISP	4:32.831	5		80		85
DNS	2	Richard MOORE		90		90		180

Clerk of the Course Orbits

Sig: Time:

Chief Timekeeper: Ian Sharp (SMART Timing)

Results available at www.smart-timing.co.uk and www.speedhive.com

Printed: 27/03/2023 17:45:20











Sorted on Laps

All Classes Blyton 0.908 miles

26/03/2023 12:14

Race (4 Laps) started at 12:32:18

Race 12a - BMW Mini - Heat 2a

Pos	No.	Name	Make/Model	СС	Class	Laps	Total Tm	Diff	Best Tm	In Lap	Best Speed
1	77	Ben SAYER	BMW Mini Cooper R53	1600S	BM	4	4:14.551		1:03.952	3	51.102
2	4	David ELLIS	BMW Mini Cooper R53	1600S	BM	4	4:18.624	4.073	1:04.584	3	50.602
3	144	Leigh-Anne SEDGEWICK	BMW Mini Cooper R53	1600S	BM	4	4:23.965	9.414	1:06.134	2	49.416
4	112	Harvey HARMAN	BMW Mini Cooper R53	1600S	BM	4	4:25.393	10.842	1:05.738	3	49.714
5	20	Gus GLASS	BMW Mini Cooper R53	1600S	BM	4	4:55.622	41.071	1:08.455	3	47.741

 Margin of Victory
 Avg. Speed
 Best Lap Tm
 Best Speed
 Best Lap by

 4.073
 51.354
 1:03.952
 51.102
 77 - Ben SAYER

Clerk of the Course

Sig: Time:

Chief Timekeeper: Ian Sharp (SMART Timing)

Results available at www.smart-timing.co.uk and www.speedhive.com

Printed: 27/03/2023 17:53:55

BTRDA
THE RACIN CAR SHOW

Orbits



All Classes









BTRDA Clubmans Rallycross - Round 1

Race 12a - BMW Mini - Heat 2a

Race (4 Laps) started at 12:32:18

26/03/2023 12:14



(77) Ben SAY 1 2 3	Lap Tm ER	Diff	Time of Day	Lap	Lap Tm						
1 2	ER				Lар IIII	Diff	Time of Day	Lap	Lap Tm	Diff	Time
1 2											
			12:33:20.376								
	1:04.412	+0.460	12:34:24.788								
3	1:03.952		12:35:28.740								
4	1:04.338	+0.386	12:36:33.078								
(4) David ELL	.IS										
1			12:33:21.246								
2	1:04.928	+0.344	12:34:26.174								
3	1:04.584		12:35:30.758								
4	1:06.393	+1.809	12:36:37.151								
(144) Leigh-A	nne SEDGEWIC	K									
1			12:33:23.366								
2	1:06.134		12:34:29.500								
3	1:06.173	+0.039	12:35:35.673								
4	1:06.819	+0.685	12:36:42.492								
(112) Harvey	HARMAN										
1			12:33:24.944								
2	1:06.375	+0.637	12:34:31.319								
3	1:05.738		12:35:37.057								
4	1:06.863	+1.125	12:36:43.920								
(20) Gus GLA	SS										
1			12:33:42.045								
0	1:12.174	+3.719	12:34:54.219								
2			12:36:02.674								
3	1:08.455		12:37:14.149					1			

Clerk of the Course

Sig: Time:

Chief Timekeeper: Ian Sharp (SMART Timing)

Results available at www.smart-timing.co.uk and www.speedhive.com

Printed: 27/03/2023 17:54:07













Lapchart


All Classes

Race 12a - BMW Mini - Heat 2a

Race (4 Laps) started at 12:32:18

Blyton 0.908 miles

26/03/2023 12:14



Competitors		Lap	s			
		1	2	3	4	
Ben SAYER (77)	1	77	77	77	77	
David ELLIS (4)	2	4	4	4	4	
Leigh-Anne SEDGEWICK (144)	3	144	144	144	144	
Harvey HARMAN (112)	4	112	112	112	112	
Gus GLASS (20)	5	20	20	20	20	•

Clerk of the Course Orbits

Sig: Time:

Chief Timekeeper: Ian Sharp (SMART Timing)

Results available at www.smart-timing.co.uk and www.speedhive.com

Printed: 27/03/2023 17:54:19













Sorted on Laps

Blyton 0.908 miles **All Classes**

26/03/2023 12:21

Race (4 Laps) started at 12:39:05

Race 14 - BMW Mini - Heat 2b

Pos	No.	Name	Make/Model	СС	Class	Laps	Total Tm	Diff	Best Tm	In Lap	Best Speed
1	614	Abbie McGUINNESS	BMW Mini Cooper R53	1600S	BM	4	4:19.699		1:04.401	3	50.746
2	7	Charlie MORONEY	BMW Mini Cooper R53	1600S	BM	4	4:20.470	0.771	1:04.535	3	50.640
3	744	Alan LAIDLER	BMW Mini Cooper R53	1600S	BM	4	4:36.111	16.412	1:05.939	2	49.562
4	55	Michael AMLIN	BMW Mini Cooper R53	1600S	BM	4	4:47.744	28.045	1:11.384	4	45.782
5	81	James HAWKES	BMW Mini Cooper R53	1600S	BM	4	4:52.218	32.519	1:11.250	3	45.868

Margin of Victory Avg. Speed **Best Lap Tm Best Speed** Best Lap by

0.771 50.336 1:04.401 50.746 614 - Abbie McGUINNESS

Clerk of the Course

Sig: Time:

Chief Timekeeper: Ian Sharp (SMART Timing)

Printed: 27/03/2023 17:54:37

Results available at www.smart-timing.co.uk and www.speedhive.com





All Classes










BTRDA Clubmans Rallycross - Round 1

Race 14 - BMW Mini - Heat 2b

Race (4 Laps) started at 12:39:05

Blyton 0.908 miles



Nace ((T Laps) S	tai teu a	12.55.05								
Lap	Lap Tm	Diff	Time of Day	Lap	Lap Tm	Diff	Time of Day	Lap	Lap Tm	Diff	Tim
(614) Abbie	McGUINNESS										
1	WICCONTINE		12:40:10.584								
2	1:05.402	+1.001	12:41:15.986								
3	1:04.401	1.001	12:42:20.387								
4	1:05.291	+0.890	12:43:25.678								
•		0.000	12.10.20.010								
(7) Charlie	MORONEY										
1			12:40:11.300								
2	1:05.617	+1.082	12:41:16.917								
3	1:04.535		12:42:21.452								
4	1:04.997	+0.462	12:43:26.449								
(744) Alan I	LAIDLER										
1			12:40:12.350								
2	1:05.939		12:41:18.289								
3	1:15.609	+9.670	12:42:33.898								
4	1:08.192	+2.253	12:43:42.090								
(55) Michae	el AMLIN										
1			12:40:14.742								
2	1:15.557	+4.173	12:41:30.299								
3	1:12.040	+0.656	12:42:42.339								
4	1:11.384		12:43:53.723								
(81) James	HAWKES										
1			12:40:20.087								
2	1:14.712	+3.462	12:41:34.799								
3	1:11.250		12:42:46.049								
4	1:12.148	+0.898	12:43:58.197								
				1							

Clerk of the Course

Sig: Time:

Chief Timekeeper: Ian Sharp (SMART Timing)

Results available at www.smart-timing.co.uk and www.speedhive.com

Printed: 27/03/2023 17:54:47













Lapchart


All Classes

Race 14 - BMW Mini - Heat 2b

Race (4 Laps) started at 12:39:05

Blyton 0.908 miles

26/03/2023 12:21



Competitors		Lap	s		
		1	2	3	4
Abbie McGUINNESS (614)	1	614	614	614	614
Charlie MORONEY (7)	2	7	7	7	7
Alan LAIDLER (744)	3	744	744	744	744
Michael AMLIN (55)	4	55	55	55	55
James HAWKES (81)	5	81	81	81	81

Clerk of the Course Orbits

Sig: Time:

Chief Timekeeper: Ian Sharp (SMART Timing)

Results available at www.smart-timing.co.uk and www.speedhive.com

Printed: 27/03/2023 17:54:59











Blyton 0.908 miles

4:25.393

4:36.111

4:47.744

4:52.218

4:55.622

7

8

9

10



BTRDA Clubmans Rallycross - Round 1

Harvey HARMAN

Alan LAIDLER

Michael AMLIN

James HAWKES

Gus GLASS

All Classes

BMW Mini - Heat 2

112

744

55

81

20

6

7

8

9

10

Pos	No.	Name	Make/Model	Class Code	Laps	Total Tm	Points	
1	77	Ben SAYER	BMW Mini Cooper R53	ВМ	4	4:14.551	1	
2	4	David ELLIS	BMW Mini Cooper R53	BM	4	4:18.624	2	
3	614	Abbie McGUINNESS	BMW Mini Cooper R53	BM	4	4:19.699	3	
4	7	Charlie MORONEY	BMW Mini Cooper R53	BM	4	4:20.470	4	
5	144	Leigh-Anne SEDGEWICK	BMW Mini Cooper R53	BM	4	4:23.965	5	

BM

ВМ

BM

ВМ

BM

BMW Mini Cooper R53

Clerk of the Course Orbits

Sig: Time:

Chief Timekeeper: Ian Sharp (SMART Timing)

Results available at www.smart-timing.co.uk and www.speedhive.com

Printed: 27/03/2023 17:55:13














All Classes



Pos	No.	Name	M1. Total Tm	M1.	M2. Total Tm	M2.	R3. Total Tm	Total points
1	77	Ben SAYER	4:23.902	2	4:14.551	1		3
2	7	Charlie MORONEY	4:22.764	1	4:20.470	4		5
3	4	David ELLIS	4:27.604	5	4:18.624	2		7
4	614	Abbie McGUINNESS	4:27.065	4	4:19.699	3		7
5	112	Harvey HARMAN	4:26.533	3	4:25.393	6		9
6	144	Leigh-Anne SEDGEWICK	4:30.752	7	4:23.965	5		12
7	744	Alan LAIDLER	4:29.666	6	4:36.111	7		13
8	55	Michael AMLIN	4:41.122	8	4:47.744	8		16
9	81	James HAWKES	4:54.593	9	4:52.218	9		18
10	20	Gus GLASS	4:59.575	10	4:55.622	10		20

Clerk of the Course

Sig: Time:

Chief Timekeeper: Ian Sharp (SMART Timing)

Results available at www.smart-timing.co.uk and www.speedhive.com

Printed: 27/03/2023 18:00:03







Sorted on Laps

All Classes

Race (4 Laps) started at 12:45:50

Race 15 - Modified - Heat 2

Blyton 0.908 miles 26/03/2023 12:28

Pos	No.	Name	Make/Model	CC	Class	Laps	Total Tm	Diff	Best Tm	In Lap	Best Speed
1	84	Chris SMITH	Honda Civic Type R	2000	М	4	4:45.769		1:12.152	2	45.294
2	11	Pohert TINTO	Ford Puma	1700	М	4	4.48 170	2 401	1.12 320	3	45 180

Margin of Victory Avg. Speed **Best Lap Tm Best Speed Best Lap by** 2.401 45.744 1:12.152 45.294 84 - Chris SMITH

Clerk of the Course

Sig: Time:

Chief Timekeeper: Ian Sharp (SMART Timing)

Results available at www.smart-timing.co.uk and www.speedhive.com

Printed: 27/03/2023 18:02:02







Race 15 - Modified - Heat 2

All Classes

3

1:12.320

1:13.258

Race (4 Laps) started at 12:45:50

26/03/2023 12:28

Time of Day

Lap Tm

Lap

Blyton 0.908 miles

Lap

Lap Tm



Diff

Time of Day

Lap Lap Tm Diff Time of Day (84) Chris SMITH 12:46:56.967 2 1:12.152 12:48:09.119 1:12.749 +0.597 12:49:21.868 1:14.371 +2.219 12:50:36.239 (11) Robert TINTO 12:47:00.394 1:12.668 +0.348 12:48:13.062

+0.938

12:49:25.382

12:50:38.640

Clerk of the Course Orbits

Sig: Time:

Chief Timekeeper: Ian Sharp (SMART Timing)

Results available at www.smart-timing.co.uk and www.speedhive.com

Printed: 27/03/2023 18:02:11







Lapchart


All Classes

Race 15 - Modified - Heat 2

Race (4 Laps) started at 12:45:50

Blyton 0.908 miles

26/03/2023 12:28



Competitors		Lap	s			
		1	2	3	4	
Chris SMITH (84)	1	84	84	84	84	_
Robert TINTO (11)	2	11	11	11	11	_

Clerk of the Course Orbits

Sig: Time:

Chief Timekeeper: Ian Sharp (SMART Timing)

Results available at www.smart-timing.co.uk and www.speedhive.com

Printed: 27/03/2023 18:02:20

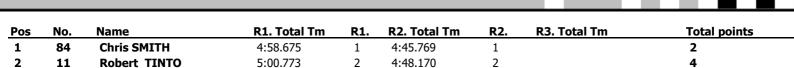






All Classes

Modified - Points



Blyton 0.908 miles

Clerk of the Course Orbits

Sig: Time:

Chief Timekeeper: Ian Sharp (SMART Timing)

Results available at www.smart-timing.co.uk and www.speedhive.com

Printed: 27/03/2023 18:04:09












Sorted on Laps

All Classes Blyton 0.908 miles

26/03/2023 12:35



Race (4 Laps) started at 12:53:00

Race 16 - Production - Heat 2a

Pos	No.	Name	Make/Model	CC	Class	Laps	Total Tm	Diff	Best Tm	In Lap	Best Speed
1	626	Martin PETERS	Citreon Saxo VTS	160016v	PC A	4	4:28.048		1:07.335	4	48.535
2	88	Daniel GRIFFITHS	Citroen C2 VTS	1600 16v	PC A	4	4:42.319	14.271	1:09.217	4	47.215
3	179	Mark FINCH	Renault Clio 172	2000	PC B	4	4:43.055	15.007	1:08.212	4	47.911
4	606	Samual NOYE	Citroen Saxo VTS	1600 16V	PC A	4	4:50.511	22.463	1:11.843	4	45.489
5	757	Johnathan BENNETT	Citroen Saxo VTS	1600 16v	PC A	4	4:51.651	23.603	1:10.897	3	46.096

Margin of Victory Avg. Speed Best Lap Tm Best Speed Best Lap by

14.271 48.769 1:07.335 48.535 626 - Martin PETERS

Clerk of the Course

Sig: Time:

Chief Timekeeper: Ian Sharp (SMART Timing)

Results available at www.smart-timing.co.uk and www.speedhive.com

Printed: 27/03/2023 18:06:59







All Classes










BTRDA Clubmans Rallycross - Round 1

Race 16 - Production - Heat 2a

Race (4 Laps) started at 12:53:00

Blyton 0.908 miles 26/03/2023 12:35



Lap	Lap Tm	Diff	Time of Day	Lap	Lap Tm	Diff	Time of Day	Lap	Lap Tm	Diff	Time o
(626) Marti	in PETERS										
1			12:54:06.184								
2	1:07.431	+0.096	12:55:13.615								
3	1:07.930	+0.595	12:56:21.545								
4	1:07.335		12:57:28.880								
(88) Daniel	I GRIFFITHS										
1			12:54:11.479								
2	1:12.052	+2.835	12:55:23.531								
3	1:10.403	+1.186	12:56:33.934								
4	1:09.217		12:57:43.151								
(179) Mark	FINCH										
1			12:54:13.958								
2	1:12.897	+4.685	12:55:26.855								
3	1:08.820	+0.608	12:56:35.675								
4	1:08.212		12:57:43.887								
(606) Sam	ual NOYE										
1			12:54:12.917								
2	1:13.623	+1.780	12:55:26.540								
3	1:12.960	+1.117	12:56:39.500								
4	1:11.843		12:57:51.343								
(757) John	athan BENNETT										
1			12:54:13.627								
2	1:15.627	+4.730	12:55:29.254								
3	1:10.897		12:56:40.151								
4	1:12.332	+1.435	12:57:52.483								
				ı				1			

Clerk of the Course

Sig: Time:

Chief Timekeeper: Ian Sharp (SMART Timing)

Results available at www.smart-timing.co.uk and www.speedhive.com

Printed: 27/03/2023 18:07:09













Lapchart


All Classes

Race 16 - Production - Heat 2a

Race (4 Laps) started at 12:53:00

Blyton 0.908 miles

26/03/2023 12:35



Competitors	Lap	s			
		1	2	3	4
Martin PETERS (626)	1	626	626	626	626
Daniel GRIFFITHS (88)	2	88	88	88	88
Samual NOYE (606)	3	606	606	179	179
Johnathan BENNETT (757)	4	757	179	606	606
Mark FINCH (179)	5	179	757	757	757

Clerk of the Course Orbit

Sig: Time:

Chief Timekeeper: Ian Sharp (SMART Timing)

Results available at www.smart-timing.co.uk and www.speedhive.com

Printed: 27/03/2023 18:07:19












Sorted on Laps

Blyton 0.908 miles **All Classes**

26/03/2023 12:42



Race (4 Laps) started at 13:00:58

Race 17 - Production - Heat 2b

Pos	No.	Name	Make/Model	CC	Class	Laps	Total Tm	Diff	Best Tm	In Lap	Best Speed
1	605	James ORTON	Peugeot 106 GTi	1600 16v	PC A	4	4:28.370		1:07.184	2	48.644
2	98	Jonny CHRISP	Citroen Saxo VTS	1600 16v	PC A	4	4:29.520	1.150	1:06.555	4	49.103
3	100	Mark HENRY	Alfa Romeo 147	1950	PC B	4	4:33.753	5.383	1:07.864	2	48.156
4	777	Kestutis BUTKIS	Suzuki Swift	1600	PC A	4	5:02.948	34.578	1:15.500	3	43.286
Not c	lassifie	ed									
DNF	284	James ASHE	Citroen C2 VTS	1600 16v	PC A			DNF		0	-
DNS	26	Stuart WOOLLEN	Peugeot 106 GTi	1600 16v	PC A			DNS		0	-

Margin of Victory Avg. Speed **Best Lap Tm Best Speed Best Lap by** 1:06.555

49.103

Clerk of the Course

1.150

Sig: Time:

Chief Timekeeper: Ian Sharp (SMART Timing)

Results available at www.smart-timing.co.uk and www.speedhive.com

48.710

Printed: 27/03/2023 18:07:32

98 - Jonny CHRISP











All Classes

Race 17 - Production - Heat 2b

Race (4 Laps) started at 13:00:58

Blyton (0.908	miles	
26/03/	2023	12-42	



Lap	Lap Tm	Diff	Time of Day	Lap	Lap Tm	Diff	Time of Day	Lap	Lap Tm	Diff	Time of Day
(605) Jame	s ORTON										
1			13:02:04.399								
2	1:07.184		13:03:11.583								
3	1:07.513	+0.329	13:04:19.096								
4	1:07.451	+0.267	13:05:26.547								
(98) Jonny	CHRISP										
1			13:02:05.520								
2	1:07.864	+1.309	13:03:13.384								
3	1:07.758	+1.203	13:04:21.142								
4	1:06.555		13:05:27.697								
(100) Mark	HENRY										
1			13:02:06.188								
2	1:07.864		13:03:14.052								
3	1:08.280	+0.416	13:04:22.332								
4	1:09.598	+1.734	13:05:31.930								
(777) Kestı	ıtis BUTKIS										
1			13:02:13.525								
2	1:15.572	+0.072	13:03:29.097								
3	1:15.500		13:04:44.597								
4	1:16.528	+1.028	13:06:01.125								

Clerk of the Course

Sig:

Time: **Chief Timekeeper: Ian Sharp (SMART Timing)**

Results available at www.smart-timing.co.uk and www.speedhive.com Printed: 27/03/2023 18:07:42











Lapchart


All Classes

Race 17 - Production - Heat 2b

Race (4 Laps) started at 13:00:58

Blyton 0.908 miles

26/03/2023 12:42



Competitors	Lap	s			
		1	2	3	4
James ORTON (605)	1	605	605	605	605
Jonny CHRISP (98)	2	98	98	98	98
Mark HENRY (100)	3	100	100	100	100
Kestutis BUTKIS (777)	4	777	777	777	777
-	5				
-	6				

Clerk of the Course Orbits

Sig: Time:

Chief Timekeeper: Ian Sharp (SMART Timing)

Results available at www.smart-timing.co.uk and www.speedhive.com

Printed: 27/03/2023 18:07:53











All Classes

Production - Heat 2

Blyton 0	.908	miles					

Pos	No.	Name	Make/Model	Class Code	Laps	Total Tm	Points
1	626	Martin PETERS	Citreon Saxo VTS	PC A	4	4:28.048	1
2	605	James ORTON	Peugeot 106 GTi	PC A	4	4:28.370	2
3	98	Jonny CHRISP	Citroen Saxo VTS	PC A	4	4:29.520	3
4	100	Mark HENRY	Alfa Romeo 147	PC B	4	4:33.753	4
5	88	Daniel GRIFFITHS	Citroen C2 VTS	PC A	4	4:42.319	5
6	179	Mark FINCH	Renault Clio 172	PC B	4	4:43.055	6
7	606	Samual NOYE	Citroen Saxo VTS	PC A	4	4:50.511	7
8	757	Johnathan BENNETT	Citroen Saxo VTS	PC A	4	4:51.651	8
9	777	Kestutis BUTKIS	Suzuki Swift	PC A	4	5:02.948	9
DNF	284	James ASHE	Citroen C2 VTS	PC A	0		80
DNS	26	Stuart WOOLLEN	Peugeot 106 GTi	PC A	0		90

Clerk of the Course Orbits

Sig: Time:

Chief Timekeeper: Ian Sharp (SMART Timing)

Results available at www.smart-timing.co.uk and www.speedhive.com

Printed: 27/03/2023 18:08:30











All Classes

Production - Points



Pos	No.	Name	M1. Total Tm	M1.	M2. Total Tm	M2.	R3. Total Tm	Total points
1	626	Martin PETERS	4:31.429	1	4:28.048	1		2
2	605	James ORTON	4:41.751	5	4:28.370	2		7
3	100	Mark HENRY	4:41.348	4	4:33.753	4		8
4	606	Samual NOYE	4:40.590	3	4:50.511	7		10
5	88	Daniel GRIFFITHS	4:55.554	7	4:42.319	5		12
6	757	Johnathan BENNETT	4:47.813	6	4:51.651	8		14
7	777	Kestutis BUTKIS	5:06.269	8	5:02.948	9		17
8	284	James ASHE	4:38.228	2		80		82
9	98	Jonny CHRISP		80	4:29.520	3		83
10	179	Mark FINCH		80	4:43.055	6		86
DNS	26	Stuart WOOLLEN		90		90		180

Clerk of the Course Sig: Time:

Chief Timekeeper: Ian Sharp (SMART Timing)

Results available at www.smart-timing.co.uk and www.speedhive.com

Printed: 27/03/2023 18:12:56














Sorted on Laps

All Classes Blyton 0.908 miles

26/03/2023 12:49



Race (4 Laps) started at 13:08:00

Race 18 - Classic - Heat 2

Pos	No.	Name	Make/Model	СС	Class	Laps	Total Tm	Diff	Best Tm	In Lap	Best Speed
1	333	Lee WOOD	Ford Escort Mk2	2000	СВ	4	4:15.827		1:03.676	4	51.324
2	22	Dan SWAYLAND	Ford Escort Mk1	1600	C A	4	4:41.513	25.686	1:07.691	3	48.279
3	170	Daryl AMBROSE	Peugeot 106 XSi	1600	C A	4	4:45.788	29.961	1:10.588	4	46.298
4	43	Tony BROWES	MG Maestro	1994T	CC	4	4:55.681	39.854	1:12.011	3	45.383
5	422	Helen CROOKS	Classic Mini	1300	C A	4	5:10.743	54.916	1:17.339	2	42.257
Not c	lassifie	ed									
DNF	99	John CROSS	Lancia Stratos R	2800	CC	1	1:02.268	DNF		0	-
DNS	183	Jamie McBAIN	Peugeot 205 GTi	1998	СВ			DNS		0	-
DNS	12	Marc JONES	Toyota MR2	2000T	CC			DNS		0	-

Margin of Victory Avg. Speed Best Lap Tm Best Speed Best Lap by

25.686 51.098 1:03.676 51.324 333 - Lee WOOD

Clerk of the Course

Sig: Time:

Chief Timekeeper: Ian Sharp (SMART Timing)

Results available at www.smart-timing.co.uk and www.speedhive.com

Printed: 27/03/2023 18:19:01





Orbits












All Classes

Race 18 - Classic - Heat 2

Race (4 Laps) started at 13:08:00

Blyton 0.908 miles 26/03/2023 12:49



Lap	Lap Tm	Diff	Time of Day	Lap	Lap Tm	Diff	Time of Day	Lap	Lap Tm	Diff	Time of D
(333) Lee \	WOOD										
1			13:09:03.355								
2	1:04.603	+0.927	13:10:07.958								
3	1:04.733	+1.057	13:11:12.691								
4	1:03.676		13:12:16.367								
(22) Dan S	SWAYLAND										
1			13:09:17.429								
2	1:08.822	+1.131	13:10:26.251								
3	1:07.691		13:11:33.942								
4	1:08.111	+0.420	13:12:42.053								
(170) Darv	AMBROSE										
1	-		13:09:11.605								
2	1:12.460	+1.872	13:10:24.065								
3	1:11.675	+1.087	13:11:35.740								
4	1:10.588		13:12:46.328								
(43) Tony E	BROWES										
1			13:09:16.927								
2	1:14.792	+2.781	13:10:31.719								
3	1:12.011		13:11:43.730								
4	1:12.491	+0.480	13:12:56.221								
(422) Hele	n CROOKS										
1			13:09:16.404								
2	1:17.339		13:10:33.743								
3	1:19.027	+1.688	13:11:52.770								
4	1:18.513	+1.174	13:13:11.283								
(99) John (CROSS										
1			13:09:02.808								

Clerk of the Course

Sig:

Time: **Chief Timekeeper: Ian Sharp (SMART Timing)**

Results available at www.smart-timing.co.uk and www.speedhive.com

Printed: 27/03/2023 18:19:10













Lapchart


All Classes

Race 18 - Classic - Heat 2

Race (4 Laps) started at 13:08:00

Blyton 0.908 miles

26/03/2023 12:49



Competitors	Lap	s			
		1	2	3	4
John CROSS (99)	1	99	333	333	333
Lee WOOD (333)	2	333	170	22	22
Daryl AMBROSE (170)	3	170	22	170	170
Helen CROOKS (422)	4	422	43	43	43
Tony BROWES (43)	5	43	422	422	422
Dan SWAYLAND (22)	6	22	_		
-	7				
-	8				

Clerk of the Course Orbits

Sig: Time:

Chief Timekeeper: Ian Sharp (SMART Timing)

Results available at www.smart-timing.co.uk and www.speedhive.com

Printed: 27/03/2023 18:19:22














All Classes

Classic - Points



Pos	No.	Name	R1. Total Tm	R1.	R2. Total Tm	R2.	R3. Total Tm	Total points
1	333	Lee WOOD	4:15.398	2	4:15.827	1		3
2	22	Dan SWAYLAND	4:31.699	3	4:41.513	2		5
3	170	Daryl AMBROSE	4:49.496	4	4:45.788	3		7
4	43	Tony BROWES	4:56.302	5	4:55.681	4		9
5	422	Helen CROOKS	5:10.831	6	5:10.743	5		11
6	99	John CROSS	4:15.187	1		80		81
DNS	183	Jamie McBAIN		90		90		180
DNS	12	Marc JONES		90		90		180

Clerk of the Course Orbits

Sig: Time:

Chief Timekeeper: Ian Sharp (SMART Timing)

Results available at www.smart-timing.co.uk and www.speedhive.com

Printed: 27/03/2023 18:21:13














Sorted on Laps

All Classes Blyton 0.908 miles

26/03/2023 12:56



Race (4 Laps) started at 13:17:32

Race 19 - Juniors - Heat 2

Pos	No.	Name	Make/Model	CC	Class	Laps	Total Tm	Diff	Best Tm	In Lap	Best Speed
1	326	Corey PADGETT	Suzuki Swift	1300	J	4	4:50.705		1:12.704	4	44.950
2	5	WIII OVENDEN	Suzuki Swift	1328	J	4	4:51.003	0.298	1:12.181	2	45.276
3	10	Tyler McALPINE	Suzuki Swift	1300	J	4	4:54.930	4.225	1:12.940	2	44.805
4	754	Jimmy JEAKINS	Nissan Micra	1400	J	4	5:12.262	21.557	1:14.231	4	44.026
5	44	Benjamin BARTLETT	Suzuki Swift	1300	J	4	5:18.763	28.058	1:17.325	4	42.264
6	59	Holly WOOLLEY	Suzuki Swift	1300	J	4	5:22.464	31.759	1:17.551	4	42.141
Not c	lassifie	ed									
DNF	8	Harvey HUTCHINSON	Suzuki Swift	1300	J	3	5:34.387	DNF	1:24.241	3	38.794

Announcements

Car No.44 - Racetime includes 5 second False Start penalty

 Margin of Victory
 Avg. Speed
 Best Lap Tm
 Best Speed
 Best Lap by

 0.298
 44.968
 1:12.181
 45.276
 5 - Will OVENDEN

Clerk of the Course

Sig: Time:

Chief Timekeeper: Ian Sharp (SMART Timing)

Results available at www.smart-timing.co.uk and www.speedhive.com

Printed: 27/03/2023 18:23:21














All Classes

Race 19 - Juniors - Heat 2

Race (4 Laps) started at 13:17:32

Blyton 0.908 miles 26/03/2023 12:56



ace ((4 Laps) s	tarted a	t 13:17:32
Lap	Lap Tm	Diff	Time of Day
26) Core	y PADGETT		
1	y I ADOLI I		13:18:43.351
2	1:13.094	+0.390	13:19:56.445
3	1:13.725	+1.021	13:21:10.170
4	1:12.704		13:22:22.874
) Will OV	ENDEN		
1			13:18:44.723
2	1:12.181		13:19:56.904
3	1:13.915	+1.734	13:21:10.819
4	1:12.353	+0.172	13:22:23.172
0) Tyler N	/IcALPINE		
1			13:18:46.023
2	1:12.940		13:19:58.963
3	1:14.855	+1.915	13:21:13.818
4	1:13.281	+0.341	13:22:27.099
1) Jimm	y JEAKINS		
1	, .		13:18:47.108
2	1:26.783	+12.552	13:20:13.891
3	1:16.309	+2.078	13:21:30.200
4	1:14.231		13:22:44.431
4) Beniar	min BARTLETT		
1			13:18:49.771
2	1:20.437	+3.112	13:20:10.208
3	1:18.399	+1.074	13:21:28.607
4	1:17.325		13:22:45.932
) Holly \	WOOLLEY		
1			13:18:55.620
2	1:22.254	+4.703	13:20:17.874
3	1:19.208	+1.657	13:21:37.082
4	1:17.551		13:22:54.633
Harvev	HUTCHINSON		
1			13:20:29.230
2	1:26.067	+1.826	13:21:55.297
3	1:24.241		13:23:19.538

Clerk of the Course

Sig: Time:

Chief Timekeeper: Ian Sharp (SMART Timing)

Results available at www.smart-timing.co.uk and www.speedhive.com

Printed: 27/03/2023 18:23:30













Lapchart


All Classes

Race 19 - Juniors - Heat 2

Race (4 Laps) started at 13:17:32

Blyton 0.908 miles

26/03/2023 12:56



Competitors		Lap	s		
		1	2	3	4
Corey PADGETT (326)	1	326	326	326	326
Will OVENDEN (5)	2	5	5	5	5
Tyler McALPINE (10)	3	10	10	10	10
Jimmy JEAKINS (754)	4	754	44	44	754
Benjamin BARTLETT (44)	5	44	754	754	44
Holly WOOLLEY (59)	6	59	59	59	59
Harvey HUTCHINSON (8)	7	8	8	8	-

Clerk of the Course Orbits

Sig: Time:

Chief Timekeeper: Ian Sharp (SMART Timing)

Results available at www.smart-timing.co.uk and www.speedhive.com

Printed: 27/03/2023 18:23:39







5:51.449





Blyton 0.908 miles

80



87

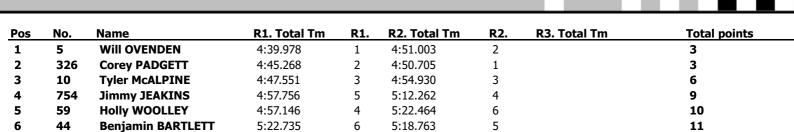
BTRDA Clubmans Rallycross - Round 1

Harvey HUTCHINSON

All Classes

Juniors - Points

8



7

Clerk of the Course Orbits

Sig: Time:

Chief Timekeeper: Ian Sharp (SMART Timing)

Results available at www.smart-timing.co.uk and www.speedhive.com

Printed: 27/03/2023 18:28:47











Sorted on Laps


All Classes

Race 20 - FIA Cross Car - Heat 2

Race (4 Laps) started at 13:25:39

Blyton 0.908 miles

26/03/2023 13:03



Pos	No.	Name	Make/Model	CC	Class	Laps	Total Tm	Diff	Best Tm	In Lap	Best Speed
1	501	David ATTIWELL	FIA Cross Car	850	CC	4	4:04.948		1:01.945	2	52.758
2	70	Will BUTLER	FIA Cross Car	600	CC	4	4:05.878	0.930	1:00.653	3	53.882
3	21	Paul BATSON	FIA Cross Car	600	CC	4	4:13.527	8.579	1:02.514	3	52.278
Not c	lassifie	ed									
DNF	23	Luke HOLLY	FIA Cross Car	600	CC	2	2:17.531	DNF	1:18.400	2	41.685

 Margin of Victory
 Avg. Speed
 Best Lap Tm
 Best Speed
 Best Lap by

 0.930
 53.368
 1:00.653
 53.882
 70 - Will BUTLER

Clerk of the Course

Sig: Time:

Chief Timekeeper: Ian Sharp (SMART Timing)

Results available at www.smart-timing.co.uk and www.speedhive.com

Printed: 27/03/2023 18:30:46

BTRDA THE RASING 1938

Orbits





Lap



Lap Tm





Diff

Time of Day

Lap Tm

BTRDA Clubmans Rallycross - Round 1

All Classes Race 20 - FIA Cross Car - Heat 2

Race (4 Laps) started at 13:25:39

Blyton 0.908 miles 26/03/2023 13:03

Time of Day



Lap

Lap	Lap Tm	Diff	Time of Day
(501) David	ATTIWELL		
1			13:26:37.776
2	1:01.945		13:27:39.721
3	1:02.083	+0.138	13:28:41.804
4	1:02.277	+0.332	13:29:44.081
(70) Will BU	TLER		13:26:39.723
2	1:01.848	+1.195	13:27:41.571
3	1:00.653		13:28:42.224
4	1:02.787	+2.134	13:29:45.011
(21) Paul BA	ATSON		
1			13:26:43.926

2	1:03.179	+0.665	13:27:47.105
3	1:02.514		13:28:49.619
4	1:03.041	+0.527	13:29:52.660
(23) Luke	HOLLY		
1			13:26:38.264
2	1:18.400		13:27:56.664

Clerk of the Course Orbits

Sig: **Chief Timekeeper: Ian Sharp (SMART Timing)**

Time:

Results available at www.smart-timing.co.uk and www.speedhive.com

Printed: 27/03/2023 18:30:55














Lapchart

All Classes Blyton 0.908 miles

26/03/2023 13:03



Race (4 Laps) started at 13:25:39

Race 20 - FIA Cross Car - Heat 2

Competitors		Lap	s		
		1	2	3	4
David ATTIWELL (501)	1	501	501	501	501
Luke HOLLY (23)	2	23	70	70	70
Will BUTLER (70)	3	70	21	21	21
Paul BATSON (21)	4	21	23	_	

Clerk of the Course Orbits

Sig: Time:

Chief Timekeeper: Ian Sharp (SMART Timing)

Results available at www.smart-timing.co.uk and www.speedhive.com

Printed: 27/03/2023 18:31:06














All Classes

FIA Cross Car - Points



Pos	No.	Name	R1. Total Tm	R1.	R2. Total Tm	R2.	R3. Total Tm	Total points
1	70	Will BUTLER	4:09.838	2	4:05.878	2		4
2	21	Paul BATSON	4:12.964	3	4:13.527	3		6
3	501	David ATTIWELL		80	4:04.948	1		81
4	23	Luke HOLLY	4:06.558	1		80		81

Clerk of the Course

Sig: Time:

Chief Timekeeper: Ian Sharp (SMART Timing)

Results available at www.smart-timing.co.uk and www.speedhive.com

Printed: 27/03/2023 18:32:47













Sorted on Laps

All Classes Blyton 0.908 mile

Race 21 - Modified 4x4 - Heat 3

Race (4 Laps) started at 14:19:35

Blyton 0.908 miles 26/03/2023 14:05

Pos	No.	Name	Make/Model	CC	Class	Laps	Total Tm	Diff	Best Tm	In Lap	Best Speed
1	15	Max LANGMAID	BMW Mini All4	1600T	M4 B	4	4:18.183		1:04.918	3	50.342
2	28	Edward STALLARD	BMW Mini All4	1600T	M4 B	4	4:22.526	4.343	1:05.844	3	49.634
3	888	Tomasz RAMANUASKAS	Mitsubishi Lancer	2000	P4 A	4	4:29.917	11.734	1:05.164	3	50.152
4	193	Christopher BAKER	Subaru Impreza	2000T	P4 A	4	4:30.438	12.255	1:05.335	3	50.020
5	18	Andrew HAWKES	BMW Mini All4	1600T	M4 B	4	4:44.451	26.268	1:08.719	4	47.557
Not c	lassifie	ed									
DNF	93	David BELL	BMW Mini All4	1600T	M4 B	1	1:24.050	DNF		0	-

Margin of Victory Avg. Speed Best Lap Tm Best Speed Best Lap by

4.343 50.632 1:04.918 50.342 15 - Max LANGMAID

Clerk of the Course

Sig: Time:

Chief Timekeeper: Ian Sharp (SMART Timing)

Results available at www.smart-timing.co.uk and www.speedhive.com

Printed: 27/03/2023 17:23:08





All Classes









BTRDA Clubmans Rallycross - Round 1

Race 21 - Modified 4x4 - Heat 3

Race (4 Laps) started at 14:19:35

Blyton 0.908 miles 26/03/2023 14:05



Lap	Lap Tm	Diff	Time of Day	Lap	Lap Tm	Diff	Time of Day	Lap	Lap Tm	Diff	Time of
(15) Max L	ANGMAID										
1			14:20:37.580								
2	1:06.375	+1.457	14:21:43.955								
3	1:04.918		14:22:48.873								
4	1:04.977	+0.059	14:23:53.850								
(28) Edwa	rd STALLARD										
1			14:20:38.461								
2	1:06.170	+0.326	14:21:44.631								
3	1:05.844		14:22:50.475								
4	1:07.718	+1.874	14:23:58.193								
(888) Toma	asz RAMANUASK	AS									
1			14:20:45.838								
2	1:06.411	+1.247	14:21:52.249								
3	1:05.164		14:22:57.413								
4	1:08.171	+3.007	14:24:05.584								
(193) Chris	stopher BAKER										
1			14:20:48.104								
2	1:05.842	+0.507	14:21:53.946								
3	1:05.335		14:22:59.281								
4	1:06.824	+1.489	14:24:06.105								
(18) Andre	w HAWKES										
1			14:20:51.342								
2	1:11.128	+2.409	14:22:02.470								
3	1:08.929	+0.210	14:23:11.399								
4	1:08.719		14:24:20.118								
(93) David	RELI										
1	DELE		14:20:59.717								
_											
								1			

Clerk of the Course

Sig: Time:

Chief Timekeeper: Ian Sharp (SMART Timing)

Results available at www.smart-timing.co.uk and www.speedhive.com

Printed: 27/03/2023 17:23:18













Lapchart


All Classes

Race 21 - Modified 4x4 - Heat 3

Race (4 Laps) started at 14:19:35

Blyton 0.908 miles

26/03/2023 14:05



Competitors		Lap	s		
		1	2	3	4
Max LANGMAID (15)	1	15	15	15	15
Edward STALLARD (28)	2	28	28	28	28
Tomasz RAMANUASKAS (888)	3	888	888	888	888
Christopher BAKER (193)	4	193	193	193	193
Andrew HAWKES (18)	5	18	18	18	18
David BELL (93)	6	93	_		

Clerk of the Course Orbits

Sig: Time:

Chief Timekeeper: Ian Sharp (SMART Timing)

Results available at www.smart-timing.co.uk and www.speedhive.com

Printed: 27/03/2023 17:23:33













All Classes

Modfied 4x4 - Points



Pos	No.	Name	R1. Total Tm	R1.	R2. Total Tm	R2.	R3. Total Tm	R3.	Total points
1	28	Edward STALLARD	4:24.348	5	4:16.137	1	4:22.526	2	3
2	15	Max LANGMAID	4:19.574	2		90	4:18.183	1	3
3	888	Tomasz RAMANUASKAS	4:17.014	1	4:18.838	3	4:29.917	3	4
4	193	Christopher BAKER	4:23.555	4	4:16.511	2	4:30.438	4	6
5	93	David BELL	4:19.866	3	4:20.943	4		80	7
6	18	Andrew HAWKES	4:39.795	6	4:34.951	5	4:44.451	5	10

Clerk of the Course Orbit

Sig: Time:

Chief Timekeeper: Ian Sharp (SMART Timing)

Results available at www.smart-timing.co.uk and www.speedhive.com

Printed: 27/03/2023 17:48:22












Sorted on Laps

All Classes Blyton 0.908 miles

Race 22 - Supermodified - Heat 3

Race (4 Laps) started at 14:27:33



Pos	No.	Name	Make/Model	CC	Class Laps	Total Tm	Diff	Best Tm	In Lap	Best Speed
1	62	Phil CHICKEN	Citroen C2	1600	SM A 4	4:27.244		1:06.732	2	48.973
2	184	Chris SMITH	Honda Civic Type R	2000	M 4	4:27.790	0.546	1:05.937	2	49.564
3	48	Todd CROOKS	BMW Mini Cooper S	1600T	SM C 4	4:28.234	0.990	1:06.224	2	49.349
4	39	Fred LING	Ford Fiesta Mk6	2400	SM C 4	4:29.111	1.867	1:05.922	2	49.575
5	414	Tony CHRISP	Vauxhall Nova	1959T	SM D 4	4:47.662	20.418	1:08.520	2	47.695
Not o	classific	ed								
DNF	219	Gary COOK	Ford Fiesta ST Mk6	2000	SM B 3	3:28.605	DNF	1:06.022	2	49.500
DNS	2	Richard MOORE	Mercedes SLK V8	4000	SM C		DNS		0	-

Margin of Victory Avg. Speed Best Lap Tm Best Speed Best Lap by

0.546 48.915 1:05.922 49.575 39 - Fred LING

Clerk of the Course

Sig: Time:

Chief Timekeeper: Ian Sharp (SMART Timing)

Results available at www.smart-timing.co.uk and www.speedhive.com

Printed: 27/03/2023 17:40:53





All Classes










BTRDA Clubmans Rallycross - Round 1

Race 22 - Supermodified - Heat 3

Race (4 Laps) started at 14:27:33

Blyton 0.908 miles 26/03/2023 14:12



Lap	Lap Tm	Diff	Time of Day	Lap	Lap Tm	Diff	Time of Day	Lap	Lap Tm	Diff	Tin
(62) Phil Cl	HICKEN										
1			14:28:37.974								
2	1:06.732		14:29:44.706								
3	1:09.321	+2.589	14:30:54.027								
4	1:07.122	+0.390	14:32:01.149								
(184) Chris	SMITH										
1			14:28:40.546								
2	1:05.937		14:29:46.483								
3	1:07.846	+1.909	14:30:54.329								
4	1:07.366	+1.429	14:32:01.695								
(48) Todd C	ROOKS										
1			14:28:39.756								
2	1:06.224		14:29:45.980								
3	1:09.059	+2.835	14:30:55.039								
4	1:07.100	+0.876	14:32:02.139								
(39) Fred L	ING										
1			14:28:41.416								
2	1:05.922		14:29:47.338								
3	1:08.150	+2.228	14:30:55.488								
4	1:07.528	+1.606	14:32:03.016								
(414) Tony	CHRISP										
1			14:28:43.178								
2	1:08.520		14:29:51.698								
3	1:09.712	+1.192	14:31:01.410								
4	1:20.157	+11.637	14:32:21.567								
(219) Gary	соок										
			14:28:39.353								
1			14:29:45.375								
1 2 3	1:06.022		14.20.40.010								

Clerk of the Course

Sig: Time:

Chief Timekeeper : Ian Sharp (SMART Timing)

Results available at www.smart-timing.co.uk and www.speedhive.com

Printed: 27/03/2023 17:41:03











Lapchart


All Classes

Race 22 - Supermodified - Heat 3

Race (4 Laps) started at 14:27:33

Blyton 0.908 miles

26/03/2023 14:12



Competitors		Lap	s		
		1	2	3	4
Phil CHICKEN (62)	1	62	62	62	62
Gary COOK (219)	2	219	219	184	184
Todd CROOKS (48)	3	48	48	48	48
Chris SMITH (184)	4	184	184	39	39
Fred LING (39)	5	39	39	414	414
Tony CHRISP (414)	6	414	414	219	
_	7				

Clerk of the Course Orbits

Sig: Time:

Chief Timekeeper: Ian Sharp (SMART Timing)

Results available at www.smart-timing.co.uk and www.speedhive.com

Printed: 27/03/2023 17:41:15










All Classes

Super Modified - Points



Pos	No.	Name	R1. Total Tm	R1.	R2. Total Tm	R2.	R3. Total Tm	R3.	Total points
1	62	Phil CHICKEN	4:24.620	4	4:18.214	1	4:27.244	1	2
2	219	Gary COOK	4:13.544	1	4:19.488	2		80	3
3	48	Todd CROOKS	4:14.171	2	4:22.467	3	4:28.234	3	5
4	184	Chris SMITH	4:16.151	3	4:23.104	4	4:27.790	2	5
5	39	Fred LING		80	4:31.440	5	4:29.111	4	9
6	414	Tony CHRISP	4:32.831	5		80	4:47.662	5	10
DNS	2	Richard MOORE		90		90		90	180

Clerk of the Course Orbits

Sig: Time:

Chief Timekeeper: Ian Sharp (SMART Timing)

Results available at www.smart-timing.co.uk and www.speedhive.com

Printed: 27/03/2023 17:44:18







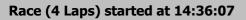




Sorted on Laps

Blyton 0.908 miles **All Classes**

26/03/2023 14:19



Race 23 - BMW Mini - Heat 3a

Pos	No.	Name	Make/Model	СС	Class	Laps	Total Tm	Diff	Best Tm	In Lap	Best Speed
1	7	Charlie MORONEY	BMW Mini Cooper R53	1600S	ВМ	4	4:26.008		1:06.829	2	48.902
2	4	David ELLIS	BMW Mini Cooper R53	1600S	BM	4	4:27.343	1.335	1:06.907	3	48.845
3	614	Abbie McGUINNESS	BMW Mini Cooper R53	1600S	BM	4	4:32.775	6.767	1:07.834	2	48.178
4	744	Alan LAIDLER	BMW Mini Cooper R53	1600S	BM	4	4:39.707	13.699	1:09.928	4	46.735
5	20	Gus GLASS	BMW Mini Cooper R53	1600S	BM	4	5:16.326	50.318	1:10.526	4	46.339

Margin of Victory Avg. Speed **Best Lap Tm Best Speed** Best Lap by

1.335 49.143 1:06.829 48.902 7 - Charlie MORONEY

Clerk of the Course

Sig: Time:

Chief Timekeeper: Ian Sharp (SMART Timing)

Printed: 27/03/2023 17:55:34

Results available at www.smart-timing.co.uk and www.speedhive.com





All Classes










BTRDA Clubmans Rallycross - Round 1

Race 23 - BMW Mini - Heat 3a

Race (4 Laps) started at 14:36:07

Blyton 0.908 miles 26/03/2023 14:19



	• •										
Lap	Lap Tm	Diff	Time of Day	Laı	o Lap Tm	Diff	Time of Day	Lap	Lap Tm	Diff	Time of D
(7) Charlie I	MORONEY										
1			14:37:12.422								
2	1:06.829		14:38:19.251								
3	1:07.220	+0.391	14:39:26.471								
4	1:07.387	+0.558	14:40:33.858								
(4) David El	LLIS										
1			14:37:13.422								
2	1:07.216	+0.309	14:38:20.638								
3	1:06.907		14:39:27.545								
4	1:07.648	+0.741	14:40:35.193								
(614) Abbie	McGUINNESS										
1			14:37:14.458								
2	1:07.834		14:38:22.292								
3	1:08.372	+0.538	14:39:30.664								
4	1:09.961	+2.127	14:40:40.625								
(744) Alan L	LAIDLER										
1			14:37:16.523								
2	1:10.262	+0.334	14:38:26.785								
3	1:10.844	+0.916	14:39:37.629								
4	1:09.928		14:40:47.557								
(20) Gus GI	LASS										
1			14:37:27.478								
2	1:34.103	+23.577	14:39:01.581								
3	1:12.069	+1.543	14:40:13.650								
4	1:10.526	1.0.0	14:41:24.176								
_											
				1				1			

Clerk of the Course Orbit

Sig: Time:

Chief Timekeeper: Ian Sharp (SMART Timing)

Results available at www.smart-timing.co.uk and www.speedhive.com

Printed: 27/03/2023 17:55:44













Lapchart


All Classes

Race 23 - BMW Mini - Heat 3a

Race (4 Laps) started at 14:36:07

Blyton 0.908 miles

26/03/2023 14:19



Competitors		Lap	s		
		1	2	3	4
Charlie MORONEY (7)	1	7	7	7	7
David ELLIS (4)	2	4	4	4	4
Abbie McGUINNESS (614)	3	614	614	614	614
Alan LAIDLER (744)	4	744	744	744	744
Gus GLASS (20)	5	20	20	20	20

Clerk of the Course Orbits

Sig: Time:

Chief Timekeeper: Ian Sharp (SMART Timing)

Results available at www.smart-timing.co.uk and www.speedhive.com

Printed: 27/03/2023 17:56:44











Sorted on Laps

All Classes Blyton 0.908 miles

26/03/2023 14:26

Race (4 Laps) started at 14:43:31

Race 24 - BMW Mini - Heat 3b

Pos	No.	Name	Make/Model	CC	Class	Laps	Total Tm	Diff	Best Tm	In Lap	Best Speed
1	77	Ben SAYER	BMW Mini Cooper R53	1600S	BM	4	4:23.044		1:06.031	4	49.493
2	112	Harvey HARMAN	BMW Mini Cooper R53	1600S	BM	4	4:33.300	10.256	1:08.237	2	47.893
3	144	Leigh-Anne SEDGEWICK	BMW Mini Cooper R53	1600S	BM	4	4:35.839	12.795	1:08.512	3	47.701
4	55	Michael AMLIN	BMW Mini Cooper R53	1600S	BM	4	4:57.405	34.361	1:11.993	2	45.394
5	81	James HAWKES	BMW Mini Cooper R53	1600S	BM	4	5:00.684	37.640	1:14.269	3	44.003

Margin of Victory Avg. Speed Best Lap Tm Best Speed Best Lap by

1:06.031

Clerk of the Course

10.256

Sig: Time:

Chief Timekeeper: Ian Sharp (SMART Timing)

Results available at www.smart-timing.co.uk and www.speedhive.com

49.696

Printed: 27/03/2023 17:56:58

Since 1938

49.493



77 - Ben SAYER

Orbits



All Classes










BTRDA Clubmans Rallycross - Round 1

Race 24 - BMW Mini - Heat 3b

Race (4 Laps) started at 14:43:31

Blyton 0	.908	mile	es
26/03/2	2023	14:2	26



Lap	Lap Tm	Diff	Time of Day	La	р	Lap Tm	Diff	Time of Day	Lap	Lap Tm	Diff	Time of Day
(77) Ben S	SAYER											
1			14:44:35.976									
2	1:06.149	+0.118	14:45:42.125									
3	1:06.532	+0.501	14:46:48.657									
4	1:06.031		14:47:54.688									
(112) Harv	ey HARMAN											
1			14:44:38.749									
2	1:08.237		14:45:46.986									
3	1:08.720	+0.483	14:46:55.706									
4	1:09.238	+1.001	14:48:04.944									
(144) Leigl	h-Anne SEDGEW	ICK										
1			14:44:40.898									
2	1:09.032	+0.520	14:45:49.930									
3	1:08.512		14:46:58.442									
4	1:09.041	+0.529	14:48:07.483									
(55) Micha	el AMLIN											
1			14:44:47.787									
2	1:11.993		14:45:59.780									
3	1:12.476	+0.483	14:47:12.256									
4	1:16.793	+4.800	14:48:29.049									
(81) James	s HAWKES											
1			14:44:46.387									
2	1:16.504	+2.235	14:46:02.891									
3	1:14.269		14:47:17.160									
4	1:15.168	+0.899	14:48:32.328									

Clerk of the Course

Sig: Time:

Chief Timekeeper: Ian Sharp (SMART Timing)

Results available at www.smart-timing.co.uk and www.speedhive.com

Printed: 27/03/2023 17:57:08













Lapchart


All Classes

Race 24 - BMW Mini - Heat 3b

Race (4 Laps) started at 14:43:31

Blyton 0.908 miles

26/03/2023 14:26



Competitors		Lap	s			
		1	2	3	4	
Ben SAYER (77)	1	77	77	77	77	
Harvey HARMAN (112)	2	112	112	112	112	
Leigh-Anne SEDGEWICK (144)	3	144	144	144	144	
James HAWKES (81)	4	81	55	55	55	
Michael AMLIN (55)	5	55	81	81	81	

Clerk of the Course Orbits

Sig: Time:

Chief Timekeeper: Ian Sharp (SMART Timing)

Results available at www.smart-timing.co.uk and www.speedhive.com

Printed: 27/03/2023 17:57:19











Blyton 0.908 miles

5:16.326

10



BTRDA Clubmans Rallycross - Round 1

Gus GLASS

All Classes

BMW Mini - Heat 3

10

20

Pos	No.	Name	Make/Model	Class Code	Laps	Total Tm	Points	
1	77	Ben SAYER	BMW Mini Cooper R53	BM	4	4:23.044	1	
2	7	Charlie MORONEY	BMW Mini Cooper R53	BM	4	4:26.008	2	
3	4	David ELLIS	BMW Mini Cooper R53	BM	4	4:27.343	3	
4	614	Abbie McGUINNESS	BMW Mini Cooper R53	BM	4	4:32.775	4	
5	112	Harvey HARMAN	BMW Mini Cooper R53	BM	4	4:33.300	5	
6	144	Leigh-Anne SEDGEWICK	BMW Mini Cooper R53	BM	4	4:35.839	6	
7	744	Alan LAIDLER	BMW Mini Cooper R53	BM	4	4:39.707	7	
8	55	Michael AMLIN	BMW Mini Cooper R53	BM	4	4:57.405	8	
9	81	James HAWKES	BMW Mini Cooper R53	BM	4	5:00.684	9	

ВМ

BMW Mini Cooper R53

Clerk of the Course Orbits

Sig: Time:

Chief Timekeeper: Ian Sharp (SMART Timing)

Results available at www.smart-timing.co.uk and www.speedhive.com

Printed: 27/03/2023 17:57:35













All Classes

BMW Mini - Points

Blyton 0.908 miles				

Pos	No.	Name	M1. Total Tm	M1.	M2. Total Tm	M2.	M3. Total Tm	мз.	Total points
1	77	Ben SAYER	4:23.902	2	4:14.551	1	4:23.044	1	2
2	7	Charlie MORONEY	4:22.764	1	4:20.470	4	4:26.008	2	3
3	4	David ELLIS	4:27.604	5	4:18.624	2	4:27.343	3	5
4	614	Abbie McGUINNESS	4:27.065	4	4:19.699	3	4:32.775	4	7
5	112	Harvey HARMAN	4:26.533	3	4:25.393	6	4:33.300	5	8
6	144	Leigh-Anne SEDGEWICK	4:30.752	7	4:23.965	5	4:35.839	6	11
7	744	Alan LAIDLER	4:29.666	6	4:36.111	7	4:39.707	7	13
8	55	Michael AMLIN	4:41.122	8	4:47.744	8	4:57.405	8	16
9	81	James HAWKES	4:54.593	9	4:52.218	9	5:00.684	9	18
10	20	Gus GLASS	4:59.575	10	4:55.622	10	5:16.326	10	20

Clerk of the Course Orbits

Sig: Time:

Chief Timekeeper: Ian Sharp (SMART Timing)

Results available at www.smart-timing.co.uk and www.speedhive.com

Printed: 27/03/2023 17:59:28







Sorted on Laps

All Classes

Race 25 - Modified - Heat 3

Blyton 0.908 miles

26/03/2023 14:33



R	ace ((4	Laps)	started	at 14:51:12	

Pos	No.	Name	Make/Model	CC	Class	Laps	s Total Tm	Diff	Best Tm	In Lap	Best Speed
1	84	Chris SMITH	Honda Civic Type R	2000	М	4	4:46.966		1:11.753	2	45.546
2	11	Robert TINTO	Ford Puma	1700	М	4	4:52.890	5.924	1:12.873	3	44.846

Margin of Victory Avg. Speed **Best Lap Tm Best Speed Best Lap by**

1:11.753

45.546

Clerk of the Course

5.924

Sig: Time:

Chief Timekeeper: Ian Sharp (SMART Timing)

Results available at www.smart-timing.co.uk and www.speedhive.com

45.554

Printed: 27/03/2023 18:02:33

84 - Chris SMITH



Lap

Lap Tm



BTRDA Clubmans Rallycross - Round 1


Race 25 - Modified - Heat 3

All Classes

Time of Day

26/03/2023 14:33

Lap



Diff

Time of Day

Lap Tm

Race (4	l Laps) st	arted at	14:51:12
Lap	Lap Tm	Diff	Time of Day

1	SMITH		14:52:21.944
2	1:11.753		14:53:33.697
3	1:13.298	+1.545	14:54:46.995
4	1:12.599	+0.846	14:55:59.594
1) Rober	t TINTO		14:52:24.861
,	1:13.027	+0.154	14:52:24.861 14:53:37.888
1		+0.154	

Clerk of the Course

Sig: Time:

Chief Timekeeper: Ian Sharp (SMART Timing)

Results available at www.smart-timing.co.uk and www.speedhive.com

Printed: 27/03/2023 18:02:42







Lapchart


All Classes

Race 25 - Modified - Heat 3

Race (4 Laps) started at 14:51:12

Blyton 0.908 miles

26/03/2023 14:33



Competitors		Lap	s			
		1	2	3	4	
Chris SMITH (84)	1	84	84	84	84	_
Pobort TINTO (11)	2	11	11	11	11	-

Clerk of the Course

Sig: Time:

Chief Timekeeper: Ian Sharp (SMART Timing)

Results available at www.smart-timing.co.uk and www.speedhive.com

Printed: 27/03/2023 18:02:53

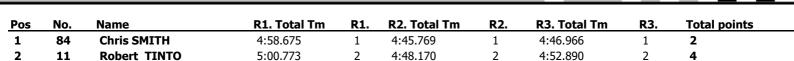






All Classes

Modified - Points



Blyton 0.908 miles

Clerk of the Course Orbits

Sig: Time:

Chief Timekeeper : Ian Sharp (SMART Timing)

Results available at www.smart-timing.co.uk and www.speedhive.com

Printed: 27/03/2023 18:03:44











Sorted on Laps


Race 26 - Production - Heat 3a

All Classes

Race (4 Laps) started at 14:58:14

Blyton 0.908 miles

26/03/2023 14:40



Pos	No.	Name	Make/Model	CC	Class	Laps	Total Tm	Diff	Best Tm	In Lap	Best Speed
1	626	Martin PETERS	Citreon Saxo VTS	160016v	PC A	4	4:34.159		1:08.844	4	47.471
2	179	Mark FINCH	Renault Clio 172	2000	PC B	4	4:44.258	10.099	1:10.360	2	46.448
3	757	Johnathan BENNETT	Citroen Saxo VTS	1600 16v	PC A	4	4:44.862	10.703	1:11.118	2	45.953
4	88	Daniel GRIFFITHS	Citroen C2 VTS	1600 16v	PC A	4	4:58.248	24.089	1:12.164	4	45.287
Not o	lassifie 284	ed James ASHE	Citroen C2 VTS	1600 16v	PC A			DNS		0	-

Margin of Victory Avg. Speed Best Lap Tm Best Speed Best Lap by

10.099 47.682 1:08.844 47.471 626 - Martin PETERS

Clerk of the Course

Sig: Time:

Chief Timekeeper: Ian Sharp (SMART Timing)

Results available at www.smart-timing.co.uk and www.speedhive.com

Printed: 27/03/2023 18:08:47

BTRDA
THE RAC
CAR SI












All Classes

Race 26 - Production - Heat 3a

Race (4 Laps) started at 14:58:14

Blyton 0.908 miles 26/03/2023 14:40



Lap	Lap Tm	Diff	Time of Day	Lap	Lap Tm	Diff	Time of Day	Lap	Lap Tm	Diff	Time of Day
(626) Marti	in PETERS										
1			14:59:20.695								
2	1:09.166	+0.322	15:00:29.861								
3	1:09.609	+0.765	15:01:39.470								
4	1:08.844		15:02:48.314								
(179) Mark	FINCH										
1			14:59:25.617								
2	1:10.360		15:00:35.977								
3	1:10.980	+0.620	15:01:46.957								
4	1:11.456	+1.096	15:02:58.413								
(757) John	athan BENNETT										
1			14:59:24.184								
2	1:11.118		15:00:35.302								
3	1:11.196	+0.078	15:01:46.498								
4	1:12.519	+1.401	15:02:59.017								
(88) Daniel	I GRIFFITHS										
1			14:59:25.013								
2	1:13.482	+1.318	15:00:38.495								
3	1:21.744	+9.580	15:02:00.239								
4	1:12.164		15:03:12.403								

Clerk of the Course

Sig:

Time: **Chief Timekeeper: Ian Sharp (SMART Timing)**

Results available at www.smart-timing.co.uk and www.speedhive.com

Printed: 27/03/2023 18:08:59













Lapchart


All Classes B

Race 26 - Production - Heat 3a

Race (4 Laps) started at 14:58:14

Blyton 0.908 miles

26/03/2023 14:40



Competitors		Lap	s		
		1	2	3	4
Martin PETERS (626)	1	626	626	626	626
Johnathan BENNETT (757)	2	757	757	757	179
Daniel GRIFFITHS (88)	3	88	179	179	757
Mark FINCH (179)	4	179	88	88	88
-	5				

Clerk of the Course Orbits

Sig: Time:

Chief Timekeeper: Ian Sharp (SMART Timing)

Results available at www.smart-timing.co.uk and www.speedhive.com

Printed: 27/03/2023 18:09:40











Sorted on Laps

All Classes Blyton 0.908 miles

Race 27 - Production - Heat 3b 26/03/2023 14:47

Race (4 Laps) started at 15:04:47

Pos	No.	Name	Make/Model	СС	Class	Laps	Total Tm	Diff	Best Tm	In Lap	Best Speed
1	605	James ORTON	Peugeot 106 GTi	1600 16v	PC A	4	4:35.994		1:08.000	3	48.060
2	100	Mark HENRY	Alfa Romeo 147	1950	PC B	4	4:43.768	7.774	1:09.397	4	47.093
3	606	Samual NOYE	Citroen Saxo VTS	1600 16V	PC A	4	4:55.174	19.180	1:11.291	3	45.841
4	777	Kestutis BUTKIS	Suzuki Swift	1600	PC A	4	5:08.503	32.509	1:15.834	2	43.095
5	98	Jonny CHRISP	Citroen Saxo VTS	1600 16v	PC A	4	5:24.027	48.033	1:16.047	4	42.974
Not c	lassifie	ed									
DNS	26	Stuart WOOLLEN	Peugeot 106 GTi	1600 16v	PC A			DNS		0	-

Announcements

Car No.606 - Racetime includes 5 second False Start penalty

 Margin of Victory
 Avg. Speed
 Best Lap Tm
 Best Speed
 Best Lap by

 7.774
 47.365
 1:08.000
 48.060
 605 - James ORTON

Clerk of the Course

Sig: Time:

Chief Timekeeper: Ian Sharp (SMART Timing)

Results available at www.smart-timing.co.uk and www.speedhive.com

Printed: 27/03/2023 18:09:58

Si














All Classes

Race 27 - Production - Heat 3b

Race (4 Laps) started at 15:04:47

Blyton 0.908 miles	
26/03/2023 14:47	



Lap	Lap Tm	Diff	Time of Day	Lap	Lap Tm	Diff	Time of Day	Lap	Lap Tm	Diff	Time of Day
(605) Jame	es ORTON										
1			15:05:59.197								
2	1:08.565	+0.565	15:07:07.762								
3	1:08.000		15:08:15.762								
4	1:08.148	+0.148	15:09:23.910								
(100) Mark	HENRY										
1			15:06:02.398								
2	1:10.339	+0.942	15:07:12.737								
3	1:09.550	+0.153	15:08:22.287								
4	1:09.397		15:09:31.684								
(606) Samu	ual NOYE										
1			15:06:00.551								
2	1:13.701	+2.410	15:07:14.252								
3	1:11.291		15:08:25.543								
4	1:12.547	+1.256	15:09:38.090								
(777) Kestu	utis BUTKIS										
1			15:06:05.589								
2	1:15.834		15:07:21.423								
3	1:17.341	+1.507	15:08:38.764								
4	1:17.655	+1.821	15:09:56.419								
(98) Jonny	CHRISP										
1			15:06:08.093								
2	1:24.784	+8.737	15:07:32.877								
3	1:23.019	+6.972	15:08:55.896								
4	1:16.047		15:10:11.943								
_											

Clerk of the Course

Sig: Time:

Chief Timekeeper: Ian Sharp (SMART Timing)

Results available at www.smart-timing.co.uk and www.speedhive.com

Printed: 27/03/2023 18:10:26











Lapchart


All Classes

Race 27 - Production - Heat 3b

Race (4 Laps) started at 15:04:47

Blyton 0.908 miles

26/03/2023 14:47



Competitors	Laps				
		1	2	3	4
James ORTON (605)	1	605	605	605	605
Samual NOYE (606)	2	606	100	100	100
Mark HENRY (100)	3	100	606	606	606
Kestutis BUTKIS (777)	4	777	777	777	777
Jonny CHRISP (98)	5	98	98	98	98
_	6				

Clerk of the Course Orbits

Sig: Time:

Chief Timekeeper: Ian Sharp (SMART Timing)

Results available at www.smart-timing.co.uk and www.speedhive.com

Printed: 27/03/2023 18:10:36









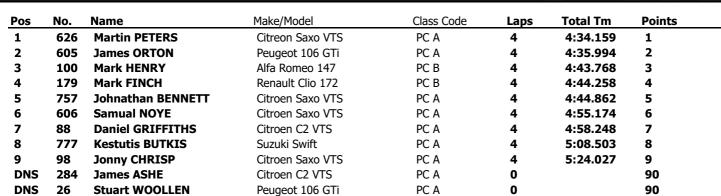
Blyton 0.908 miles



BTRDA Clubmans Rallycross - Round 1

All Classes

Production - Heat 3



Clerk of the Course Orbits

Sig: Time:

Chief Timekeeper: Ian Sharp (SMART Timing)

Results available at www.smart-timing.co.uk and www.speedhive.com

Printed: 27/03/2023 18:10:50











Blyton 0.908 miles



BTRDA Clubmans Rallycross - Round 1

All Classes

Production - Points

Pos	No.	Name	M1. Total Tm	M1.	M2. Total Tm	M2.	M3. Total Tm	М3.	Total points
1	626	Martin PETERS	4:31.429	1	4:28.048	1	4:34.159	1	2
2	605	James ORTON	4:41.751	5	4:28.370	2	4:35.994	2	4
3	100	Mark HENRY	4:41.348	4	4:33.753	4	4:43.768	3	7
4	606	Samual NOYE	4:40.590	3	4:50.511	7	4:55.174	6	9
5	179	Mark FINCH		80	4:43.055	6	4:44.258	4	10
6	757	Johnathan BENNETT	4:47.813	6	4:51.651	8	4:44.862	5	11
7	98	Jonny CHRISP		80	4:29.520	3	5:24.027	9	12
8	88	Daniel GRIFFITHS	4:55.554	7	4:42.319	5	4:58.248	7	12
9	777	Kestutis BUTKIS	5:06.269	8	5:02.948	9	5:08.503	8	16
10	284	James ASHE	4:38.228	2		80		90	82
DNS	26	Stuart WOOLLEN		90		90		90	180

Clerk of the Course Orbits

Sig: Time:

Chief Timekeeper: Ian Sharp (SMART Timing)

Results available at www.smart-timing.co.uk and www.speedhive.com













Sorted on Laps


All Classes

Race 28 - Classic - Heat 3

Race (4 Laps) started at 15:14:35

Blyton 0.908 miles

26/03/2023 14:54



Pos	No.	Name	Make/Model	СС	Class	Laps	Total Tm	Diff	Best Tm	In Lap	Best Speed
1	333	Lee WOOD	Ford Escort Mk2	2000	СВ	4	4:29.931		1:06.433	2	49.194
2	22	Dan SWAYLAND	Ford Escort Mk1	1600	CA	4	4:36.534	6.603	1:09.348	3	47.126
3	43	Tony BROWES	MG Maestro	1994T	CC	4	5:01.310	31.379	1:13.361	3	44.548
4	422	Helen CROOKS	Classic Mini	1300	CA	4	5:05.243	35.312	1:17.131	3	42.371
Not c	lassifie	ed									
DNS	12	Marc JONES	Toyota MR2	2000T	CC			DNS		0	-
DNS	99	John CROSS	Lancia Stratos R	2800	CC			DNS		0	-
DNS	170	Daryl AMBROSE	Peugeot 106 XSi	1600	CA			DNS		0	-
DNS	183	Jamie McBAIN	Peugeot 205 GTi	1998	СВ			DNS		0	-

 Margin of Victory
 Avg. Speed
 Best Lap Tm
 Best Speed
 Best Lap by

 6.603
 48.428
 1:06.433
 49.194
 333 - Lee WOOD

Clerk of the Course

Sig: Time:

Chief Timekeeper: Ian Sharp (SMART Timing)

Results available at www.smart-timing.co.uk and www.speedhive.com

Printed: 27/03/2023 18:19:35

BTRDA
THE RAC
CAR SH

Orbits












All Classes

Race 28 - Classic - Heat 3

Race (4 Laps) started at 15:14:35

Blyton 0.908 miles 26/03/2023 14:54



Lap	Lap Tm	Diff	Time of Day	Lap	Lap Tm	Diff	Time of Day	Lap	Lap Tm	Diff	
3) Lee V	WOOD										
1			15:15:39.994								
2	1:06.433		15:16:46.427								
3	1:07.805	+1.372	15:17:54.232								
4	1:11.683	+5.250	15:19:05.915								
(22) Dan S'	WAYLAND										
1			15:15:42.965								
2	1:10.785	+1.437	15:16:53.750								
3	1:09.348		15:18:03.098								
4	1:09.420	+0.072	15:19:12.518								
(43) Tony B	BROWES										
1			15:15:50.517								
2	1:15.332	+1.971	15:17:05.849								
3	1:13.361		15:18:19.210								
4	1:18.084	+4.723	15:19:37.294								
	n CROOKS										
(422) Heler				1				1			
(422) Heler 1			15:15:49.152								
(422) Heler 1 2	1:17.493	+0.362	15:15:49.152 15:17:06.645								
1		+0.362									

Clerk of the Course Orb

Sig: Time:

Chief Timekeeper: Ian Sharp (SMART Timing)

Results available at www.smart-timing.co.uk and www.speedhive.com














Lapchart

All Classes Blyton 0.908 miles

26/03/2023 14:54



Race (4 Laps) started at 15:14:35

Race 28 - Classic - Heat 3

Competitors		Lap	s			
		1	2	3	4	
Lee WOOD (333)	1	333	333	333	333	
Dan SWAYLAND (22)	2	22	22	22	22	
Helen CROOKS (422)	3	422	43	43	43	
Tony BROWES (43)	4	43	422	422	422	
-	5					
-	6					
-	7					
_	8					

Clerk of the Course Orbits

Sig: Time:

Chief Timekeeper: Ian Sharp (SMART Timing)

Results available at www.smart-timing.co.uk and www.speedhive.com











Blyton 0.908 miles

90



90

180

BTRDA Clubmans Rallycross - Round 1

Jamie McBAIN

All Classes

Classic - Points

183

DNS

Pos	No.	Name	R1. Total Tm	R1.	R2. Total Tm	R2.	R3. Total Tm	R3.	Total points
1	333	Lee WOOD	4:15.398	2	4:15.827	1	4:29.931	1	2
2	22	Dan SWAYLAND	4:31.699	3	4:41.513	2	4:36.534	2	4
3	170	Daryl AMBROSE	4:49.496	4	4:45.788	3		90	7
4	43	Tony BROWES	4:56.302	5	4:55.681	4	5:01.310	3	7
5	422	Helen CROOKS	5:10.831	6	5:10.743	5	5:05.243	4	9
6	99	John CROSS	4:15.187	1		80		90	81
DNS	12	Marc JONES		90		90		90	180

90

Clerk of the Course Orbits

Sig: Time:

Chief Timekeeper: Ian Sharp (SMART Timing)

Results available at www.smart-timing.co.uk and www.speedhive.com













Sorted on Laps

All Classes

Race 29 - Juniors - Heat 3

Race (4 Laps) started at 15:22:05

Blyton 0.908 miles

26/03/2023 15:01



Pos	No.	Name	Make/Model	CC	Class	Laps	Total Tm	Diff	Best Tm	In Lap	Best Speed
1	326	Corey PADGETT	Suzuki Swift	1300	J	4	4:49.881		1:12.897	3	44.831
2	5	Will OVENDEN	Suzuki Swift	1328	J	4	4:50.239	0.358	1:12.921	2	44.817
3	10	Tyler McALPINE	Suzuki Swift	1300	J	4	4:52.509	2.628	1:11.215	4	45.890
4	754	Jimmy JEAKINS	Nissan Micra	1400	J	4	4:56.242	6.361	1:14.546	2	43.840
5	59	Holly WOOLLEY	Suzuki Swift	1300	J	4	4:57.643	7.762	1:14.180	4	44.056
6	44	Benjamin BARTLETT	Suzuki Swift	1300	J	4	5:14.473	24.592	1:17.772	3	42.021
7	8	Harvey HUTCHINSON	Suzuki Swift	1300	J	4	5:51.884	1:02.003	1:23.540	2	39.120

Margin of Victory Avg. Speed Best Lap Tm Best Speed Best Lap by

0.358 45.095 1:11.215 45.890 10 - Tyler McALPINE

Clerk of the Course

Sig: Time:

Chief Timekeeper: Ian Sharp (SMART Timing)

Results available at www.smart-timing.co.uk and www.speedhive.com














All Classes

Race 29 - Juniors - Heat 3

Blyton 0.908 miles 26/03/2023 15:01



Race ((4 Laps) s	tarted a	t 15:22:05							o c	10	
Lap	Lap Tm	Diff	Time of Day	La	р	Lap Tm	Diff	Time of Day	Lap	Lap Tm	Diff	Time of Day
(326) Core	y PADGETT											
1	•		15:23:16.224									
2	1:12.975	+0.078	15:24:29.199									
3	1:12.897		15:25:42.096									
4	1:13.102	+0.205	15:26:55.198									
(5) Will OV	ENDEN											
1			15:23:16.518									
2	1:12.921		15:24:29.439									
3	1:12.978	+0.057	15:25:42.417									
4	1:13.139	+0.218	15:26:55.556									
(10) Tyler N	McALPINE											
1			15:23:18.235									
2	1:15.502	+4.287	15:24:33.737									
3	1:12.874	+1.659	15:25:46.611									
4	1:11.215		15:26:57.826									
(754) Jimm	ny JEAKINS											
1			15:23:17.587									
2	1:14.546		15:24:32.133									
3	1:15.276	+0.730	15:25:47.409									
4	1:14.150	-0.396	15:27:01.559									
(59) Holly V	WOOLLEY											
1			15:23:19.549									
2	1:15.014	+0.834	15:24:34.563									
3	1:14.217	+0.037	15:25:48.780									
4	1:14.180		15:27:02.960									
(44) Benjar	min BARTLETT											
1			15:23:23.919									
2	1:18.926	+1.154	15:24:42.845									
3	1:17.772		15:26:00.617									
4	1:19.173	+1.401	15:27:19.790									
(8) Harvey	HUTCHINSON											
1			15:23:30.645									
2	1:23.540		15:24:54.185									
3	1:39.172	+15.632	15:26:33.357									
4	1:23.844	+0.304	15:27:57.201									
				I								

Clerk of the Course

Sig:

Time: **Chief Timekeeper: Ian Sharp (SMART Timing)**

Results available at www.smart-timing.co.uk and www.speedhive.com













Lapchart


All Classes

Race 29 - Juniors - Heat 3

Race (4 Laps) started at 15:22:05

Blyton 0.908 miles

26/03/2023 15:01



Competitors	Laps						
		1	2	3	4		
Corey PADGETT (326)	1	326	326	326	326		
Will OVENDEN (5)	2	5	5	5	5		
Jimmy JEAKINS (754)	3	754	754	10	10		
Tyler McALPINE (10)	4	10	10	754	754		
Holly WOOLLEY (59)	5	59	59	59	59		
Benjamin BARTLETT (44)	6	44	44	44	44		
Harvey HUTCHINSON (8)	7	8	8	8	8		

Clerk of the Course Orbits

Sig: Time:

Chief Timekeeper: Ian Sharp (SMART Timing)

Results available at www.smart-timing.co.uk and www.speedhive.com














All Classes

Juniors - Points



Pos	No.	Name	R1. Total Tm	R1.	R2. Total Tm	R2.	R3. Total Tm	R3.	Total points
1	326	Corey PADGETT	4:45.268	2	4:50.705	1	4:49.881	1	2
2	5	Will OVENDEN	4:39.978	1	4:51.003	2	4:50.239	2	3
3	10	Tyler McALPINE	4:47.551	3	4:54.930	3	4:52.509	3	6
4	754	Jimmy JEAKINS	4:57.756	5	5:12.262	4	4:56.242	4	8
5	59	Holly WOOLLEY	4:57.146	4	5:22.464	6	4:57.643	5	9
6	44	Benjamin BARTLETT	5:22.735	6	5:18.763	5	5:14.473	6	11
7	8	Harvey HUTCHINSON	5:51.449	7		80	5:51.884	7	14

Clerk of the Course Orbits

Sig: Time:

Chief Timekeeper: Ian Sharp (SMART Timing)

Results available at www.smart-timing.co.uk and www.speedhive.com













Sorted on Laps

All Classes Blyton 0.908 miles

Race 30 - FIA Cross Car - Heat 3 26/03/2023 15:08

Race (4 Laps) started at 15:29:51

Pos	No.	Name	Make/Model	CC	Class	Laps	Total Tm	Diff	Best Tm	In Lap	Best Speed
1	70	Will BUTLER	FIA Cross Car	600	CC	4	4:06.036		1:01.197	4	53.403
2	501	David ATTIWELL	FIA Cross Car	850	CC	4	4:08.823	2.787	1:02.196	3	52.545
3	23	Luke HOLLY	FIA Cross Car	600	CC	4	4:10.026	3.990	1:01.232	4	53.372
4	21	Paul BATSON	FIA Cross Car	600	CC	4	4:16.536	10.500	1:01.806	3	52.876

Announcements

Car No.21 - Racetime includes 5 second time penalty - Exceeding track limits

 Margin of Victory
 Avg. Speed
 Best Lap Tm
 Best Speed
 Best Lap by

 2.787
 53.132
 1:01.197
 53.403
 70 - Will BUTLER

Clerk of the Course

Sig: Time:

Chief Timekeeper: Ian Sharp (SMART Timing)

Results available at www.smart-timing.co.uk and www.speedhive.com














BTRDA Clubmans Rallycross - Round 1

Race 30 - FIA Cross Car - Heat 3

Race (4 Laps) started at 15:29:51

Blyton 0.908 miles 26/03/2023 15:08



									_		
Lap	Lap Tm	Diff	Time of Day	Lap	Lap Tm	Diff	Time of Day	Lap	Lap Tm	Diff	Time of Da
(70) Will BL	UTLER										
1			15:30:52.949								
2	1:01.297	+0.100	15:31:54.246								
3	1:02.196	+0.999	15:32:56.442								
4	1:01.197		15:33:57.639								
(501) David	d ATTIWELL										
1			15:30:51.355								
2	1:02.478	+0.282	15:31:53.833								
3	1:02.196		15:32:56.029								
4	1:04.397	+2.201	15:34:00.426								
(23) Luke F	HOLLY										
1			15:30:54.122								
2	1:03.420	+2.188	15:31:57.542								
3	1:02.855	+1.623	15:33:00.397								
4	1:01.232		15:34:01.629								
(21) Paul B	BATSON										
1			15:30:53.690								
2	1:02.314	+0.508	15:31:56.004								
3	1:01.806		15:32:57.810								
4	1:05.329	+3.523	15:34:03.139								
ĺ											
4				1							

Clerk of the Course

Sig: Time:

Chief Timekeeper: Ian Sharp (SMART Timing)

Results available at www.smart-timing.co.uk and www.speedhive.com













Lapchart

All Classes

Race 30 - FIA Cross Car - Heat 3

Race (4 Laps) started at 15:29:51

Blyton 0.908 miles

26/03/2023 15:08



Competitors					
		1	2	3	4
David ATTIWELL (501)	1	501	501	501	70
Will BUTLER (70)	2	70	70	70	501
Paul BATSON (21)	3	21	21	21	23
Luke HOLLY (23)	4	23	23	23	21

Clerk of the Course Orbits

Sig: Time:

Chief Timekeeper: Ian Sharp (SMART Timing)

Results available at www.smart-timing.co.uk and www.speedhive.com














All Classes

FIA Cross Car - Points



Pos	No.	Name	R1. Total Tm	R1.	R2. Total Tm	R2.	R3. Total Tm	R3.	Total points	
1	501	David ATTIWELL		80	4:04.948	1	4:08.823	2	3	
2	70	Will BUTLER	4:09.838	2	4:05.878	2	4:06.036	1	3	
3	23	Luke HOLLY	4:06.558	1		80	4:10.026	3	4	
4	21	Paul BATSON	4:12.964	3	4:13.527	3	4:16.536	4	6	

Clerk of the Course Orbits

Sig: Time:

Chief Timekeeper : Ian Sharp (SMART Timing)

Results available at www.smart-timing.co.uk and www.speedhive.com











Sorted on Laps



Pos	No.	Name	Make/Model	CC	Class	Laps	Total Tm	Diff	Best Tm	In Lap	Best Speed
1	744	Alan LAIDLER	BMW Mini Cooper R53	1600S	BM	5	5:46.890		1:07.708	3	48.267
2	55	Michael AMLIN	BMW Mini Cooper R53	1600S	BM	5	6:01.393	14.503	1:10.894	3	46.098
3	20	Gus GLASS	BMW Mini Cooper R53	1600S	BM	5	6:22.321	35.431	1:11.404	3	45.769
4	81	James HAWKES	BMW Mini Cooper R53	1600S	BM	5	6:49.437	1:02.547	1:12.377	5	45.154

Margin of Victory Avg. Speed Best Lap Tm Best Speed Best Lap by

14.503 47.105 1:07.708 48.267 744 - Alan LAIDLER

Clerk of the Course

Sig: Time:

Chief Timekeeper: Ian Sharp (SMART Timing)

Results available at www.smart-timing.co.uk and www.speedhive.com













BTRDA Clubmans Rallycross - Round 1

Race 31 - BMW Mini - B Final

Blyton 0.908 miles 26/03/2023 15:30

Race ((5	Laps)	started	at 1	L5:44:46	

	• • •										
Lap	Lap Tm	Diff	Time of Day	Lap	Lap Tm	Diff	Time of Day	Lap	Lap Tm	Diff	Time of Day
(744) Alan	LAIDLER										
1			15:45:58.611								
2	1:10.561	+2.853	15:47:09.172								
3	1:07.708		15:48:16.880								
4	1:08.694	+0.986	15:49:25.574								
5	1:08.199	+0.491	15:50:33.773								
(55) Michae	el AMLIN										
1			15:45:57.916								
2	1:12.609	+1.715	15:47:10.525								
3	1:10.894		15:48:21.419								
4	1:12.130	+1.236	15:49:33.549								
5	1:14.727	+3.833	15:50:48.276								
(20) Gus G	ILASS										
1			15:46:13.393								
2	1:14.990	+3.586	15:47:28.383								
3	1:11.404		15:48:39.787								
4	1:12.470	+1.066	15:49:52.257								
5	1:16.947	+5.543	15:51:09.204								
(81) James	HAWKES										
1			15:46:12.714								
2	1:41.841	+29.464	15:47:54.555								
3	1:15.585	+3.208	15:49:10.140								
4	1:13.803	+1.426	15:50:23.943								
5	1:12.377		15:51:36.320								

Clerk of the Course

Sig: Time:

Chief Timekeeper: Ian Sharp (SMART Timing)

Results available at www.smart-timing.co.uk and www.speedhive.com













Lapchart


All Classes

Race 31 - BMW Mini - B Final

Race (5 Laps) started at 15:44:46

Blyton 0.908 miles

26/03/2023 15:30



Competitors		Lap				
		1	2	3	4	5
Michael AMLIN (55)	1	55	744	744	744	744
Alan LAIDLER (744)	2	744	55	55	55	55
James HAWKES (81)	3	81	20	20	20	20
Gus GLASS (20)	4	20	81	81	81	81

Clerk of the Course Orbits

Sig: Time:

Chief Timekeeper: Ian Sharp (SMART Timing)

Results available at www.smart-timing.co.uk and www.speedhive.com











Sorted on Laps


All Classes

Race 32 - Production - B Final

Race (5 Laps) started at 16:00:47

Blyton 0.908 miles

26/03/2023 15:39



Pos	No.	Name	Make/Model	СС	Class	Laps	Total Tm	Diff	Best Tm	In Lap	Best Speed
1	98	Jonny CHRISP	Citroen Saxo VTS	1600 16v	PC A	5	5:42.656		1:07.942	5	48.101
2	88	Daniel GRIFFITHS	Citroen C2 VTS	1600 16v	PC A	5	5:45.432	2.776	1:07.681	5	48.287
3	777	Kestutis BUTKIS	Suzuki Swift	1600	PC A	5	6:16.540	33.884	1:15.107	3	43.512

Margin of Victory Avg. Speed Best Lap Tm Best Speed Best Lap by

1:07.681

Clerk of the Course

2.776

Sig: Time:

Chief Timekeeper: Ian Sharp (SMART Timing)

Results available at www.smart-timing.co.uk and www.speedhive.com

47.687

Printed: 27/03/2023 18:11:12

1

48.287



88 - Daniel GRIFFITHS












BTRDA Clubmans Rallycross - Round 1

Race 32 - Production - B Final

Race (5 Laps) started at 16:00:47

Blyton 0.908 miles 26/03/2023 15:39



1 16:01:54.575 2 1:13.213 +5.532 16:03:07.788 3 1:09.115 +1.434 16:04:16.903 4 1:08.655 +0.974 16:05:25.558 5 1:07.681 16:06:33.239 (777) Kestutis BUTKIS 1 16:02:00.350 2 1:15.145 +0.038 16:03:15.495 3 1:15.107 16:04:30.602 4 1:16.516 +1.409 16:05:47.118	Lap	Lap Tm	Diff	Time of Day	Lap	Lap Tm	Diff	Time of Day	Lap	Lap Tm	Diff	Tir
2 1:07.955 +0.013 16:03:01.156 3 1:12.203 +4.261 16:04:13.359 4 1:09.162 +1.220 16:05:22.521 5 1:07.942 16:06:30.463 (88) Daniel GRIFFITHS 1 16:01:54.575 2 1:13.213 +5.532 16:03:07.788 3 1:09.115 +1.434 16:04:16.903 4 1:08.655 +0.974 16:05:25.558 5 1:07.681 16:06:33.239 (777) Kestutis BUTKIS (777) Kestutis BUTKIS 1 16:02:00.350 1 10:04:30.602 4 1:16.516 +1.409 16:05:47.118	(98) Jonny	CHRISP										
3 1:12.203 +4.261 16:04:13.359 4 1:09.162 +1.220 16:05:22.521 5 1:07.942 16:06:30.463 (88) Daniel GRIFFITHS 1 1 16:01:54.575 2 1:13.213 +5.532 16:03:07.788 3 1:09.115 +1.434 16:04:16.903 4 1:08.655 +0.974 16:05:25.558 5 1:07.681 16:06:33.239 (7777) Kestutis BUTKIS (7777) Kestutis BUTKIS 1 16:02:00.350 2 1:15.145 +0.038 16:03:15.495 3 1:15.107 16:04:30.602 4 1:16.516 +1.409 16:05:47.118	1			16:01:53.201								
4 1:09.162 +1.220 16:05:22.521 16:06:30.463 (88) Daniel GRIFFITHS 1 16:01:54.575 16:03:07.788 16:03:07.788 16:04:16.903 16:05:25.558 16:05:25.558 16:06:33.239 (7777) Kestutis BUTKIS 1 16:02:00.350 16:03:15.495 16:04:30.602 16:04:30.602 16:05:47.118	2	1:07.955	+0.013	16:03:01.156								
5 1:07.942 16:06:30.463 (88) Daniel GRIFFITHS 1 16:01:54.575 2 1:13.213 +5.532 16:03:07.788 3 1:09.115 +1.434 16:04:16.903 4 1:08.655 +0.974 16:05:25.558 5 1:07.681 16:06:33.239 (777) Kestutis BUTKIS 1 16:02:00.350 2 1:15.145 +0.038 16:03:15.495 3 1:15.107 16:04:30.602 4 1:16.516 +1.409 16:05:47.118	3	1:12.203	+4.261	16:04:13.359								
(88) Daniel GRIFFITHS 1	4	1:09.162	+1.220	16:05:22.521								
1 16:01:54.575 2 1:13.213 +5.532 16:03:07.788 3 1:09.115 +1.434 16:04:16.903 4 1:08.655 +0.974 16:05:25.558 5 1:07.681 16:06:33.239 (777) Kestutis BUTKIS 1 16:02:00.350 2 1:15.145 +0.038 16:03:15.495 3 1:15.107 16:04:30.602 4 1:16.516 +1.409 16:05:47.118	5	1:07.942		16:06:30.463								
2 1:13.213 +5.532 16:03:07.788 3 1:09.115 +1.434 16:04:16.903 4 1:08.655 +0.974 16:05:25.558 5 1:07.631 16:06:33.239 (777) Kestutis BUTKIS 1 16:02:00.350 2 1:15.145 +0.038 16:03:15.495 3 1:15.107 16:04:30.602 4 1:16.516 +1.409 16:05:47.118	(88) Daniel	GRIFFITHS										
3 1:09.115 +1.434 16:04:16.903 4 1:08.655 +0.974 16:05:25.558 5 1:07.681 16:06:33.239 (777) Kestutis BUTKIS 1 16:02:00.350 2 1:15.145 +0.038 16:03:15.495 3 1:15.107 16:04:30.602 4 1:16.516 +1.409 16:05:47.118	1			16:01:54.575								
4 1:08.655 +0.974 16:05:25.558 16:06:33.239 (777) Kestutis BUTKIS 1 16:02:00.350 16:03:15.495 16:04:30.602 16:04:30.602 16:05:47.118	2	1:13.213	+5.532	16:03:07.788								
5 1:07.681 16:06:33.239 (777) Kestutis BUTKIS 1 16:02:00.350 2 1:15.145 +0.038 16:03:15.495 3 1:15.107 16:04:30.602 4 1:16.516 +1.409 16:05:47.118	3	1:09.115	+1.434	16:04:16.903								
1 16:02:00.350 2 1:15.145 +0.038 16:03:15.495 3 1:15.107 16:04:30.602 4 1:16.516 +1.409 16:05:47.118	4	1:08.655	+0.974	16:05:25.558								
1 16:02:00.350 2 1:15.145 +0.038 16:03:15.495 3 1:15.107 16:04:30.602 4 1:16.516 +1.409 16:05:47.118	5	1:07.681		16:06:33.239								
2 1:15.145 +0.038 16:03:15.495 3 1:15.107 16:04:30.602 4 1:16.516 +1.409 16:05:47.118	(777) Kestu	utis BUTKIS										
3 1:15.107 16:04:30.602 4 1:16.516 +1.409 16:05:47.118	1			16:02:00.350								
4 1:16.516 +1.409 16:05:47.118	2	1:15.145	+0.038	16:03:15.495								
	3	1:15.107		16:04:30.602								
5 1:17 229 +2 122 16:07:04 347	4	1:16.516	+1.409	16:05:47.118								
	5	1:17.229	+2.122	16:07:04.347								

Clerk of the Course

Sig: Time:

Chief Timekeeper: Ian Sharp (SMART Timing)

Results available at www.smart-timing.co.uk and www.speedhive.com











Lapchart


All Classes

Race 32 - Production - B Final

Race (5 Laps) started at 16:00:47

Blyton 0.908 miles

26/03/2023 15:39



Competitors		Lap	s			
		1	2	3	4	5
Jonny CHRISP (98)	1	98	98	98	98	98
Daniel GRIFFITHS (88)	2	88	88	88	88	88
Kestutis BUTKIS (777)	3	777	777	777	777	777

Clerk of the Course Orbits

Sig: Time:

Chief Timekeeper: Ian Sharp (SMART Timing)

Results available at www.smart-timing.co.uk and www.speedhive.com













Sorted on Laps

All Classes Blyton 0.908 miles

Race 33 - Modified 4x4 - A Final 26/03/2023 16:00

Race (5 Laps) started at 16:10:03

Pos	No.	Name	Make/Model	CC	Class	Laps	Total Tm	Diff	Best Tm	In Lap	Best Speed
1	15	Max LANGMAID	BMW Mini All4	1600T	M4 B	5	5:16.325		1:03.221	3	51.693
2	888	Tomasz RAMANUASKAS	Mitsubishi Lancer	2000	P4 A	5	5:17.383	1.058	1:03.512	2	51.456
3	193	Christopher BAKER	Subaru Impreza	2000T	P4 A	5	5:17.833	1.508	1:03.246	2	51.673
4	93	David BELL	BMW Mini All4	1600T	M4 B	5	5:20.163	3.838	1:03.777	4	51.242
5	28	Edward STALLARD	BMW Mini All4	1600T	M4 B	5	5:22.378	6.053	1:04.101	5	50.983
6	18	Andrew HAWKES	BMW Mini All4	1600T	M4 B	5	5:33.222	16.897	1:06.047	3	49.481

Margin of Victory Avg. Speed Best Lap Tm Best Speed Best Lap by

1.058 51.657 1:03.221 51.693 15 - Max LANGMAID

Clerk of the Course

Sig: Time:

Chief Timekeeper: Ian Sharp (SMART Timing)

Results available at www.smart-timing.co.uk and www.speedhive.com














BTRDA Clubmans Rallycross - Round 1

Race 33 - Modified 4x4 - A Final

Blyton 0.908 miles		
26/03/2023 16:00		



Race ((5 Laps) s	tarted a	t 16:10:03									
Lap	Lap Tm	Diff	Time of Day	Lap	Lap Tm	Diff	Time of Day	Ī	Lap	Lap Tm	Diff	T
15) Max L	ANGMAID											
1			16:11:04.212									
2	1:03.509	+0.288	16:12:07.721									
3	1:03.221		16:13:10.942									
4	1:04.141	+0.920	16:14:15.083									
5	1:05.096	+1.875	16:15:20.179									
888) Toma	sz RAMANUASK	AS										
1			16:11:05.271									
2	1:03.512		16:12:08.783									
3	1:03.562	+0.050	16:13:12.345									
4	1:04.519	+1.007	16:14:16.864									
5	1:04.373	+0.861	16:15:21.237									
(193) Chris	topher BAKER											
1	·		16:11:06.339									
2	1:03.246		16:12:09.585									
3	1:03.777	+0.531	16:13:13.362									
4	1:04.417	+1.171	16:14:17.779									
5	1:03.908	+0.662	16:15:21.687									
(93) David	BELL											
1			16:11:07.830									
2	1:04.303	+0.526	16:12:12.133									
3	1:04.327	+0.550	16:13:16.460									
4	1:03.777		16:14:20.237									
5	1:03.780	+0.003	16:15:24.017									
28) Edwar	d STALLARD											
1			16:11:08.841									
2	1:04.411	+0.310	16:12:13.252									
3	1:04.686	+0.585	16:13:17.938									
4	1:04.193	+0.092	16:14:22.131									
5	1:04.101		16:15:26.232									
(18) Andrev	v HAWKES											
1			16:11:10.222									
2	1:06.522	+0.475	16:12:16.744									
3	1:06.047		16:13:22.791									
4	1:06.941	+0.894	16:14:29.732									
5	1:07.344	+1.297	16:15:37.076					1				
								1				
				1				1				

Clerk of the Course

Sig: Time:

Chief Timekeeper: Ian Sharp (SMART Timing)

Results available at www.smart-timing.co.uk and www.speedhive.com













Lapchart


All Classes

Race 33 - Modified 4x4 - A Final

Race (5 Laps) started at 16:10:03

Blyton 0.908 miles

26/03/2023 16:00



Competitors		Lap	.aps					
		1	2	3	4	5		
Max LANGMAID (15)	1	15	15	15	15	15		
Tomasz RAMANUASKAS (888)	2	888	888	888	888	888		
Christopher BAKER (193)	3	193	193	193	193	193		
David BELL (93)	4	93	93	93	93	93		
Edward STALLARD (28)	5	28	28	28	28	28		
Andrew HAWKES (18)	6	18	18	18	18	18		

Clerk of the Course Orbits

Sig: Time:

Chief Timekeeper: Ian Sharp (SMART Timing)

Results available at www.smart-timing.co.uk and www.speedhive.com







Sorted on Laps

All Classes

Race 34 - Modified - A Final

26/03/2023 16:10

Blyton 0.908 miles

Race (5 Laps) started at 16:17:18

Pos	No.	Name	Make/Model	CC	Class	Laps	Total Tm	Diff	Best Tm	In Lap	Best Speed
1	84	Chris SMITH	Honda Civic Type R	2000	М	5	5:47.243		1:09.528	4	47.004
2	11	Robert TINTO	Ford Puma	1700	М	5	5:54.306	7.063	1:10.694	3	46.229

 Margin of Victory
 Avg. Speed
 Best Lap Tm
 Best Speed
 Best Lap by

 7.063
 47.058
 1:09.528
 47.004
 84 - Chris SMITH

Clerk of the Course

Sig: Time:

Chief Timekeeper: Ian Sharp (SMART Timing)

Results available at www.smart-timing.co.uk and www.speedhive.com








All Classes

Race 34 - Modified - A Final

Race (5 Laps) started at 16:17:18

26/03/2023 16:10



Lap	Lap Tm	Diff	Time of Day	Lap	Lap Tm	Diff	Time of Day	Lap	Lap Tm	Diff	Time of Da
(84) Chris S	MITH										
1			16:18:24.191								
2	1:09.898	+0.370	16:19:34.089								
3	1:10.206	+0.678	16:20:44.295								
4	1:09.528		16:21:53.823								
5	1:11.433	+1.905	16:23:05.256								
(11) Robert	TINTO										
1			16:18:27.473								
2	1:11.637	+0.943	16:19:39.110								
3	1:10.694		16:20:49.804								
4	1:11.790	+1.096	16:22:01.594								
5	1:10.725	+0.031	16:23:12.319								

Clerk of the Course

Sig:

Time: **Chief Timekeeper: Ian Sharp (SMART Timing)**

Results available at www.smart-timing.co.uk and www.speedhive.com





Lapchart

All Classes

Race 34 - Modified - A Final

Race (5 Laps) started at 16:17:18

Blyton 0.908 miles

26/03/2023 16:10



Competitors		Lap	s				
		1	2	3	4	5	
Chris SMITH (84)	1	84	84	84	84	84	-
Robert TINTO (11)	2	11	11	11	11	11	•

Clerk of the Course Orbits

Sig: Time:

Chief Timekeeper: Ian Sharp (SMART Timing)

Results available at www.smart-timing.co.uk and www.speedhive.com











Sorted on Laps

All Classes

26/03/2023 16:20

Blyton 0.908 miles

Race (5 Laps) started at 16:25:29

Race 35 - FIA Cross Car - A Final

Pos	No.	Name	Make/Model	CC	Class	Laps	Total Tm	Diff	Best Tm	In Lap	Best Speed
1	70	Will BUTLER	FIA Cross Car	600	CC	5	5:09.558		1:00.152	3	54.330
2	501	David ATTIWELL	FIA Cross Car	850	CC	5	5:14.139	4.581	1:01.631	5	53.027
3	23	Luke HOLLY	FIA Cross Car	600	CC	5	5:16.310	6.752	1:00.517	4	54.003
4	21	Paul BATSON	FIA Cross Car	600	CC	5	5:34.050	24.492	1:01.237	3	53.368

Margin of Victory Avg. Speed **Best Lap Tm Best Speed Best Lap by** 4.581 52.786 1:00.152 54.330 70 - Will BUTLER

Clerk of the Course

Sig: Time:

Chief Timekeeper: Ian Sharp (SMART Timing)

Results available at www.smart-timing.co.uk and www.speedhive.com

Printed: 27/03/2023 18:31:53



Orbits









Blyton 0.908 miles



BTRDA Clubmans Rallycross - Round 1

Race 35 - FIA Cross Car - A Final

Race (5 Laps) started at 16:25:29

....



								_				
Lap	Lap Tm	Diff	Time of Day	Lap	Lap Tm	Diff	Time of Day	ĺ	Lap	Lap Tm	Diff	Time of
(70) Will Bl	JTLER											
1			16:26:33.245									
2	1:00.692	+0.540	16:27:33.937									
3	1:00.152		16:28:34.089									
4	1:02.439	+2.287	16:29:36.528									
5	1:02.040	+1.888	16:30:38.568									
(501) David	ATTIWELL											
1			16:26:28.545									
2	1:01.777	+0.146	16:27:30.322									
3	1:03.365	+1.734	16:28:33.687									
4	1:07.831	+6.200	16:29:41.518									
5	1:01.631		16:30:43.149									
(23) Luke F	HOLLY											
1			16:26:39.023									
2	1:01.197	+0.680	16:27:40.220									
3	1:01.468	+0.951	16:28:41.688									
4	1:00.517		16:29:42.205									
5	1:03.115	+2.598	16:30:45.320									
(21) Paul B	BATSON											
1			16:26:31.278									
2	1:22.840	+21.603	16:27:54.118									
3	1:01.237		16:28:55.355									
4	1:04.304	+3.067	16:29:59.659									
5	1:03.401	+2.164	16:31:03.060									
				1								
				1								
								1				

Clerk of the Course

Sig: Time:

Chief Timekeeper: Ian Sharp (SMART Timing)

Results available at www.smart-timing.co.uk and www.speedhive.com













Lapchart


All Classes

Race 35 - FIA Cross Car - A Final

Race (5 Laps) started at 16:25:29

Blyton 0.908 miles

26/03/2023 16:20



Competitors		Lap	s			
		1	2	3	4	5
David ATTIWELL (501)	1	501	501	501	70	70
Paul BATSON (21)	2	21	70	70	501	501
Will BUTLER (70)	3	70	23	23	23	23
Luke HOLLY (23)	4	23	21	21	21	21

Clerk of the Course Orbits

Sig: Time:

Chief Timekeeper: Ian Sharp (SMART Timing)

Results available at www.smart-timing.co.uk and www.speedhive.com













BTRDA Clubmans Rallycross - Round 1

Sorted on Laps

Race 36 - Juniors - A Final - AMENDED RESULT

26/03/2023 16:30

Blyton 0.908 miles

Race (5 Laps) started at 16:33:35

Pos	No.	Name	Make/Model	CC	Class	Laps	Total Tm	Diff	Best Tm	In Lap	Best Speed
1	5	Will OVENDEN	Suzuki Swift	1328	J	3	3:29.691		1:10.614	3	46.281
2	10	Tyler McALPINE	Suzuki Swift	1300	J	3	3:36.019	6.328	1:11.418	3	45.760
3	326	Corey PADGETT	Suzuki Swift	1300	J	3	3:36.631	6.940	1:12.033	2	45.369
4	59	Holly WOOLLEY	Suzuki Swift	1300	J	3	3:39.616	9.925	1:12.314	3	45.193
5	44	Benjamin BARTLETT	Suzuki Swift	1300	J	3	3:49.310	19.619	1:15.242	3	43.434
6	8	Harvey HUTCHINSON	Suzuki Swift	1300	J	3	4:10.090	40.399	1:22.056	3	39.827
Not c	lassifie	ed (from pos 7)									
	754	Jimmy JEAKINS	Nissan Micra	1400	J	3	3:37.379	7.688	1:10.901	3	46.094

Announcements

RED FLag after Leader completed 4 Laps - Result declared at 3 Laps Car No.754 - Not classified - Not moving under own power at time of Red Flag AMENDED RESULT 17:32 - Car No.326 - 1 second time penalty applied Q12.21.4

 Margin of Victory
 Avg. Speed
 Best Lap Tm
 Best Speed
 Best Lap by

 6.328
 46.756
 1:10.614
 46.281
 5 - Will OVENDEN

Clerk of the Course

Sig: Time:

Chief Timekeeper: Ian Sharp (SMART Timing)

Results available at www.smart-timing.co.uk and www.speedhive.com













BTRDA Clubmans Rallycross - Round 1

Race 36 - Juniors - A Final - AMENDED RESULT

Blyton 0.908 miles



Lap	Lap Tm	Diff	Time of Day	Lap	Lap Tm	Diff	Time of Day	Lap	Lap Tm	Diff	Time of Day
(5) Will OV	ENDEN										
1			16:34:43.861								
2	1:10.656	+0.042	16:35:54.517								
3	1:10.614		16:37:05.131								
(10) Tyler N	McALPINE										
1			16:34:47.353								
2	1:12.688	+1.270	16:36:00.041								
3	1:11.418		16:37:11.459								
(326) Core	y PADGETT										
1			16:34:46.969								
2	1:12.033		16:35:59.002								
3	1:12.069	+0.036	16:37:11.071								
(59) Holly \	WOOLLEY										
1			16:34:47.809								
2	1:14.933	+2.619	16:36:02.742								
3	1:12.314		16:37:15.056								
(44) Benjar	min BARTLETT										
1			16:34:50.984								
2	1:18.524	+3.282	16:36:09.508								
3	1:15.242		16:37:24.750								
(8) Harvey	HUTCHINSON										
1			16:34:58.926								
2	1:24.548	+2.492	16:36:23.474								
3	1:22.056		16:37:45.530								
(754) Jimm	ny JEAKINS										
1	•		16:34:48.837								
2	1:13.081	+2.180	16:36:01.918								
3	1:10.901		16:37:12.819								

Clerk of the Course

Sig: Time:

Chief Timekeeper: Ian Sharp (SMART Timing)

Results available at www.smart-timing.co.uk and www.speedhive.com











26/03/2023 16:30



BTRDA Clubmans Rallycross - Round 1

Lapchart

All Classes Blyton 0.908 miles

Race 36 - Juniors - A Final - AMENDED RESULT

Race (5 Laps) started at 16:33:35

Competitors		Lap	s	
		1	2	3
Will OVENDEN (5)	1	5	5	5
Corey PADGETT (326)	2	326	326	326
Tyler McALPINE (10)	3	10	10	10
Holly WOOLLEY (59)	4	59	754	754
Jimmy JEAKINS (754)	5	754	59	59
Benjamin BARTLETT (44)	6	44	44	44
Harvey HUTCHINSON (8)	7	8	8	8

Clerk of the Course Orbit

Sig: Time:

Chief Timekeeper: Ian Sharp (SMART Timing)

Results available at www.smart-timing.co.uk and www.speedhive.com











Sorted on Laps

All Classes Blyton 0.908 miles

Race 37 - BMW Mini - A Final - AMENDED RESULT 26/03/2023 16:40

Race (5 Laps) started at 16:47:13

Pos	No.	Name	Make/Model	CC	Class	Laps	Total Tm	Diff	Best Tm	In Lap	Best Speed
1	7	Charlie MORONEY	BMW Mini Cooper R53	1600S	BM	5	5:26.591		1:05.451	2	49.932
2	4	David ELLIS	BMW Mini Cooper R53	1600S	BM	5	5:27.418	0.827	1:05.419	2	49.956
3	614	Abbie McGUINNESS	BMW Mini Cooper R53	1600S	BM	5	5:27.725	1.134	1:04.821	4	50.417
4	77	Ben SAYER	BMW Mini Cooper R53	1600S	BM	5	5:32.083	5.492	1:04.831	3	50.409
5	144	Leigh-Anne SEDGEWICK	BMW Mini Cooper R53	1600S	BM	5	5:34.917	8.326	1:06.140	3	49.412
6	744	Alan LAIDLER	BMW Mini Cooper R53	1600S	BM	5	5:44.368	17.777	1:06.869	4	48.873
7	112	Harvey HARMAN	BMW Mini Cooper R53	1600S	BM	5	5:47.408	20.817	1:06.017	4	49.504
Not c	lassifie	ed									
DNF	55	Michael AMLIN	BMW Mini Cooper R53	1600S	BM	3	3:52.666	DNF	1:16.301	2	42.831

Announcements

Car No.77 - Racetime includes 5 second time penalty - Gaining unfair advantage AMENDED RESULT 17:40 - Car No.744 - Racetime includes 5 second time penalty - C1.1.5

Margin of Victory Avg. Speed Best Lap Tm Best Speed Best Lap by

0.827 50.033 1:04.821 50.417 614 - Abbie McGUINNESS

Clerk of the Course

Sig: Time:

Chief Timekeeper: Ian Sharp (SMART Timing)

Results available at www.smart-timing.co.uk and www.speedhive.com













BTRDA Clubmans Rallycross - Round 1

Race 37 - BMW Mini - A Final - AMENDED RESULT

26/03/2023 16:40

Blyton 0.908 miles



Time of Day

Race (5 Laps) started at 16:47:13

Lap	Lap Tm	Diff	Time of Day	Lap	Lap Tm	Diff	Time of Day		Lap	Lap
	MORONEY									
1			16:48:16.774							
2	1:05.451		16:49:22.225							
3	1:05.656	+0.205	16:50:27.881							
4	1:05.560	+0.109	16:51:33.441							
5	1:06.903	+1.452	16:52:40.344							
(4) David E	LLIS		16:48:17.742							
2	1:05.419		16:49:23.161							
3	1:06.294	+0.875	16:50:29.455							
4	1:05.686	+0.267	16:51:35.141							
5	1:06.030	+0.611	16:52:41.171							
3	1.00.030	10.011	10.32.41.171							
(614) Abbie	McGUINNESS		16:48:18.967							
2	1:06.005	+1.184	16:49:24.972							
3	1:06.003	+1.182	16:50:30.975							
4	1:04.821		16:51:35.796							
5	1:05.682	+0.861	16:52:41.478							
(77) Ben S	AYER									
1			16:48:18.211							
2	1:05.413	+0.582	16:49:23.624							
3	1:04.831		16:50:28.455							
4	1:05.558	+0.727	16:51:34.013							
5	1:06.823	+1.992	16:52:40.836							
	-Anne SEDGEWI	CK								
1	4 00 500	. 0 000	16:48:19.850							
2	1:06.503	+0.363	16:49:26.353							
3	1:06.140	. 0. 070	16:50:32.493							
4 5	1:08.216	+2.076	16:51:40.709							
5	1:07.961	+1.821	16:52:48.670							
(744) Alan	LAIDLER		16:48:23.489							
2	1:07.097	+0.228	16:49:30.586							
3	1:07.595	+0.726	16:50:38.181							
4	1:06.869	025	16:51:45.050							
5	1:08.071	+1.202	16:52:53.121							
(112) Harve	ey HARMAN									
1			16:48:35.217							
2	1:07.473	+1.456	16:49:42.690							
3	1:06.280	+0.263	16:50:48.970							
4	1:06.017		16:51:54.987							
5	1:06.174	+0.157	16:53:01.161							
(55) Michael	el AMLIN		40.40.00.007							
1	4.40.004		16:48:33.237							
2	1:16.301	.0.500	16:49:49.538							
3	1:16.881	+0.580	16:51:06.419	Ī				I		

Clerk of the Course Orbits

Sig: Time:

Chief Timekeeper: Ian Sharp (SMART Timing)

Results available at www.smart-timing.co.uk and www.speedhive.com














Lapchart

All Classes

Race 37 - BMW Mini - A Final - AMENDED RESULT

26/03/2023 16:40

Blyton 0.908 miles



Race (5 Laps) started at 16:47:13

Competitors		Lap)S				
		1	2	3	4	5	
Charlie MORONEY (7)	1	7	7	7	7	7	
David ELLIS (4)	2	4	4	77	77	77	
Ben SAYER (77)	3	77	77	4	4	4	
Abbie McGUINNESS (614)	4	614	614	614	614	614	
Leigh-Anne SEDGEWICK (144)	5	144	144	144	144	144	
Alan LAIDLER (744)	6	744	744	744	744	744	
Michael AMLIN (55)	7	55	112	112	112	112	
Harvey HARMAN (112)	8	112	55	55	='		

Clerk of the Course

Sig: Time:

Chief Timekeeper: Ian Sharp (SMART Timing)

Results available at www.smart-timing.co.uk and www.speedhive.com












Sorted on Laps

All Classes Blyton 0.908 miles

26/03/2023 16:50



Race (5 Laps) started at 16:58:06

Race 38 - Production - A Final

Pos	No.	Name	Make/Model	CC	Class	Laps	Total Tm	Diff	Best Tm	In Lap	Best Speed
1	626	Martin PETERS	Citreon Saxo VTS	160016v	PC A	5	5:36.204		1:07.465	4	48.441
2	605	James ORTON	Peugeot 106 GTi	1600 16v	PC A	5	5:36.390	0.186	1:07.314	2	48.550
3	98	Jonny CHRISP	Citroen Saxo VTS	1600 16v	PC A	5	5:40.052	3.848	1:06.581	5	49.084
4	100	Mark HENRY	Alfa Romeo 147	1950	PC B	5	5:41.412	5.208	1:07.959	3	48.089
5	179	Mark FINCH	Renault Clio 172	2000	PC B	5	5:46.109	9.905	1:08.032	5	48.037
6	88	Daniel GRIFFITHS	Citroen C2 VTS	1600 16v	PC A	5	5:48.473	12.269	1:08.434	5	47.755
7	757	Johnathan BENNETT	Citroen Saxo VTS	1600 16v	PC A	5	5:55.308	19.104	1:10.064	2	46.644
Not c	lassifie	ed									
DNF	606	Samual NOYE	Citroen Saxo VTS	1600 16V	PC A	4	4:41.706	DNF	1:09.235	3	47.203

 Margin of Victory
 Avg. Speed
 Best Lap Tm
 Best Speed
 Best Lap by

 0.186
 48.603
 1:06.581
 49.084
 98 - Jonny CHRISP

Clerk of the Course

Sig: Time:

Chief Timekeeper: Ian Sharp (SMART Timing)

Results available at www.smart-timing.co.uk and www.speedhive.com

Printed: 27/03/2023 18:11:45

BTRDA
THE RACING
CAR SHOW












BTRDA Clubmans Rallycross - Round 1

_ ____

Race 38 - Production - A Final

Race (5 Laps) started at 16:58:06

Blyton 0.908 miles 26/03/2023 16:50



ace	(5 Laps) s	tarted a	t 16:58:06
Lap	Lap Tm	Diff	Time of Day
1arti	n PETERS		
1			16:59:12.304
2	1:07.611	+0.146	17:00:19.915
3	1:07.635	+0.170	17:01:27.550
	1:07.465		17:02:35.015
_	1:07.824	+0.359	17:03:42.839
lame	s ORTON		16:59:13.078
	4.07.044		
2	1:07.314	10.222	17:00:20.392
ļ	1:07.647	+0.333	17:01:28.039
	1:07.508	+0.194	17:02:35.547
	1:07.478	+0.164	17:03:43.025
ny	CHRISP		
			16:59:16.944
	1:08.878	+2.297	17:00:25.822
	1:06.966	+0.385	17:01:32.788
4	1:07.318	+0.737	17:02:40.106
	1:06.581		17:03:46.687
1ark	HENRY		
			16:59:14.276
2	1:08.516	+0.557	17:00:22.792
	1:07.959		17:01:30.751
1	1:08.057	+0.098	17:02:38.808
	1:09.239	+1.280	17:03:48.047
ark	FINCH		
			16:59:16.659
2	1:10.084	+2.052	17:00:26.743
	1:09.224	+1.192	17:01:35.967
4	1:08.745	+0.713	17:02:44.712
5	1:08.032		17:03:52.744
nie	GRIFFITHS		
arno			16:59:17.958
2	1:09.310	+0.876	17:00:27.268
3	1:09.084	+0.650	17:01:36.352
4	1:10.322	+1.888	17:02:46.674
	1:08.434		17:03:55.108
John	athan BENNETT		
1			16:59:20.018
2	1:10.064		17:00:30.082
3	1:10.089	+0.025	17:01:40.171
4	1:10.095	+0.031	17:02:50.266
5	1:11.677	+1.613	17:04:01.943
ımı	ual NOYE		16:59:15.817
1	1:10 516	+1.281	17:00:26.333
2 3	1:10.516	Ŧ1.201	
	1:09.235	+2 520	17:01:35.568
	1:12.773	+3.538	17:02:48.341

Clerk of the Course

Sig: Time:

Chief Timekeeper: Ian Sharp (SMART Timing)

Results available at www.smart-timing.co.uk and www.speedhive.com













Lapchart


All Classes

Race 38 - Production - A Final

Race (5 Laps) started at 16:58:06

Blyton 0.908 miles

26/03/2023 16:50



Competitors		Lap	s			
		1	2	3	4	5
Martin PETERS (626)	1	626	626	626	626	626
James ORTON (605)	2	605	605	605	605	605
Mark HENRY (100)	3	100	100	100	100	98
Samual NOYE (606)	4	606	98	98	98	100
Mark FINCH (179)	5	179	606	606	179	179
Jonny CHRISP (98)	6	98	179	179	88	88
Daniel GRIFFITHS (88)	7	88	88	88	606	757
Johnathan BENNETT (757)	8	757	757	757	757	

Clerk of the Course Orbits

Sig: Time:

Chief Timekeeper: Ian Sharp (SMART Timing)

Results available at www.smart-timing.co.uk and www.speedhive.com














Sorted on Laps

All Classes Blyton 0.908 miles

26/03/2023 17:00



Race (5 Laps) started at 17:06:17

Race 39 - Classic - A Final

Pos	No.	Name	Make/Model	CC	Class	Laps	Total Tm	Diff	Best Tm	In Lap	Best Speed
1	333	Lee WOOD	Ford Escort Mk2	2000	СВ	5	5:20.738		1:03.428	4	51.524
2	99	John CROSS	Lancia Stratos R	2800	CC	5	5:22.635	1.897	1:03.193	4	51.716
3	22	Dan SWAYLAND	Ford Escort Mk1	1600	CA	5	5:41.028	20.290	1:06.999	3	48.778
4	170	Daryl AMBROSE	Peugeot 106 XSi	1600	CA	5	5:47.312	26.574	1:08.724	5	47.554
5	43	Tony BROWES	MG Maestro	1994T	CC	5	6:11.558	50.820	1:13.400	3	44.524
6	422	Helen CROOKS	Classic Mini	1300	СА	5	6:19.663	58 925	1:15.395	2	43 346

Margin of Victory Avg. Speed Best Lap Tm Best Speed Best Lap by

1.897 50.946 1:03.193 51.716 99 - John CROSS

Clerk of the Course

Sig: Time:

Chief Timekeeper: Ian Sharp (SMART Timing)

Results available at www.smart-timing.co.uk and www.speedhive.com
















All Classes

Race 39 - Classic - A Final

Race (5 Laps) started at 17:06:17

Blyton 0.908 miles 26/03/2023 17:00



(333) Lee \(\begin{aligned} (333) Lee \\ 1 & 2 & 3 & 4 & \begin{aligned} 5 & \end{aligned} \end{aligned} \] (99) John (Lap Tm NOOD 1:06.809 1:03.555 1:03.428 1:03.642	+3.381 +0.127	Time of Day	Lap	Lap Tm	Diff	Time of Day	Lap	Lap Tm	Diff	
1 2 3 4 5 (99) John (1:06.809 1:03.555 1:03.428										
2 3 4 5 (99) John (1:03.555 1:03.428										
3 4 5 (99) John (1:03.555 1:03.428		17:00:27 252								
4 5 (99) John (1:03.428	+0.127	17:08:27.352								
5 (99) John (Ŧ0.12 <i>1</i>	17:09:30.907								
(99) John (4.02.642		17:10:34.335								
	1:03.642	+0.214	17:11:37.977								
1	CROSS										
			17:07:20.225								
2	1:06.801	+3.608	17:08:27.026								
3	1:04.580	+1.387	17:09:31.606								
4	1:03.193		17:10:34.799								
5	1:05.075	+1.882	17:11:39.874								
(22) Dan S	WAYLAND										
1			17:07:24.504								
2	1:10.068	+3.069	17:08:34.572								
3	1:06.999		17:09:41.571								
4	1:09.346	+2.347	17:10:50.917								
5	1:07.350	+0.351	17:11:58.267								
(170) Dary	AMBROSE										
1			17:07:25.110								
2	1:10.137	+1.413	17:08:35.247								
3	1:09.079	+0.355	17:09:44.326								
4	1:11.501	+2.777	17:10:55.827								
5	1:08.724		17:12:04.551								
(43) Tony E	BROWES										
1			17:07:32.181					1			
2	1:14.471	+1.071	17:08:46.652					1			
3	1:13.400		17:10:00.052								
4	1:13.684	+0.284	17:11:13.736					1			
5	1:15.061	+1.661	17:12:28.797								
(422) Helei	n CROOKS										
1			17:07:30.718								
2	1:15.395		17:08:46.113								
3	1:17.622	+2.227	17:10:03.735								
4	1:16.672	+1.277	17:11:20.407					1			
5	1:16.495	+1.100	17:12:36.902					1			

Clerk of the Course

Sig: Time:

Chief Timekeeper: Ian Sharp (SMART Timing)

Results available at www.smart-timing.co.uk and www.speedhive.com













Lapchart


All Classes

Race 39 - Classic - A Final

Race (5 Laps) started at 17:06:17

Blyton 0.908 miles

26/03/2023 17:00



Competitors		Lap	s			
		1	2	3	4	5
John CROSS (99)	1	99	99	333	333	333
Lee WOOD (333)	2	333	333	99	99	99
Dan SWAYLAND (22)	3	22	22	22	22	22
Daryl AMBROSE (170)	4	170	170	170	170	170
Helen CROOKS (422)	5	422	422	43	43	43
Tony BROWES (43)	6	43	43	422	422	422

Clerk of the Course Orbits

Sig: Time:

Chief Timekeeper: Ian Sharp (SMART Timing)

Results available at www.smart-timing.co.uk and www.speedhive.com











Sorted on Laps

All Classes Blyton 0.908 miles

26/03/2023 17:10



Pos	No.	Name	Make/Model	CC	Class	Laps	Total Tm	Diff	Best Tm	In Lap	Best Speed
1	39	Fred LING	Ford Fiesta Mk6	2400	SM C	5	5:12.331		1:02.164	2	52.572
2	62	Phil CHICKEN	Citroen C2	1600	SM A	5	5:19.800	7.469	1:03.966	2	51.091
3	184	Chris SMITH	Honda Civic Type R	2000	М	5	5:20.322	7.991	1:04.060	3	51.016
4	48	Todd CROOKS	BMW Mini Cooper S	1600T	SM C	5	5:24.991	12.660	1:04.291	4	50.833
5	414	Tony CHRISP	Vauxhall Nova	1959T	SM D	5	5:58.625	46.294	1:07.222	2	48.616
Not c	lassifie	ed									
DNF	219	Gary COOK	Ford Fiesta ST Mk6	2000	SM B	1	1:31.057	DNF		0	-

 Margin of Victory
 Avg. Speed
 Best Lap Tm
 Best Speed
 Best Lap by

 7.469
 52.318
 1:02.164
 52.572
 39 - Fred LING

Clerk of the Course

Sig: Time:

Chief Timekeeper: Ian Sharp (SMART Timing)

Results available at www.smart-timing.co.uk and www.speedhive.com

Printed: 27/03/2023 17:41:30

BTRDA
THE RACING CAR SHOW












All Classes Race 40 - Supermodified - A Final

26/03/2023 17:10



Race	(5 Laps) s	tarted a	t 17:14:35							00	10	
Lap	Lap Tm	Diff	Time of Day	Lap	Lap Tm	Diff	Time of Day		Lap	Lap Tm	Diff	Time of Day
(39) Fred L	LING											
1			17:15:37.160									
2	1:02.164		17:16:39.324									
3	1:02.744	+0.580	17:17:42.068									
4	1:02.374	+0.210	17:18:44.442									
5	1:03.294	+1.130	17:19:47.736									
(62) Phil C	HICKEN											
1			17:15:37.667									
2	1:03.966		17:16:41.633									
3	1:04.162	+0.196	17:17:45.795									
4	1:04.969	+1.003	17:18:50.764									
5	1:04.441	+0.475	17:19:55.205									
(184) Chris	SMITH											
1			17:15:38.304									
2	1:04.164	+0.104	17:16:42.468									
3	1:04.060		17:17:46.528									
4	1:04.587	+0.527	17:18:51.115									
5	1:04.612	+0.552	17:19:55.727									
(48) Todd (CROOKS											
1			17:15:39.106									
2	1:07.028	+2.737	17:16:46.134									
3	1:05.312	+1.021	17:17:51.446									
4	1:04.291		17:18:55.737									
5	1:04.659	+0.368	17:20:00.396									
(414) Tony	CHRISP											
1			17:15:42.903									
2	1:07.222		17:16:50.125									
3	1:13.441	+6.219	17:18:03.566									
4	1:15.148	+7.926	17:19:18.714									
5	1:15.316	+8.094	17:20:34.030									
(219) Gary	COOK											
1			17:16:06.462									
								1				

Clerk of the Course

Sig: Time:

Chief Timekeeper: Ian Sharp (SMART Timing)

Results available at www.smart-timing.co.uk and www.speedhive.com











Lapchart

All Classes

Race 40 - Supermodified - A Final

Race (5 Laps) started at 17:14:35

Blyton 0.908 miles

26/03/2023 17:10



Competitors	Laps							
		1	2	3	4	5		
Fred LING (39)	1	39	39	39	39	39		
Phil CHICKEN (62)	2	62	62	62	62	62		
Chris SMITH (184)	3	184	184	184	184	184		
Todd CROOKS (48)	4	48	48	48	48	48		
Tony CHRISP (414)	5	414	414	414	414	414		
Gary COOK (219)	6	219						

Clerk of the Course Orbits

Sig: Time:

Chief Timekeeper: Ian Sharp (SMART Timing)

Results available at www.smart-timing.co.uk and www.speedhive.com

