### **BTRDA Rallycross Championship**

# **Round 1 – Blyton Park**

17th March 2024



















Telephone: 01896 - 752447



# S.M.A.R.T Scottish Motorsports Automatic Race Timing

Ravenslea, Melrose Road, Galashiels, TD1 2AT





Sorted on Laps

All Classes

Race 1 - Modified 4x4 - Heat 1

Race (4 Laps) started at 10:24:06

**Blyton 0.908 miles** 

17/03/2024 10:30



Pos	No.	Name	Make/Model	CC	Class (Laps	Total Tm	Diff	Best Tm	In Lap	2nd Best
1	15	Max LANGMAID	BMW Mini All4	1600T	M4 B <b>4</b>	4:22.979		1:05.833	3	1:06.247
2	888	Tomasz RAMANUASKAS	Mitsubishi Lancer Evo	2000T	M4 A <b>4</b>	4:28.510	5.531	1:05.711	3	1:05.949

### **Announcements**

Car No.888 - Racetime includes 5 second Jump Start penalty

**Clerk of the Course** 

Sig: Time:

**Chief Timekeeper: Ian Sharp (SMART Timing)** 

Results available at www.smart-timing.co.uk and www.speedhive.com










**All Classes** 

Blyton 0.908 miles



Race 1	L - Modifie	ed 4x4 -	Heat 1				17/0	3/2024 10:3	0	66	٧.
Race (	(4 Laps) st	arted a	t 10:24:06						<b></b>		
Lap	Lap Tm	Diff	Time of Day	Lap	Lap Tm	Diff	Time of Day	Lap	Lap Tm	Diff	Time of Day
(15) Max LA	ANGMAID		10:25:10.561								
3	1:06.247 1:05.833	+0.414	10:26:16.808 10:27:22.641								
(888) Tomas	1:06.973 sz RAMANUASKA	+1.140	10:28:29.614								
1 2	1:05.949	+0.238	10:25:12.000 10:26:17.949								
3 4	1:05.711 1:06.485	+0.774	10:27:23.660 10:28:30.145								

**Clerk of the Course** 

Sig: Time:

**Chief Timekeeper: Ian Sharp (SMART Timing)** 

Results available at www.smart-timing.co.uk and www.speedhive.com









Lapchart


**All Classes** 

Race 1 - Modified 4x4 - Heat 1

Race (4 Laps) started at 10:24:06

**Blyton 0.908 miles** 

17/03/2024 10:30



Competitors

Max LANGMAID (15)

Laps

Tomasz RAMANUASKAS (888)

15 15 15 2 888 888 888 888

**Clerk of the Course** 

Sig: Time:

**Chief Timekeeper: Ian Sharp (SMART Timing)** 

Results available at www.smart-timing.co.uk and www.speedhive.com







Sorted on Laps

All Classes

Race 2 - Supermodified - Heat 1a

Race (4 Laps) started at 10:31:20

Blyton 0.908 miles

17/03/2024 10:37



Pos	No.	Name	Make/Model	CC	Class (Laps	Total Tm	Diff	Best Tm	In Lap	2nd Best
1	48	Todd CROOKS	BMW Mini Cooper S	1600T	SM C <b>4</b>	4:30.596	·	1:06.413	4	1:06.771
2	219	Gary COOK	Ford Fiesta ST Mk6	2000	SM B <b>4</b>	4:40.309	9.713	1:07.715	3	1:08.128
3	93	David BELL	BMW Mini Cooper R5	1600S	SM B <b>4</b>	4:58.400	27.804	1:10.503	4	1:10.814
4	2	Richard MOORE	Mercedes SLK V8	4000	SM C 4	5:12.691	42.095	1:13.274	4	1:15.088
1										

**Clerk of the Course** 

Sig: Time:

**Chief Timekeeper: Ian Sharp (SMART Timing)** 

Results available at www.smart-timing.co.uk and www.speedhive.com







Race 2 - Supermodified - Heat 1a

**All Classes** 

2 - Supermounieu - neat 1a

Race (4 Laps) started at 10:31:20

Blyton 0.908 miles 17/03/2024 10:37



Lap	Lap Tm	Diff	Time of Day	Lap	Lap Tm	Diff	Time of Day	Lap	Lap Tm	Diff	Time of Day
(48) Todd C	CROOKS										
1			10:32:30.810								
2	1:07.161	+0.748	10:33:37.971								
3	1:06.771	+0.358	10:34:44.742								
4	1:06.413		10:35:51.155								
(219) Gary	соок										
1			10:32:33.460								
2	1:11.565	+3.850	10:33:45.025								
3	1:07.715		10:34:52.740								
4	1:08.128	+0.413	10:36:00.868								
(93) David	BELL										
1			10:32:32.954								
2	1:24.688	+14.185	10:33:57.642								
3	1:10.814	+0.311	10:35:08.456								
4	1:10.503		10:36:18.959								
(2) Richard	I MOORE										
1			10:32:32.608								
2	1:32.280	+19.006	10:34:04.888								
3	1:15.088	+1.814	10:35:19.976								
4	1:13.274		10:36:33.250								

**Clerk of the Course** 

Sig: Time:

**Chief Timekeeper: Ian Sharp (SMART Timing)** 

Results available at www.smart-timing.co.uk and www.speedhive.com







Lapchart


All Classes

Race 2 - Supermodified - Heat 1a

Race (4 Laps) started at 10:31:20

Blyton 0.908 miles

17/03/2024 10:37



Competitors		Lap	s		
		1	2	3	4
Todd CROOKS (48)	1	48	48	48	48
Richard MOORE (2)	2	2	219	219	219
David BELL (93)	3	93	93	93	93
Gary COOK (219)	4	219	2	2	2

**Clerk of the Course** 

Sig: Time:

**Chief Timekeeper: Ian Sharp (SMART Timing)** 

Results available at www.smart-timing.co.uk and www.speedhive.com







Sorted on Laps

All Classes

Race 3 - Supermodified - Heat 1b

Race (4 Laps) started at 10:38:15

Blyton 0.908 miles 17/03/2024 10:44



Pos	No.	Name	Make/Model	СС	Class (Laps	Total Tm	Diff	Best Tm	In Lap	2nd Best
1	62	Phil CHICKEN	Citroen C2 S1600	1600	SM A <b>4</b>	4:27.106	_	1:06.460	3	1:06.933
2	326	Corey PADGETT	Citroen C2 S1600	1600	SM A <b>4</b>	4:28.275	1.169	1:06.605	3	1:06.970
3	546	Cameron WHITLEY	VW Polo	1900T	SM B <b>4</b>	4:40.435	13.329	1:08.036	2	1:09.413
4	98	Jonny CHRISP	Citroen Saxo VTS	1600	SM A <b>4</b>	4:44.614	17.508	1:10.288	2	1:10.946
5	79	Steven RATTUE	MG ZR Turbo	1800T	SM C <b>4</b>	5:04.381	37.275	1:16.281	2	1:16.862

### **Announcements**

Car No.326 - Warning for two whels off

**Clerk of the Course** 

Sig: Time:

**Chief Timekeeper: Ian Sharp (SMART Timing)** 

Results available at www.smart-timing.co.uk and www.speedhive.com








Race 3 - Supermodified - Heat 1b

**All Classes** 

Race (4 Laps) started at 10:38:15

Blyton 0.908 miles 17/03/2024 10:44



Lap	Lap Tm	Diff	Time of Day	Lap	Lap Tm	Diff	Time of Day	-	.ар	Lap Tm	Diff	Time of Day
(62) Phil Cl	HICKEN											
1			10:39:21.455									
2	1:07.420	+0.960	10:40:28.875									
3	1:06.460		10:41:35.335									
4	1:06.933	+0.473	10:42:42.268									
(326) Corey	y PADGETT											
1			10:39:22.257									
2	1:06.970	+0.365	10:40:29.227									
3	1:06.605		10:41:35.832									
4	1:07.605	+1.000	10:42:43.437									
(546) Came	eron WHITLEY											
1			10:39:28.249									
2	1:08.036		10:40:36.285									
3	1:09.899	+1.863	10:41:46.184									
4	1:09.413	+1.377	10:42:55.597									
(98) Jonny	CHRISP											
1			10:39:25.521									
2	1:10.288		10:40:35.809									
3	1:13.021	+2.733	10:41:48.830									
4	1:10.946	+0.658	10:42:59.776									
(79) Steven	n RATTUE											
1			10:39:28.834									
2	1:16.281		10:40:45.115									
3	1:16.862	+0.581	10:42:01.977									
4	1:17.566	+1.285	10:43:19.543									

**Clerk of the Course** 

Sig: Time:

**Chief Timekeeper: Ian Sharp (SMART Timing)** 

Results available at www.smart-timing.co.uk and www.speedhive.com







Lapchart


All Classes

Race 3 - Supermodified - Heat 1b

Race (4 Laps) started at 10:38:15

Blyton 0.908 miles

17/03/2024 10:44



Competitors		Laps					
		1	2	3	4		
Phil CHICKEN (62)	1	62	62	62	62		
Corey PADGETT (326)	2	326	326	326	326		
Jonny CHRISP (98)	3	98	98	546	546		
Cameron WHITLEY (546)	4	546	546	98	98		
Steven RATTUE (79)	5	79	79	79	79		

**Clerk of the Course** 

Sig: Time:

**Chief Timekeeper: Ian Sharp (SMART Timing)** 

Results available at www.smart-timing.co.uk and www.speedhive.com








**All Classes** 

**Supermodified - Heat 1** 



Pos	No.	Name	Make/Model	CC	Class Laps	Total Tm	Diff
1	62	Phil CHICKEN	Citroen C2 S1600	1600	SM A <b>4</b>	4:27.106	
2	326	Corey PADGETT	Citroen C2 S1600	1600	SM A <b>4</b>	4:28.275	1.169
3	48	Todd CROOKS	BMW Mini Cooper S	1600T	SM C <b>4</b>	4:30.596	3.490
4	219	Gary COOK	Ford Fiesta ST Mk6	2000	SM B <b>4</b>	4:40.309	13.203
5	546	Cameron WHITLEY	VW Polo	1900T	SM B <b>4</b>	4:40.435	13.329
6	98	Jonny CHRISP	Citroen Saxo VTS	1600	SM A <b>4</b>	4:44.614	17.508
7	93	David BELL	BMW Mini Cooper R53	1600S	SM B <b>4</b>	4:58.400	31.294
8	79	Steven RATTUE	MG ZR Turbo	1800T	SM C 4	5:04.381	37.275
9	2	Richard MOORE	Mercedes SLK V8	4000	SM C <b>4</b>	5:12.691	45.585

**Announcements**Car No.326 - Warning for two wheels off

**Clerk of the Course** 

Sig: Time:

**Chief Timekeeper: Ian Sharp (SMART Timing)** 

Results available at www.smart-timing.co.uk and www.speedhive.com








**Sorted on Laps** 

**All Classes** 

Race 4 - BMW Mini - Heat 1

Race (4 Laps) started at 10:45:51

17/03/2024 10:51



Pos	No.	Name	Make/Model	CC	Class	Laps	Total Tm	Diff	Best Tm	In Lap	2nd Best
1	77	Ben SAYER	BMW Mini Cooper R53	1600S	ВМ	4	4:25.314		1:06.444	4	1:06.813
2	611	Lyn LLEWELLYN	BMW Mini Cooper R53	1600S	BM	4	4:31.792	6.478	1:05.591	3	1:07.328
3	69	Harvey HARMAN	BMW Mini Cooper R53	1600S	BM	4	4:33.697	8.383	1:07.163	3	1:07.887
4	51	Wesley WICKENS	BMW Mini Cooper R53	1600S	BM	4	4:37.556	12.242	1:07.962	3	1:08.085
5	4	David ELLIS	BMW Mini Cooper R53	1600S	BM	4	4:40.252	14.938	1:07.363	4	1:08.915
6	744	Alan LAIDLER	BMW Mini Cooper R53	1600S	ВМ	4	4:48.321	23.007	1:09.845	4	1:11.423
Not c	lassifie	ed									
DNF	20	Gus GLASS	BMW Mini Cooper R53	1600S	BM	3	3:41.235	DNF	1:08.718	3	1:09.475

### **Announcements**

Car No's 69 & 744 - Noted two wheels off

**Clerk of the Course** 

Time: Sig:

**Chief Timekeeper: Ian Sharp (SMART Timing)** 

Results available at www.smart-timing.co.uk and www.speedhive.com







**All Classes** 

Race 4 - BMW Mini - Heat 1

Blyton 0.908 miles 17/03/2024 10:51



Race (	(4 Laps) s	tarted a	t 10:45:51								10	
Lap	Lap Tm	Diff	Time of Day		Lap	Lap Tm	Diff	Time of Day	Lap	Lap Tm	Diff	Time of Day
(77) Ben S	AYER											
1			10:46:56.438									
2	1:06.975	+0.531	10:48:03.413									
3	1:06.813	+0.369	10:49:10.226									
4	1:06.444		10:50:16.670									
(611) Lyn L	LEWELLYN											
1			10:47:02.104									
2	1:08.125	+2.534	10:48:10.229									
3	1:05.591		10:49:15.820									
4	1:07.328	+1.737	10:50:23.148									
(69) Harve	y HARMAN											
1			10:46:58.502									
2	1:07.887	+0.724	10:48:06.389									
3	1:07.163		10:49:13.552									
4	1:11.501	+4.338	10:50:25.053									
(51) Wesle	y WICKENS											
1			10:47:04.517									
2	1:08.348	+0.386	10:48:12.865									
3	1:07.962		10:49:20.827									
4	1:08.085	+0.123	10:50:28.912									
(4) David E	ELLIS											
1			10:47:03.991									
2	1:11.339	+3.976	10:48:15.330									
3	1:08.915	+1.552	10:49:24.245									
4	1:07.363		10:50:31.608									
(744) Alan	LAIDLER											
1			10:47:06.673									
2	1:11.736	+1.891	10:48:18.409									
3	1:11.423	+1.578	10:49:29.832									
4	1:09.845		10:50:39.677									
(20) Gus G	SLASS											
1			10:47:14.398									
2	1:09.475	+0.757	10:48:23.873									
3	1:08.718		10:49:32.591									
				ı								

**Clerk of the Course** 

Sig: Time:

**Chief Timekeeper: Ian Sharp (SMART Timing)** 

Results available at www.smart-timing.co.uk and www.speedhive.com







Lapchart


**All Classes** 

Race 4 - BMW Mini - Heat 1

Race (4 Laps) started at 10:45:51

Blyton 0.908 miles

17/03/2024 10:51



Competitors		Lap	s		
		1	2	3	4
Ben SAYER (77)	1	77	77	77	77
Harvey HARMAN (69)	2	69	69	69	611
Lyn LLEWELLYN (611)	3	611	611	611	69
David ELLIS (4)	4	4	51	51	51
Wesley WICKENS (51)	5	51	4	4	4
Alan LAIDLER (744)	6	744	744	744	744
Gus GLASS (20)	7	20	20	20	-

**Clerk of the Course** 

Sig: Time:

**Chief Timekeeper: Ian Sharp (SMART Timing)** 

Results available at www.smart-timing.co.uk and www.speedhive.com







**Sorted on Laps** 

**All Classes** 

Race 5 - FIA Cross Car - Heat 1a

Race (4 Laps) started at 10:52:41

**Blyton 0.908 miles** 17/03/2024 10:58

No.	Name	Make/Model	CC	Class	Laps	Total Tm	Diff	Best Tm	In Lap	2nd Best
581	David KANE	FIA MV Racing	600	CC	4	4:11.557		1:02.659	4	1:02.792
6	Jack NEWMAN	FIA Speedcar Wonder	850	CC	4	4:14.901	3.344	1:02.869	4	1:02.939
73	Max WEATHERLY	FIA LifeLive TN5	850	CC	4	4:19.978	8.421	1:04.217	4	1:05.344
47	Dom FLITNEY	FIA LifeLive TN5	850	CC	4	4:28.165	16.608	1:04.837	3	1:05.202
111	Will BUTLER	FIA YaCarCross SXC	600	CC	4	4:40.977	29.420	1:08.380	4	1:09.377
	581 6 73 47	581 David KANE 6 Jack NEWMAN 73 Max WEATHERLY 47 Dom FLITNEY	581 David KANE 6 Jack NEWMAN 73 Max WEATHERLY 47 Dom FLITNEY FIA LifeLive TN5 FIA LifeLive TN5	581David KANEFIA MV Racing6006Jack NEWMANFIA Speedcar Wonder85073Max WEATHERLYFIA LifeLive TN585047Dom FLITNEYFIA LifeLive TN5850	581David KANEFIA MV Racing600CC6Jack NEWMANFIA Speedcar Wonder850CC73Max WEATHERLYFIA LifeLive TN5850CC47Dom FLITNEYFIA LifeLive TN5850CC	581David KANEFIA MV Racing600CC46Jack NEWMANFIA Speedcar Wonder850CC473Max WEATHERLYFIA LifeLive TN5850CC447Dom FLITNEYFIA LifeLive TN5850CC4	581         David KANE         FIA MV Racing         600         CC         4         4:11.557           6         Jack NEWMAN         FIA Speedcar Wonder         850         CC         4         4:14.901           73         Max WEATHERLY         FIA LifeLive TN5         850         CC         4         4:19.978           47         Dom FLITNEY         FIA LifeLive TN5         850         CC         4         4:28.165	581         David KANE         FIA MV Racing         600         CC         4         4:11.557           6         Jack NEWMAN         FIA Speedcar Wonder         850         CC         4         4:14.901         3.344           73         Max WEATHERLY         FIA LifeLive TN5         850         CC         4         4:19.978         8.421           47         Dom FLITNEY         FIA LifeLive TN5         850         CC         4         4:28.165         16.608	581         David KANE         FIA MV Racing         600         CC         4         4:11.557         1:02.659           6         Jack NEWMAN         FIA Speedcar Wonder         850         CC         4         4:14.901         3.344         1:02.869           73         Max WEATHERLY         FIA LifeLive TN5         850         CC         4         4:19.978         8.421         1:04.217           47         Dom FLITNEY         FIA LifeLive TN5         850         CC         4         4:28.165         16.608         1:04.837	581         David KANE         FIA MV Racing         600         CC         4         4:11.557         1:02.659         4           6         Jack NEWMAN         FIA Speedcar Wonder         850         CC         4         4:14.901         3.344         1:02.869         4           73         Max WEATHERLY         FIA LifeLive TN5         850         CC         4         4:19.978         8.421         1:04.217         4           47         Dom FLITNEY         FIA LifeLive TN5         850         CC         4         4:28.165         16.608         1:04.837         3

Car No.47 - Racetime includes 5 second Jump Start penalty Car No's 47 & 111 - Noted two wheels off

**Clerk of the Course** 

Sig: Time:

**Chief Timekeeper: Ian Sharp (SMART Timing)** 

Results available at www.smart-timing.co.uk and www.speedhive.com








**All Classes** 

Race 5 - FIA Cross Car - Heat 1a

Race (4 Laps) started at 10:52:41

Blyton 0.908 miles 17/03/2024 10:58



itace (	T Laps) s	itai teu a	10.52.71								
Lap	Lap Tm	Diff	Time of Day	Lap	Lap Tm	Diff	Time of Day	Lap	Lap Tm	Diff	Т
(581) David	IKANE										
1	TOTAL		10:53:44.580								
2	1:02.792	+0.133	10:54:47.372								
3	1:03.036	+0.377	10:55:50.408								
4	1:02.659	70.077	10:56:53.067								
(6) Jack NE	-WMAN										
1			10:53:44.963								
2	1:05.640	+2.771	10:54:50.603								
3	1:02.939	+0.070	10:55:53.542								
4	1:02.869		10:56:56.411								
(73) Max W	/EATHERLY										
1			10:53:46.288								
2	1:05.344	+1.127	10:54:51.632								
3	1:05.639	+1.422	10:55:57.271								
4	1:04.217		10:57:01.488								
(47) Dom F	LITNEY										
1			10:53:47.364								
2	1:07.272	+2.435	10:54:54.636								
3	1:04.837		10:55:59.473								
4	1:05.202	+0.365	10:57:04.675								
(111) Will B	UTLER										
1			10:53:45.884								
2	1:18.846	+10.466	10:55:04.730								
3	1:09.377	+0.997	10:56:14.107								
4	1:08.380		10:57:22.487								

**Clerk of the Course** 

Sig: Time:

**Chief Timekeeper: Ian Sharp (SMART Timing)** 

Results available at www.smart-timing.co.uk and www.speedhive.com







Lapchart


All Classes

Race 5 - FIA Cross Car - Heat 1a

Race (4 Laps) started at 10:52:41

Blyton 0.908 miles

17/03/2024 10:58



Competitors		Lap	s		
		1	2	3	4
David KANE (581)	1	581	581	581	581
Jack NEWMAN (6)	2	6	6	6	6
Will BUTLER (111)	3	111	73	73	73
Max WEATHERLY (73)	4	73	47	47	47
Dom FLITNEY (47)	5	47	111	111	111

**Clerk of the Course** 

Sig: Time:

**Chief Timekeeper: Ian Sharp (SMART Timing)** 

Results available at www.smart-timing.co.uk and www.speedhive.com







Sorted on Laps

All Classes Blyton 0.908 miles

Race 6 - FIA Cross Car - Heat 1b 17/03/2024 11:05

Race (4 Laps) started at 11:00:25

Pos	No.	Name	Make/Model	CC	Class	Laps	Total Tm	Diff	Best Tm	In Lap	2nd Best
1	721	Gareth GREER	FIA Speedcar Wonder	850	CC	4	4:13.286		1:02.820	4	1:04.210
2	55	Richard REES	FIA Mygale	850	CC	4	4:13.829	0.543	1:02.372	4	1:04.396
3	29	Liam McMULLAN	FIA Speedcar Wonder	850	CC	4	4:21.777	8.491	1:03.620	4	1:04.403
4	424	Ethan ROUSE	FIA LifeLive TN11	850	CC	4	4:24.207	10.921	1:05.743	2	1:06.427
5	32	Stephen BURKE	FIA YaCarCross SXC	600	CC	4	4:25.676	12.390	1:06.218	3	1:06.245
6	56	Ansko PITKANEN	FIA LifeLive TN5	850	CC	4	4:39.756	26.470	1:09.923	3	1:10.053

### **Announcements**

Car No's 29, 32 & 424 - Noted two wheels off

**Clerk of the Course** 

Sig: Time:

**Chief Timekeeper: Ian Sharp (SMART Timing)** 

Results available at www.smart-timing.co.uk and www.speedhive.com








**All Classes** 

Race 6 - FIA Cross Car - Heat 1b

Race (4 Laps) started at 11:00:25

Blyton 0.908 miles 17/03/2024 11:05



Lap	Lap Tm	Diff	Time of Day	Lap	Lap Tm	Diff	Time of Day	Ì	Lap	Lap Tm
Gare	th GREER									
1			11:01:27.263							
2	1:04.210	+1.390	11:02:31.473							
3	1:04.261	+1.441	11:03:35.734							
4	1:02.820		11:04:38.554							
Richar	d REES									
1			11:01:27.718							
2	1:04.396	+2.024	11:02:32.114							
3	1:04.611	+2.239	11:03:36.725							
4	1:02.372		11:04:39.097							
) Liam N	/IcMULLAN									
1			11:01:32.901							
2	1:06.121	+2.501	11:02:39.022							
3	1:04.403	+0.783	11:03:43.425							
4	1:03.620		11:04:47.045							
4) Ethai	n ROUSE									
1			11:01:26.350							
2	1:05.743		11:02:32.093							
3	1:06.427	+0.684	11:03:38.520							
4	1:10.955	+5.212	11:04:49.475							
Stephe	en BURKE									
1	-		11:01:31.379							
2	1:07.102	+0.884	11:02:38.481							
3	1:06.218		11:03:44.699							
4	1:06.245	+0.027	11:04:50.944							
) Ansko	PITKANEN									
1			11:01:34.455							
	1:10.053	+0.130	11:02:44.508							
2										
2	1:09.923		11:03:54.431							

**Clerk of the Course** 

Sig: Time:

**Chief Timekeeper: Ian Sharp (SMART Timing)** 

Results available at www.smart-timing.co.uk and www.speedhive.com







Lapchart

All Classes

Race 6 - FIA Cross Car - Heat 1b

Race (4 Laps) started at 11:00:25

Blyton 0.908 miles

17/03/2024 11:05



Competitors		Lap	s		
		1	2	3	4
Ethan ROUSE (424)	1	424	721	721	721
Gareth GREER (721)	2	721	424	55	55
Richard REES (55)	3	55	55	424	29
Stephen BURKE (32)	4	32	32	29	424
Liam McMULLAN (29)	5	29	29	32	32
Ansko PITKANEN (56)	6	56	56	56	56

**Clerk of the Course** 

Sig: Time:

**Chief Timekeeper: Ian Sharp (SMART Timing)** 

Results available at www.smart-timing.co.uk and www.speedhive.com








All Classes

FIA Cross Car - Heat 1



Pos	No.	Name	Make/Model	СС	Class Laps	Total Tm	Diff
1	581	David KANE	FIA MV Racing	600	CC <b>4</b>	4:11.557	
2	721	Gareth GREER	FIA Speedcar Wonder	850	CC <b>4</b>	4:13.286	1.729
3	55	Richard REES	FIA Mygale	850	CC <b>4</b>	4:13.829	2.272
4	6	Jack NEWMAN	FIA Speedcar Wonder	850	CC <b>4</b>	4:14.901	3.344
5	73	Max WEATHERLY	FIA LifeLive TN5	850	CC <b>4</b>	4:19.978	8.421
6	29	Liam McMULLAN	FIA Speedcar Wonder	850	CC <b>4</b>	4:21.777	10.220
7	424	Ethan ROUSE	FIA LifeLive TN11	850	CC <b>4</b>	4:24.207	12.650
8	32	Stephen BURKE	FIA YaCarCross SXC	600	CC <b>4</b>	4:25.676	14.119
9	47	Dom FLITNEY	FIA LifeLive TN5	850	CC <b>4</b>	4:28.165	16.608
10	56	Ansko PITKANEN	FIA LifeLive TN5	850	CC <b>4</b>	4:39.756	28.199
11	111	Will BUTLER	FIA YaCarCross SXC	600	CC <b>4</b>	4:40.977	29.420

### **Announcements**

Car No's 29, 32, 47, 111 & 424 - Noted for two wheels off

**Clerk of the Course** 

Sig: Time:

**Chief Timekeeper: Ian Sharp (SMART Timing)** 

Results available at www.smart-timing.co.uk and www.speedhive.com









Sorted on Laps

All Classes

Race 7 - Production - Heat 1

Blyton 0.908 miles 17/03/2024 11:12

Race (4 Laps) started at 11:07:04

	-			$\overline{}$	-	-					
Pos	No.	Name	Make/Model	СС	Class	Laps	Total Tm	Diff	Best Tm	In Lap	2nd Best
1	626	Martin PETERS	Citreon Saxo VTS	1600 1	PC A	4	4:37.633		1:09.816	2	1:09.952
2	100	Mark HENRY	Alfa Romeo 147	2000	PC B	4	4:39.388	1.755	1:09.826	3	1:10.198
3	218	Alex FLETCHER	Honda Civic Type R	2000	PC B	4	4:44.673	7.040	1:10.602	3	1:10.893
4	88	Daniel GRIFFITHS	Citroen C2 VTS	1600 1	PC A	4	5:10.819	33.186	1:12.686	3	1:16.269

**Clerk of the Course** 

Sig: Time:

**Chief Timekeeper: Ian Sharp (SMART Timing)** 

Results available at www.smart-timing.co.uk and www.speedhive.com










**All Classes** 

Race 7 - Production - Heat 1

Race (4 Laps) started at 11:07:04

Blyton 0.908 miles



	upo, c										
p	Lap Tm	Diff	Time of Day	Lap	Lap Tm	Diff	Time of Day	Lap	Lap Tm	Diff	Time
Martin	n PETERS										
1			11:08:12.229								
2	1:09.816		11:09:22.045								
3	1:09.969	+0.153	11:10:32.014								
4	1:09.952	+0.136	11:11:41.966								
00) Mark I	HENRY										
1			11:08:13.445								
2	1:10.198	+0.372	11:09:23.643								
3	1:09.826		11:10:33.469								
4	1:10.252	+0.426	11:11:43.721								
218) Alex F	LETCHER										
1			11:08:15.966								
2	1:11.545	+0.943	11:09:27.511								
3	1:10.602		11:10:38.113								
4	1:10.893	+0.291	11:11:49.006								
88) Daniel	GRIFFITHS										
1			11:08:17.478								
2	1:28.719	+16.033	11:09:46.197								
			11:10:58.883								
3	1:12.686		11.10.36.663								

**Clerk of the Course** 

Sig: Time:

**Chief Timekeeper: Ian Sharp (SMART Timing)** 

Results available at www.smart-timing.co.uk and www.speedhive.com









Lapchart


**All Classes** 

Race 7 - Production - Heat 1

Race (4 Laps) started at 11:07:04

Blyton 0.908 miles

17/03/2024 11:12



Competitors		Lap	s		
		1	2	3	4
Martin PETERS (626)	1	626	626	626	626
Mark HENRY (100)	2	100	100	100	100
Alex FLETCHER (218)	3	218	218	218	218
Daniel GRIFFITHS (88)	4	88	88	88	88

**Clerk of the Course** 

Sig: Time:

**Chief Timekeeper: Ian Sharp (SMART Timing)** 

Results available at www.smart-timing.co.uk and www.speedhive.com







**Sorted on Laps** 

**All Classes** 

Race 8 - Classic - Heat 1

Race (4 Laps) started at 11:13:56

Blyton 0.	.908 miles					
17/03/2	024 11:19	ч				
		П				

Pos	No.	Name	Make/Model	CC	Class	Laps	Total Tm	Diff	Best Tm	In Lap	2nd Best
1	12	Marc JONES	Toyota MR2	2000T	СС	4	4:33.536		1:08.387	2	1:09.319
2	91	Allan TAPSCOTT	Ford Escort Mk2	2000	СВ	4	4:34.872	1.336	1:08.465	2	1:09.258
3	22	Dan SWAYLAND	Ford Escort Mk1	1600	CA	4	4:51.865	18.329	1:12.111	2	1:12.757
4	24	Thomas EDMUNDS	Vauxhall Corsa B	1600	СВ	4	4:53.728	20.192	1:11.840	3	1:12.799
5	422	Helen CROOKS	Classic Mini	1275	C A	4	5:30.207	56.671	1:16.339	2	1:18.946
Not cl	lassifie	ed									
DNF	183	Jamie McBAIN	Peugeot 205 GTi	2000	СВ	1	1:06.543	DNF		0	

**Clerk of the Course** 

Sig: Time:

**Chief Timekeeper: Ian Sharp (SMART Timing)** 

Results available at www.smart-timing.co.uk and www.speedhive.com








All Classes

Race 8 - Classic - Heat 1

Race (4 Laps) started at 11:13:56

Blyton 0.908 miles 17/03/2024 11:19



Lap	Lap Tm	Diff	Time of Day	Lap	Lap Tm	Diff	Time of Day	Lap	Lap Tm	Diff	Time of Day
(12) Marc 3	JONES										
1			11:15:01.339								
2	1:08.387		11:16:09.726								
3	1:10.974	+2.587	11:17:20.700								
4	1:09.319	+0.932	11:18:30.019								
(91) Allan T	TAPSCOTT										
1			11:15:03.929								
2	1:08.465		11:16:12.394								
3	1:09.258	+0.793	11:17:21.652								
4	1:09.703	+1.238	11:18:31.355								
(22) Dan S	SWAYLAND										
1			11:15:09.301								
2	1:12.111		11:16:21.412								
3	1:12.757	+0.646	11:17:34.169								
4	1:14.179	+2.068	11:18:48.348								
(24) Thoma	as EDMUNDS										
1			11:15:10.939								
2	1:12.799	+0.959	11:16:23.738								
3	1:11.840		11:17:35.578								
4	1:14.633	+2.793	11:18:50.211								
(422) Hele	n CROOKS										
1			11:15:25.146								
2	1:16.339		11:16:41.485								
3	1:26.259	+9.920	11:18:07.744								
4	1:18.946	+2.607	11:19:26.690								
(183) Jami	e McBAIN										
1			11:15:03.026								
				1							

**Clerk of the Course** 

Sig: Time:

**Chief Timekeeper: Ian Sharp (SMART Timing)** 

Results available at www.smart-timing.co.uk and www.speedhive.com







Lapchart

**All Classes** 

Race 8 - Classic - Heat 1

Race (4 Laps) started at 11:13:56

Blyton 0.908 miles 17/03/2024 11:19

Competitors		Lap	s		
		1	2	3	4
Marc JONES (12)	1	12	12	12	12
Jamie McBAIN (183)	2	183	91	91	91
Allan TAPSCOTT (91)	3	91	22	22	22
Dan SWAYLAND (22)	4	22	24	24	24
Thomas EDMUNDS (24)	5	24	422	422	422
Helen CROOKS (422)	6	422			

**Clerk of the Course** 

Sig: Time:

**Chief Timekeeper: Ian Sharp (SMART Timing)** 

Results available at www.smart-timing.co.uk and www.speedhive.com







Sorted on Laps


All Classes

Race 9 - Juniors - Heat 1

Race (4 Laps) started at 11:24:24

Blyton 0.908 miles

17/03/2024 11:26



Pos	No.	Name	Make/Model	CC	Clas	s (Laps	Total Tm	Diff	Best Tm	In Lap	2nd Best
1	444	Benjamin BARTLETT	Suzuki Swift	1300	J	4	4:53.784		1:13.680	4	1:13.713
2	244	Tighe WRATTEN	Suzuki Swift	1300	J	4	4:55.344	1.560	1:13.485	3	1:13.719
3	119	Teddie MacPHERSON	Suzuki Swift	1300	J	4	4:57.952	4.168	1:13.808	3	1:14.392
4	999	Hayden HARRISS	Suzuki Swift	1300	J	4	4:59.944	6.160	1:13.837	3	1:14.279
5	707	Elliott FEWSTER	Suzuki Swift	1300	J	4	5:02.940	9.156	1:14.633	3	1:15.208

### **Announcements**

Car No's 244, 77 & 999 - Noted two wheels off

**Clerk of the Course** 

Sig: Time:

**Chief Timekeeper: Ian Sharp (SMART Timing)** 

Results available at www.smart-timing.co.uk and www.speedhive.com








**All Classes** 

Race 9 - Juniors - Heat 1

Race (4 Laps) started at 11:24:24

Blyton 0.908 miles



	(upo) o		3								
Lap	Lap Tm	Diff	Time of Day	Lap	Lap Tm	Diff	Time of Day	Lap	Lap Tm	Diff	Tir
(444) Benja	amin BARTLETT										
1			11:25:36.739								
2	1:13.961	+0.281	11:26:50.700								
3	1:13.713	+0.033	11:28:04.413								
4	1:13.680		11:29:18.093								
(244) Tighe	WRATTEN										
1			11:25:38.235								
2	1:14.214	+0.729	11:26:52.449								
3	1:13.485		11:28:05.934								
4	1:13.719	+0.234	11:29:19.653								
(119) Teddi	e MacPHERSON										
1			11:25:39.384								
2	1:14.677	+0.869	11:26:54.061								
3	1:13.808		11:28:07.869								
4	1:14.392	+0.584	11:29:22.261								
(999) Hayd	en HARRISS										
1			11:25:40.945								
2	1:15.192	+1.355	11:26:56.137								
3	1:13.837		11:28:09.974								
4	1:14.279	+0.442	11:29:24.253								
(707) Ellioti	t FEWSTER										
1			11:25:41.364								
2	1:15.208	+0.575	11:26:56.572								
3	1:14.633		11:28:11.205								
4	1:16.044	+1.411	11:29:27.249								
				1				1			

**Clerk of the Course** 

Sig: Time:

**Chief Timekeeper: Ian Sharp (SMART Timing)** 

Results available at www.smart-timing.co.uk and www.speedhive.com







Lapchart


**All Classes** 

Race 9 - Juniors - Heat 1

Race (4 Laps) started at 11:24:24

Blyton 0.908 miles

17/03/2024 11:26



Competitors		Lap	s		
		1	2	3	4
Benjamin BARTLETT (444)	1	444	444	444	444
Tighe WRATTEN (244)	2	244	244	244	244
Teddie MacPHERSON (119)	3	119	119	119	119
Hayden HARRISS (999)	4	999	999	999	999
Elliott FEWSTER (707)	5	707	707	707	707

**Clerk of the Course** 

Sig: Time:

**Chief Timekeeper: Ian Sharp (SMART Timing)** 

Results available at www.smart-timing.co.uk and www.speedhive.com







Sorted on Laps


All Classes

Race 10 - Modified 4x4 - Heat 2

Race (4 Laps) started at 11:32:28

Blyton 0.908 miles

17/03/2024 11:50



Pos	No.	Name	Make/Model	CC	Class (Laps	Total Tm	Diff	Best Tm	In Lap	2nd Best
1	888	Tomasz RAMANUASKAS	Mitsubishi Lancer Ev	2000T	M4 A <b>4</b>	4:24.103		1:06.295	3	1:06.445
Not c	lassifie	ed .								
DNF	15	Max LANGMAID	BMW Mini All4	1600T	M4 B <b>3</b>	3:21.201	DNF	1:07.910	2	1:08.149

**Clerk of the Course** 

Sig: Time:

**Chief Timekeeper: Ian Sharp (SMART Timing)** 

Results available at www.smart-timing.co.uk and www.speedhive.com










**All Classes** 

Blyton 0.908 miles



Race 1	LO - Modif	ied 4x4	- Heat 2				17/03	3/2024 11:	50		▔▆▔▆
Race (	4 Laps) s	tarted a	t 11:32:28								
Lap	Lap Tm	Diff	Time of Day	Lap	Lap Tm	Diff	Time of Day	Lap	Lap Tm	Diff	Time of Day
	sz RAMANUASK/	AS									
1 2 3 4	1:06.445 1:06.295 1:07.135	+0.150 +0.840	11:33:32.441 11:34:38.886 11:35:45.181 11:36:52.316								
		10.040	11.30.32.310								
(15) Max LA 1 2 3	1:07.910 1:08.149	+0.239	11:33:33.355 11:34:41.265 11:35:49.414								

**Clerk of the Course** 

Sig: Time:

**Chief Timekeeper: Ian Sharp (SMART Timing)** 

Results available at www.smart-timing.co.uk and www.speedhive.com









Lapchart


**All Classes** 

Race 10 - Modified 4x4 - Heat 2

Race (4 Laps) started at 11:32:28

**Blyton 0.908 miles** 

17/03/2024 11:50



Max LANGMAID (15)

Laps 1

Tomasz RAMANUASKAS (888)

1 2 3 4 1 888 888 888 888 2 15 15 15

**Clerk of the Course** 

Sig: Time:

**Chief Timekeeper: Ian Sharp (SMART Timing)** 

Results available at www.smart-timing.co.uk and www.speedhive.com



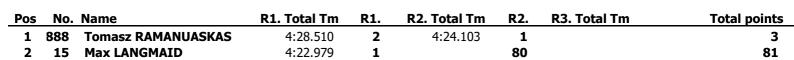






All Classes Blyton 0.908 miles

**Modified 4x4 - Points** 



**Clerk of the Course** 

Sig: Time:

Chief Timekeeper: Ian Sharp (SMART Timing)
Results available at www.smart-timing.co.uk and www.speedhive.com

Printed: 18/03/2024 17:29:42

Since 1938








Sorted on Laps

All Classes

Blyton 0.908 miles

Race 11 - Supermodified - Heat 2a Race (4 Laps) started at 11:39:26 17/03/2024 11:57



Pos	No.	Name	Make/Model	СС	Class	Laps	Total Tm	Diff	Best Tm	In Lap	2nd Best
1	326	Corey PADGETT	Citroen C2 S1600	1600	SM A	4	4:33.638		1:07.736	3	1:08.033
2	93	David BELL	BMW Mini Cooper R5	1600S	SM B	4	4:35.178	1.540	1:07.766	4	1:09.538
3	98	Jonny CHRISP	Citroen Saxo VTS	1600	SM A	4	4:47.729	14.091	1:10.598	4	1:11.431
4	79	Steven RATTUE	MG ZR Turbo	1800T	SM C	4	5:00.469	26.831	1:14.591	3	1:15.300

### **Announcements**

Car No.326 - 2nd warning - Two wheels off

**Clerk of the Course** 

Sig: Time:

**Chief Timekeeper: Ian Sharp (SMART Timing)** 

Results available at www.smart-timing.co.uk and www.speedhive.com







Race 11 - Supermodified - Heat 2a

Race (4 Laps) started at 11:39:26

**All Classes** 

(79) Steven RATTUE

1:15.300

1:14.591

1:15.626

17/03/2024 11:57



Time of Day

Lap	Lap Tm	Diff	Time of Day
(326) Corey	/ PADGETT		
1			11:40:36.515
2	1:08.163	+0.427	11:41:44.678
3	1:07.736		11:42:52.414
4	1:08.033	+0.297	11:44:00.447
(93) David I	BELL		
1			11:40:35.091
2	1:09.592	+1.826	11:41:44.683
3	1:09.538	+1.772	11:42:54.221
4	1:07.766		11:44:01.987
(98) Jonny	CHRISP		
1			11:40:41.045
2	1:11.431	+0.833	11:41:52.476
3	1:11.464	+0.866	11:43:03.940
	1:10.598		11:44:14.538

+0.709

+1.035

11:40:41.761 11:41:57.061

11:43:11.652

11:44:27.278

Lap	Lap Tm	Diff	Time of Day		Lap	Lap Tm	Diff
				l			

**Clerk of the Course** 

Sig: Time:

**Chief Timekeeper: Ian Sharp (SMART Timing)** 

Results available at www.smart-timing.co.uk and www.speedhive.com







Lapchart


**All Classes** 

Race 11 - Supermodified - Heat 2a

Race (4 Laps) started at 11:39:26

Blyton 0.908 miles

17/03/2024 11:57



Competitors					
		1	2	3	4
David BELL (93)	1	93	326	326	326
Corey PADGETT (326)	2	326	93	93	93
Jonny CHRISP (98)	3	98	98	98	98
Steven RATTUE (79)	4	79	79	79	79

**Clerk of the Course** 

Sig: Time:

**Chief Timekeeper: Ian Sharp (SMART Timing)** 

Results available at www.smart-timing.co.uk and www.speedhive.com








Sorted on Laps

Race 12 - Supermodified - Heat 2b

**All Classes** 

17/03/2024 12:04

Race (4 Laps) started at 11:48:52



Pos	No.	Name	Make/Model	CC	Class (Laps	Total Tm	Diff	Best Tm	In Lap	2nd Best
1	48	Todd CROOKS	BMW Mini Cooper S	1600T	SM C <b>4</b>	4:24.451		1:05.342	4	1:06.026
2	546	Cameron WHITLEY	VW Polo	1900T	SM B <b>4</b>	4:32.147	7.696	1:08.257	2	1:09.210
3	219	Gary COOK	Ford Fiesta ST Mk6	2000	SM B <b>4</b>	4:34.551	10.100	1:07.174	2	1:08.602
4	2	Richard MOORE	Mercedes SLK V8	4000	SM C <b>4</b>	4:36.637	12.186	1:07.774	4	1:08.521
Not c	lassifie 62	ed Phil CHICKEN	Citroen C2 S1600	1600	SM A		DNF		0	

**Clerk of the Course** 

Sig: Time:

**Chief Timekeeper: Ian Sharp (SMART Timing)** 

Results available at www.smart-timing.co.uk and www.speedhive.com








Race 12 - Supermodified - Heat 2b

**All Classes** 

17/03/2024 12:04



Diff

Lap Tm

Time of Day

Paco	11	Lanch	ctarted	at 11:48	
касе	(4	Lansi	started	at 11:48	1:5Z

Lap	Lap Tm	Diff	Time of Day	Lap	Lap Tm	Diff	Time of Day	Lap
(48) Todd (	CROOKS							
1			11:49:58.177					
2	1:06.956	+1.614	11:51:05.133					
3	1:06.026	+0.684	11:52:11.159					
4	1:05.342		11:53:16.501					
(546) Cam	eron WHITLEY							
1			11:49:57.487					
2	1:08.257		11:51:05.744					
3	1:09.210	+0.953	11:52:14.954					
4	1:09.243	+0.986	11:53:24.197					
(219) Gary	соок							
1			11:49:59.145					
2	1:07.174		11:51:06.319					
3	1:08.602	+1.428	11:52:14.921					
4	1:11.680	+4.506	11:53:26.601					
(2) Richard	MOORE							
1			11:50:02.857					
2	1:08.521	+0.747	11:51:11.378					
3	1:09.535	+1.761	11:52:20.913					
4	1:07.774		11:53:28.687					
		+1.701						

**Clerk of the Course** 

Sig: Time:

**Chief Timekeeper: Ian Sharp (SMART Timing)** 

Results available at www.smart-timing.co.uk and www.speedhive.com







Lapchart


All Classes

Race 12 - Supermodified - Heat 2b

Race (4 Laps) started at 11:48:52

Blyton 0.908 miles

17/03/2024 12:04



Competitors		Lap	s		
		1	2	3	4
Cameron WHITLEY (546)	1	546	48	48	48
Todd CROOKS (48)	2	48	546	219	546
Gary COOK (219)	3	219	219	546	219
Richard MOORE (2)	4	2	2	2	2
	_				

**Clerk of the Course** 

Sig: Time:

**Chief Timekeeper: Ian Sharp (SMART Timing)** 

Results available at www.smart-timing.co.uk and www.speedhive.com








All Classes

**Supermodified - Heat 2** 



Pos	No.	Name	Make/Model	CC	Class Laps	Total Tm	Diff	
1	48	Todd CROOKS	BMW Mini Cooper S	1600T	SM C <b>4</b>	4:24.451		
2	546	Cameron WHITLEY	VW Polo	1900T	SM B <b>4</b>	4:32.147	7.696	
3	326	Corey PADGETT	Citroen C2 S1600	1600	SM A <b>4</b>	4:33.638	9.187	
4	219	Gary COOK	Ford Fiesta ST Mk6	2000	SM B <b>4</b>	4:34.551	10.100	
5	93	David BELL	BMW Mini Cooper R53	1600S	SM B <b>4</b>	4:35.178	10.727	
6	2	Richard MOORE	Mercedes SLK V8	4000	SM C <b>4</b>	4:36.637	12.186	
7	98	Jonny CHRISP	Citroen Saxo VTS	1600	SM A <b>4</b>	4:47.729	23.278	
8	79	Steven RATTUE	MG ZR Turbo	1800T	SM C <b>4</b>	5:00.469	36.018	
DNF	62	Phil CHICKEN	Citroen C2 S1600	1600	SM A 0			

**Clerk of the Course** 

Sig: Time:

**Chief Timekeeper: Ian Sharp (SMART Timing)** 

Results available at www.smart-timing.co.uk and www.speedhive.com








All Classes

**Supermodified - Points** 



Pos	No.	Name	M1. Total Tm	М1.	M2. Total Tm	M2.	M3. Total Tm	Total points
1	48	Todd CROOKS	4:30.596	3	4:24.451	1		4
2	326	Corey PADGETT	4:28.275	2	4:33.638	3		5
3	546	Cameron WHITLEY	4:40.435	5	4:32.147	2		7
4	219	Gary COOK	4:40.309	4	4:34.551	4		8
5	93	David BELL	4:58.400	7	4:35.178	5		12
6	98	Jonny CHRISP	4:44.614	6	4:47.729	7		13
7	2	Richard MOORE	5:12.691	9	4:36.637	6		15
8	79	Steven RATTUE	5:04.381	8	5:00.469	8		16
9	62	Phil CHICKEN	4:27.106	1		80		81

**Clerk of the Course** 

Sig: Time:

**Chief Timekeeper: Ian Sharp (SMART Timing)** 

Results available at www.smart-timing.co.uk and www.speedhive.com







Sorted on Laps

1:10.216

All Classes Blyton 0.908 miles

BMW Mini Cooper R53

Race 12a - BMW Mini - Heat 2 17/03/2024 12:11

Race (4 Laps) started at 12:00:31

**Gus GLASS** 

20

Rac	ice (4 Laps) started at 12:00:51										
Pos	No.	Name	Make/Model	СС	Class	Laps	Total Tm	Diff	Best Tm	In Lap	2nd Best
1	4	David ELLIS	BMW Mini Cooper R53	1600S	ВМ	4	4:27.298		1:06.261	2	1:07.092
2	51	Wesley WICKENS	BMW Mini Cooper R53	1600S	BM	4	4:29.329	2.031	1:06.292	2	1:07.293
3	611	Lyn LLEWELLYN	BMW Mini Cooper R53	1600S	BM	4	4:30.001	2.703	1:05.756	2	1:06.602
4	69	Harvey HARMAN	BMW Mini Cooper R53	1600S	BM	4	4:45.743	18.445	1:09.901	3	1:10.968
5	77	Ben SAYER	BMW Mini Cooper R53	1600S	BM	4	4:46.600	19.302	1:07.684	4	1:09.575
6	744	Alan LAIDLER	BMW Mini Cooper R53	1600S	BM	4	4:48.924	21.626	1:11.295	4	1:11.373

1600S BM

4:49.441

22.143

**1:09.798** 4

#### **Announcements**

Car No.77 & 744 - Racetime includes 5 second Jump Start penalty

**Clerk of the Course** 

Sig: Time:

**Chief Timekeeper: Ian Sharp (SMART Timing)** 

Results available at www.smart-timing.co.uk and www.speedhive.com








All Classes

Race 12a - BMW Mini - Heat 2

Race (4 Laps) started at 12:00:31

Blyton 0.908 miles 17/03/2024 12:11



Race (	4 Laps) s	tarted a	t 12:00:31									
Lap	Lap Tm	Diff	Time of Day	Lap	Lap Tm	Diff	Time of Day	I	Lap	Lap Tm	Diff	1
(4) David El	LLIS											
1			12:01:38.214									
2	1:06.261		12:02:44.475									
3	1:07.092	+0.831	12:03:51.567									
4	1:07.644	+1.383	12:04:59.211									
51) Wesley	WICKENS											
1			12:01:37.395									
2	1:06.292		12:02:43.687									
3	1:07.293	+1.001	12:03:50.980									
4	1:10.262	+3.970	12:05:01.242									
611) Lyn Ll	LEWELLYN											
1			12:01:42.048									
2	1:05.756		12:02:47.804									
3	1:06.602	+0.846	12:03:54.406									
4	1:07.508	+1.752	12:05:01.914									
69) Harvey	/ HARMAN											
1			12:01:44.268									
2	1:12.519	+2.618	12:02:56.787									
3	1:09.901		12:04:06.688									
4	1:10.968	+1.067	12:05:17.656									
(77) Ben SA	AYER											
1			12:01:43.530									
2	1:12.724	+5.040	12:02:56.254									
3	1:09.575	+1.891	12:04:05.829									
4	1:07.684		12:05:13.513									
744) Alan L	LAIDLER											
1			12:01:40.750									
2	1:12.419	+1.124	12:02:53.169									
3	1:11.373	+0.078	12:04:04.542									
4	1:11.295		12:05:15.837									
20) Gus GI	LASS											
1			12:01:43.011									
2	1:18.329	+8.531	12:03:01.340									
3	1:10.216	+0.418	12:04:11.556									
4	1:09.798		12:05:21.354									
				1				1				

**Clerk of the Course** 

Sig: Time:

**Chief Timekeeper: Ian Sharp (SMART Timing)** 

Results available at www.smart-timing.co.uk and www.speedhive.com







Lapchart


**All Classes** 

Race 12a - BMW Mini - Heat 2

Race (4 Laps) started at 12:00:31

Blyton 0.908 miles

17/03/2024 12:11



Competitors		Lap			
		1	2	3	4
Wesley WICKENS (51)	1	51	51	51	4
David ELLIS (4)	2	4	4	4	51
Alan LAIDLER (744)	3	744	611	611	611
Lyn LLEWELLYN (611)	4	611	744	744	77
Gus GLASS (20)	5	20	77	77	744
Ben SAYER (77)	6	77	69	69	69
Harvey HARMAN (69)	7	69	20	20	20

**Clerk of the Course** 

Sig: Time:

**Chief Timekeeper: Ian Sharp (SMART Timing)** 

Results available at www.smart-timing.co.uk and www.speedhive.com







Blyton 0.908 miles

## **BTRDA Clubmans Rallycross - Round 1**

All Classes

**BMW Mini - Points** 

Pos	No.	Name	R1. Total Tm	R1.	R2. Total Tm	R2.	R3. Total Tm	Total points
1	611	Lyn LLEWELLYN	4:31.792	2	4:30.001	3		5
2	77	Ben SAYER	4:25.314	1	4:46.600	5		6
3	4	David ELLIS	4:40.252	5	4:27.298	1		6
4	51	Wesley WICKENS	4:37.556	4	4:29.329	2		6
5	69	Harvey HARMAN	4:33.697	3	4:45.743	4		7
6	744	Alan LAIDLER	4:48.321	6	4:48.924	6		12
7	20	Gus GLASS		80	4:49.441	7		87

**Clerk of the Course** 

Sig: Time:

**Chief Timekeeper: Ian Sharp (SMART Timing)** 

Results available at www.smart-timing.co.uk and www.speedhive.com







Sorted on Laps

All Classes

Race 14 - FIA Cross Car - Heat 2a

17/03/2024 12:18

Blyton 0.908 miles

Race (4 Laps) started at 12:07:49

Pos	No.	Name	Make/Model	CC	Class	Laps	Total Tm	Diff	Best Tm	In Lap	2nd Best
1	55	Richard REES	FIA Mygale	850	CC	4	4:11.992		1:02.952	4	1:03.537
2	6	Jack NEWMAN	FIA Speedcar Wonder	850	CC	4	4:13.036	1.044	1:02.623	3	1:03.351
3	73	Max WEATHERLY	FIA LifeLive TN5	850	CC	4	4:14.079	2.087	1:03.989	2	1:04.012
4	721	Gareth GREER	FIA Speedcar Wonder	850	CC	4	4:17.811	5.819	1:04.088	2	1:04.620
5	424	Ethan ROUSE	FIA LifeLive TN11	850	CC	4	4:22.203	10.211	1:04.713	3	1:05.399
6	56	Ansko PITKANEN	FIA LifeLive TN5	850	CC	4	5:09.709	57.717	1:11.037	3	1:11.118

**Clerk of the Course** 

Sig: Time:

**Chief Timekeeper: Ian Sharp (SMART Timing)** 

Results available at www.smart-timing.co.uk and www.speedhive.com







Time of Day

# BTRDA Clubmans Rallycross - Round 1

Race 14 - FIA Cross Car - Heat 2a

**All Classes** 

Race (4 Laps) started at 12:07:49

17/03/2024 12:18

Blyton 0.908 miles



Lap	Lap Tm	Diff	Time of Day	Lap	Lap Tm	Diff	Time of Day	Lap	Lap Tr
(55) Richai	rd REES								
1			12:08:51.094						
2	1:04.142	+1.190	12:09:55.236						
3	1:03.537	+0.585	12:10:58.773						
4	1:02.952		12:12:01.725						
(6) Jack NI	EWMAN								
1			12:08:52.936						
2	1:03.859	+1.236	12:09:56.795						
3	1:02.623		12:10:59.418						
4	1:03.351	+0.728	12:12:02.769						
(73) Max V	VEATHERLY								
1			12:08:50.822						
2	1:03.989		12:09:54.811						
3	1:04.989	+1.000	12:10:59.800						
4	1:04.012	+0.023	12:12:03.812						
(721) Gare	th GREER								
1			12:08:53.648						
2	1:04.088		12:09:57.736						
3	1:05.188	+1.100	12:11:02.924						
4	1:04.620	+0.532	12:12:07.544						
(424) Etha	n ROUSE								
1			12:08:55.520						
2	1:05.399	+0.686	12:10:00.919						
3	1:04.713		12:11:05.632						
4	1:06.304	+1.591	12:12:11.936						
(56) Ansko	PITKANEN								
1			12:09:09.231						
2	1:28.056	+17.019	12:10:37.287						
3	1:11.037		12:11:48.324						
4	1:11.118	+0.081	12:12:59.442						

**Clerk of the Course** 

Sig: Time:

**Chief Timekeeper: Ian Sharp (SMART Timing)** 

Results available at www.smart-timing.co.uk and www.speedhive.com







Lapchart


**All Classes** 

Race 14 - FIA Cross Car - Heat 2a

Race (4 Laps) started at 12:07:49

Blyton 0.908 miles

17/03/2024 12:18



Competitors		Laps					
		1	2	3	4		
Max WEATHERLY (73)	1	73	73	55	55		
Richard REES (55)	2	55	55	6	6		
Jack NEWMAN (6)	3	6	6	73	73		
Gareth GREER (721)	4	721	721	721	721		
Ethan ROUSE (424)	5	424	424	424	424		
Ansko PITKANEN (56)	6	56	56	56	56		

**Clerk of the Course** 

Sig: Time:

**Chief Timekeeper: Ian Sharp (SMART Timing)** 

Results available at www.smart-timing.co.uk and www.speedhive.com







**Sorted on Laps** 

**All Classes** 

Race 15 - FIA Cross Car - Heat 2b - Re-Start

Blyton 0.908 miles 17/03/2024 12:27

Race (4 Laps) started at 12:27:26

.2.27	80	Ō.	
ff	Best Tm	In Lap	2nd Best
	1:02.461	4	1:04.150
476	1:04.177	2	1:04.987
448	1.05 395	3	1.05 598

Pos	No.	Name	Make/Model	CC	Class	Laps	Total Tm	Diff	Best Tm	In Lap	2nd Best
1	581	David KANE	FIA MV Racing	600	CC	4	4:11.932		1:02.461	4	1:04.150
2	29	Liam McMULLAN	FIA Speedcar Wonder	850	CC	4	4:15.408	3.476	1:04.177	2	1:04.987
3	111	Will BUTLER	FIA YaCarCross SXC	600	CC	4	4:24.380	12.448	1:05.395	3	1:05.598
4	32	Stephen BURKE	FIA YaCarCross SXC	600	CC	4	4:27.911	15.979	1:04.380	3	1:06.190
Not c	lassifie	ed									
DNS	47	Dom FLITNEY	FIA LifeLive TN5	850	CC			DNS		0	

#### **Announcements**

RED FLAG after Leader completed 2 Laps - Race re-started Car No.47 - Did not take the re-start

**Clerk of the Course** 

Sig: Time:

**Chief Timekeeper: Ian Sharp (SMART Timing)** 

Results available at www.smart-timing.co.uk and www.speedhive.com








\_ \_\_\_\_

Race 15 - FIA Cross Car - Heat 2b - Re-Start

Race (4 Laps) started at 12:27:26

**All Classes** 

Blyton 0.908 miles 17/03/2024 12:27



Nacc (	T Lups) 3	tai tea a	12.27.20								
Lap	Lap Tm	Diff	Time of Day	Lap	Lap Tm	Diff	Time of Day	Lap	Lap Tm	Diff	Time of Day
(581) David	I KANE										
1			12:28:27.602								
2	1:04.302	+1.841	12:29:31.904								
3	1:04.150	+1.689	12:30:36.054								
4	1:02.461		12:31:38.515								
(29) Liam N	McMULLAN										
1			12:28:27.234								
2	1:04.177		12:29:31.411								
3	1:04.987	+0.810	12:30:36.398								
4	1:05.593	+1.416	12:31:41.991								
(111) Will B	UTLER										
1			12:28:30.129								
2	1:05.598	+0.203	12:29:35.727								
3	1:05.395		12:30:41.122								
4	1:09.841	+4.446	12:31:50.963								
(32) Stephe	en BURKE										
1			12:28:30.594								
2	1:06.190	+1.810	12:29:36.784								
3	1:04.380		12:30:41.164								
4	1:13.330	+8.950	12:31:54.494								

**Clerk of the Course** 

Sig: Time:

**Chief Timekeeper: Ian Sharp (SMART Timing)** 

Results available at www.smart-timing.co.uk and www.speedhive.com

Printed: 18/03/2024 17:48:44

BTRDA
THE RACING CAR SHOW





Lapchart


All Classes

Race 15 - FIA Cross Car - Heat 2b - Re-Start

Race (4 Laps) started at 12:27:26

Blyton 0.908 miles

17/03/2024 12:27



Competitors		Lap	s		
		1	2	3	4
Liam McMULLAN (29)	1	29	29	581	581
David KANE (581)	2	581	581	29	29
Will BUTLER (111)	3	111	111	111	111
Stephen BURKE (32)	4	32	32	32	32
_	5				

**Clerk of the Course** 

Sig: Time:

**Chief Timekeeper: Ian Sharp (SMART Timing)** 

Results available at www.smart-timing.co.uk and www.speedhive.com








All Classes

FIA Cross Car - Heat 2



Pos	No.	Name	Make/Model	CC	Class	Laps	Total Tm	Diff
1	581	David KANE	FIA MV Racing	600	CC	4	4:11.932	
2	55	Richard REES	FIA Mygale	850	CC	4	4:11.992	0.060
3	6	Jack NEWMAN	FIA Speedcar Wonder	850	CC	4	4:13.036	1.104
4	73	Max WEATHERLY	FIA LifeLive TN5	850	CC	4	4:14.079	2.147
5	29	Liam McMULLAN	FIA Speedcar Wonder	850	CC	4	4:15.408	3.476
6	721	Gareth GREER	FIA Speedcar Wonder	850	CC	4	4:17.811	5.879
7	424	Ethan ROUSE	FIA LifeLive TN11	850	CC	4	4:22.203	10.271
8	111	Will BUTLER	FIA YaCarCross SXC	600	CC	4	4:24.380	12.448
9	32	Stephen BURKE	FIA YaCarCross SXC	600	CC	4	4:27.911	15.979
10	56	Ansko PITKANEN	FIA LifeLive TN5	850	CC	4	5:09.709	57.777
DNS	47	Dom FLITNEY	FIA LifeLive TN5	850	CC	0		

**Clerk of the Course** 

Sig: Time:

**Chief Timekeeper: Ian Sharp (SMART Timing)** 

Results available at www.smart-timing.co.uk and www.speedhive.com







99

Blyton 0.908 miles

90

## **BTRDA Clubmans Rallycross - Round 1**

All Classes

**FIA Cross Car - Points** 

11

47

**Dom FLITNEY** 

=	-							
Pos	No.	. Name	M1. Total Tm	M1.	M2. Total Tm	M2.	M3. Total Tm	Total points
1	581	David KANE	4:11.557	1	4:11.932	1		2
2	55	Richard REES	4:13.829	3	4:11.992	2		5
3	6	Jack NEWMAN	4:14.901	4	4:13.036	3		7
4	721	Gareth GREER	4:13.286	2	4:17.811	6		8
5	73	Max WEATHERLY	4:19.978	5	4:14.079	4		9
6	29	Liam McMULLAN	4:21.777	6	4:15.408	5		11
7	424	Ethan ROUSE	4:24.207	7	4:22.203	7		14
8	32	Stephen BURKE	4:25.676	8	4:27.911	9		17
9	111	Will BUTLER	4:40.977	11	4:24.380	8		19
10	56	Ansko PITKANEN	4:39.756	10	5:09.709	10		20

4:28.165

**Clerk of the Course** 

Sig: Time:

**Chief Timekeeper: Ian Sharp (SMART Timing)** 

Results available at www.smart-timing.co.uk and www.speedhive.com









Sorted on Laps


**All Classes** 

Race 16 - Production - Heat 2

Race (4 Laps) started at 12:34:07

Blyton 0.908 miles

17/03/2024 12:32



Pos	No.	Name	Make/Model	СС	Class	Laps	Total Tm	Diff	Best Tm	In Lap	2nd Best
1	218	Alex FLETCHER	Honda Civic Type R	2000	PC B	4	4:38.705		1:09.737	3	1:10.023
2	626	Martin PETERS	Citreon Saxo VTS	1600 1	PC A	4	4:39.782	1.077	1:09.614	3	1:09.618
3	100	Mark HENRY	Alfa Romeo 147	2000	PC B	4	4:40.374	1.669	1:09.915	3	1:09.934
4	88	Daniel GRIFFITHS	Citroen C2 VTS	1600 1	PC A	4	4:47.400	8.695	1:11.197	2	1:11.918

**Clerk of the Course** 

Sig: Time:

**Chief Timekeeper: Ian Sharp (SMART Timing)** 

Results available at www.smart-timing.co.uk and www.speedhive.com









Race 16 - Production - Heat 2

**All Classes** 

Race (4 Laps) started at 12:34:07

17/03/2024 12:32



Diff

Time of Day

Lap Tm

Lap	Lap Tm	Diff	Time of Day	Lap	Lap Tm	Diff	Time of Day	Lap
(218) Alex I	FLETCHER							
1			12:35:15.364					
2	1:10.023	+0.286	12:36:25.387					
3	1:09.737		12:37:35.124					
4	1:10.689	+0.952	12:38:45.813					
(626) Martin	n PETERS							
1			12:35:16.560					
2	1:09.618	+0.004	12:36:26.178					
3	1:09.614		12:37:35.792					
4	1:11.098	+1.484	12:38:46.890					
(100) Mark	HENRY							
1			12:35:17.517					
2	1:09.934	+0.019	12:36:27.451					
3	1:09.915		12:37:37.366					
4	1:10.116	+0.201	12:38:47.482					
(88) Daniel	GRIFFITHS							
1			12:35:19.114					
2	1:11.197		12:36:30.311					
3	1:11.918	+0.721	12:37:42.229					
4	1:12.279	+1.082	12:38:54.508					

**Clerk of the Course** 

Sig: Time:

**Chief Timekeeper: Ian Sharp (SMART Timing)** 

Results available at www.smart-timing.co.uk and www.speedhive.com









Lapchart


All Classes

Race 16 - Production - Heat 2

Race (4 Laps) started at 12:34:07

Blyton 0.908 miles

17/03/2024 12:32



Competitors		Lap	s		
		1	2	3	4
Alex FLETCHER (218)	1	218	218	218	218
Martin PETERS (626)	2	626	626	626	626
Mark HENRY (100)	3	100	100	100	100
Daniel GRIFFITHS (88)	4	88	88	88	88

**Clerk of the Course** 

Sig: Time:

Chief Timekeeper : Ian Sharp (SMART Timing)

Results available at www.smart-timing.co.uk and www.speedhive.com









Blyton 0.908 miles

## **BTRDA Clubmans Rallycross - Round 1**

All Classes

**Production - Points** 

Pos	No.	Name	R1. Total Tm	R1.	R2. Total Tm	R2.	R3. Total Tm	Total points
1	626	Martin PETERS	4:37.633	1	4:39.782	2		3
2	218	Alex FLETCHER	4:44.673	3	4:38.705	1		4
3	100	Mark HENRY	4:39.388	2	4:40.374	3		5
4	88	Daniel GRIFFITHS	5:10.819	4	4:47.400	4		8

**Clerk of the Course** 

Sig: Time:

**Chief Timekeeper: Ian Sharp (SMART Timing)** 

Results available at www.smart-timing.co.uk and www.speedhive.com







Sorted on Laps

All Classes

Race 17 - Classic - Heat 2

Blyton 0.908 miles 17/03/2024 12:39

Race (4 Laps) started at 12:41:24

Pos	No.	Name	Make/Model	CC	Class	Laps	Total Tm	Diff	Best Tm	In Lap	2nd Best
1	183	Jamie McBAIN	Peugeot 205 GTi	2000	СВ	4	4:29.240		1:06.069	2	1:06.848
2	12	Marc JONES	Toyota MR2	2000T	CC	4	4:30.320	1.080	1:07.865	4	1:08.424
3	22	Dan SWAYLAND	Ford Escort Mk1	1600	CA	4	4:34.447	5.207	1:07.897	3	1:08.318
4	91	Allan TAPSCOTT	Ford Escort Mk2	2000	СВ	4	4:42.394	13.154	1:08.121	3	1:11.054
5	24	Thomas EDMUNDS	Vauxhall Corsa B	1600	СВ	4	4:45.025	15.785	1:08.721	3	1:10.943
6	422	Helen CROOKS	Classic Mini	1275	CA	4	5:08.641	39.401	1:16.056	3	1:16.598

**Clerk of the Course** 

Sig: Time:

**Chief Timekeeper: Ian Sharp (SMART Timing)** 

Results available at www.smart-timing.co.uk and www.speedhive.com








**All Classes** 

Race 17 - Classic - Heat 2

Blyton 0.908 miles



Race (	(4 Laps) s	tarted a	t 12:41:24								
Lap	Lap Tm	Diff	Time of Day	Lap	Lap Tm	Diff	Time of Day	Lap	Lap Tm	Diff	Time of Day
(183) Jamie	e McBAIN										
1			12:42:30.842								
2	1:06.069		12:43:36.911								
3	1:09.646	+3.577	12:44:46.557								
4	1:06.848	+0.779	12:45:53.405								
(12) Marc J	ONES										
1			12:42:28.170								
2	1:08.424	+0.559	12:43:36.594								
3	1:10.026	+2.161	12:44:46.620								
4	1:07.865		12:45:54.485								
(22) Dan S\	WAYLAND										
1			12:42:33.664								
2	1:08.733	+0.836	12:43:42.397								
3	1:07.897		12:44:50.294								
4	1:08.318	+0.421	12:45:58.612								
(91) Allan T	APSCOTT										
1			12:42:30.185								
2	1:17.199	+9.078	12:43:47.384								
3	1:08.121		12:44:55.505								
4	1:11.054	+2.933	12:46:06.559								
(24) Thoma	s EDMUNDS										
1	-		12:42:35.405								
2	1:10.943	+2.222	12:43:46.348								
3	1:08.721		12:44:55.069								
4	1:14.121	+5.400	12:46:09.190								
(422) Helen	CROOKS										
1			12:42:42.152								
2	1:16.598	+0.542	12:43:58.750								
3	1:16.056		12:45:14.806								
4	1:18.000	+1.944	12:46:32.806								

**Clerk of the Course** 

Sig: Time:

**Chief Timekeeper: Ian Sharp (SMART Timing)** 

Results available at www.smart-timing.co.uk and www.speedhive.com







Lapchart


All Classes

Race 17 - Classic - Heat 2

Race (4 Laps) started at 12:41:24

Blyton 0.908 miles

17/03/2024 12:39



Competitors		Lap	s		
		1	2	3	4
Marc JONES (12)	1	12	12	183	183
Allan TAPSCOTT (91)	2	91	183	12	12
Jamie McBAIN (183)	3	183	22	22	22
Dan SWAYLAND (22)	4	22	24	24	91
Thomas EDMUNDS (24)	5	24	91	91	24
Helen CROOKS (422)	6	422	422	422	422

**Clerk of the Course** 

Sig: Time:

**Chief Timekeeper: Ian Sharp (SMART Timing)** 

Results available at www.smart-timing.co.uk and www.speedhive.com







Blyton 0.908 miles

## **BTRDA Clubmans Rallycross - Round 1**

All Classes

**Classics - Points** 

Pos	No.	Name	R1. Total Tm	R1.	R2. Total Tm	R2.	R3. Total Tm	Total points
1	12	Marc JONES	4:33.536	1	4:30.320	2		3
2	22	Dan SWAYLAND	4:51.865	3	4:34.447	3		6
3	91	Allan TAPSCOTT	4:34.872	2	4:42.394	4		6
4	24	Thomas EDMUNDS	4:53.728	4	4:45.025	5		9
5	422	Helen CROOKS	5:30.207	5	5:08.641	6		11
6	183	Jamie McBAIN		80	4:29.240	1		81

**Clerk of the Course** 

Sig: Time:

**Chief Timekeeper : Ian Sharp (SMART Timing)** 

Results available at www.smart-timing.co.uk and www.speedhive.com

Printed: 18/03/2024 18:00:44







Sorted on Laps


All Classes

Race 18 - Juniors - Heat 2

Race (4 Laps) started at 12:53:59

Blyton 0.908 miles

17/03/2024 12:46



Pos	No.	Name	Make/Model	CC	Class	Laps	Total Tm	Diff	Best Tm	In Lap	2nd Best
1	244	Tighe WRATTEN	Suzuki Swift	1300	J	4	4:56.331		1:12.857	4	1:13.779
2	707	Elliott FEWSTER	Suzuki Swift	1300	J	4	5:03.293	6.962	1:13.516	3	1:13.872
3	119	Teddie MacPHERSON	Suzuki Swift	1300	J	4	5:05.286	8.955	1:13.584	4	1:14.945
4	999	Hayden HARRISS	Suzuki Swift	1300	J	4	5:16.132	19.801	1:15.948	2	1:19.707
Not c	lassifie	ed									
DNF	444	Benjamin BARTLETT	Suzuki Swift	1300	J	2	2:44.281	DNF	1:30.521	2	

#### Announcements

Car No's 119 & 707 - Racetime includes 5 second Jump Start penalty

**Clerk of the Course** 

Sig: Time:

**Chief Timekeeper: Ian Sharp (SMART Timing)** 

Results available at www.smart-timing.co.uk and www.speedhive.com







**All Classes** 

Race 18 - Juniors - Heat 2

Race (4 Laps) started at 12:53:59

17/03/2024 12:46



Time of Day

								_		_	
Lap	Lap Tm	Diff	Time of Day	Lap	Lap Tm	Diff	Time of Day	"	.ар	Lap Tm	Diff
(244) Tighe	WRATTEN										
1			12:55:13.209								
2	1:16.228	+3.371	12:56:29.437								
3	1:13.779	+0.922	12:57:43.216								
4	1:12.857		12:58:56.073								
(707) Elliott	FEWSTER										
1			12:55:14.391								
2	1:16.256	+2.740	12:56:30.647								
3	1:13.516		12:57:44.163								
4	1:13.872	+0.356	12:58:58.035								
(119) Teddie	e MacPHERSON										
1			12:55:15.697								
2	1:15.802	+2.218	12:56:31.499								
3	1:14.945	+1.361	12:57:46.444								
4	1:13.584		12:59:00.028								
(999) Hayde	en HARRISS										
1			12:55:14.110								
2	1:15.948		12:56:30.058								
3	1:26.109	+10.161	12:57:56.167								
4	1:19.707	+3.759	12:59:15.874								
(444) Benja	min BARTLETT										
1			12:55:13.502								
2	1:30.521		12:56:44.023								

**Clerk of the Course** 

Sig: Time:

**Chief Timekeeper: Ian Sharp (SMART Timing)** 

Results available at www.smart-timing.co.uk and www.speedhive.com







Lapchart


**All Classes** 

Race 18 - Juniors - Heat 2

Race (4 Laps) started at 12:53:59

Blyton 0.908 miles

17/03/2024 12:46



Competitors		Lap	s			
		1	2	3	4	
Tighe WRATTEN (244)	1	244	244	244	244	
Benjamin BARTLETT (444)	2	444	999	707	707	
Hayden HARRISS (999)	3	999	707	119	119	
Elliott FEWSTER (707)	4	707	119	999	999	•
Teddie MacPHERSON (119)	5	119	444			

**Clerk of the Course** 

Sig: Time:

**Chief Timekeeper: Ian Sharp (SMART Timing)** 

Results available at www.smart-timing.co.uk and www.speedhive.com







All Classes Blyton 0.908 miles

**Juniors - Points** 

Pos	No.	Name	R1. Total Tm	R1.	R2. Total Tm	R2.	R3. Total Tm	Total points
1	244	Tighe WRATTEN	4:55.344	2	4:56.331	1		3
2	119	Teddie MacPHERSON	4:57.952	3	5:05.286	3		6
3	707	Elliott FEWSTER	5:02.940	5	5:03.293	2		7
4	999	Hayden HARRISS	4:59.944	4	5:16.132	4		8
5	444	Renjamin RARTI FTT	4.53 784	1		ደበ		Ω1

**Clerk of the Course** 

Sig: Time:

**Chief Timekeeper: Ian Sharp (SMART Timing)** 

Results available at www.smart-timing.co.uk and www.speedhive.com







Sorted on Laps


All Classes

Race 19 - Modified 4x4 - Heat 3

Race (4 Laps) started at 14:05:43

Blyton 0.908 miles

17/03/2024 14:00



Pos	No.	Name	Make/Model	CC	Class (Laps	Total Tm	Diff	Best Tm	In Lap	2nd Best
1	888	Tomasz RAMANUASKAS	Mitsubishi Lancer Evo	2000T	M4 A <b>4</b>	5:04.622		1:15.550	2	1:18.937
Not c	lassifie 15	ed Max LANGMAID	BMW Mini All4	1600T	M4 B		DNF		0	

**Clerk of the Course** 

Sig: Time:

**Chief Timekeeper: Ian Sharp (SMART Timing)** 


Results available at www.smart-timing.co.uk and www.speedhive.com











Race 19 - Modified 4x4 - Heat 3  Race (4 Laps) started at 14:05:43  Lap Lap Tm Diff Time of Day  (888) Tomasz RAMANUASKAS  1	
Lap         Lap Tm         Diff         Time of Day         Lap Tm         Diff         Time of Day         Lap Tm         Diff         Time of Day           (888) Tomasz RAMANUASKAS         1         14:06:52.329         14:08:07.879         14:08:07.879         14:08:07.879         14:09:26.816         14:09:26.816	
(888) Tomasz RAMANUASKAS  1	
1	f Day
	f Day

**Clerk of the Course** 

Sig: Time:

**Chief Timekeeper: Ian Sharp (SMART Timing)** 

Results available at www.smart-timing.co.uk and www.speedhive.com









Lapchart


**All Classes** 

Race 19 - Modified 4x4 - Heat 3

Race (4 Laps) started at 14:05:43

Blyton 0.908 miles

17/03/2024 14:00



Competitors		Lap	os		
		1	2	3	4
Tomasz RAMANUASKAS (888)	1	888	888	888	888
_	2				

**Clerk of the Course** 

Sig: Time:

**Chief Timekeeper: Ian Sharp (SMART Timing)** 

Results available at www.smart-timing.co.uk and www.speedhive.com









All Classes Blyton 0.908 miles

**Modified 4x4 - Points** 

Pos	No.	Name	R1. Total Tm	R1.	R2. Total Tm	R2.	R3. Total Tm	R3.	Total points
1	888	Tomasz RAMANUASKAS	4:28.510	2	4:24.103	1	5:04.622	1	2
2	15	Max LANGMAID	4:22.979	1		80		80	81

**Clerk of the Course** 

Sig: Time:

**Chief Timekeeper: Ian Sharp (SMART Timing)** 

Results available at www.smart-timing.co.uk and www.speedhive.com







Sorted on Laps

**All Classes** 

Race 20 - Supermodified - Heat 3a

Race (4 Laps) started at 14:16:04

17/03/2024 14:07

Blyton 0.908 miles

Pos	No.	Name	Make/Model	CC	Class (	Laps	<b>Total Tm</b>	Diff	<b>Best Tm</b>	In Lap	2nd Best
1	62	Phil CHICKEN	Citroen C2 S1600	1600	SM A	4	4:34.157		1:07.422	4	1:08.657
2	93	David BELL	BMW Mini Cooper R5	1600S	SM B	4	4:36.371	2.214	1:08.699	2	1:09.115
3	98	Jonny CHRISP	Citroen Saxo VTS	1600	SM A	4	4:38.579	4.422	1:09.231	3	1:09.279
4	546	Cameron WHITLEY	VW Polo	1900T	SM B	4	4:42.163	8.006	1:09.531	3	1:09.914

**Clerk of the Course** 

Sig: Time:

**Chief Timekeeper: Ian Sharp (SMART Timing)** 

Results available at www.smart-timing.co.uk and www.speedhive.com







Lap

Lap Tm


Race 20 - Supermodified - Heat 3a

**All Classes** 

17/03/2024 14:07

Lap

Time of Day



Diff

Time of Day

Lap Tm

Race (4 Laps) started at 14:16:04							
Lap	Lap Tm	Diff	Time of Day				
(62) Phil CHICKEN							
1			14:17:14.164				
2	1:08.900	+1.478	14:18:23.064				
3	1:08.657	+1.235	14:19:31.721				
4	1:07.422		14:20:39.143				
(93) David BELL							
1			14:17:13.635				
2	1:08.699		14:18:22.334				
3	1:09.115	+0.416	14:19:31.449				
4	1:09.908	+1.209	14:20:41.357				
(98) Jonny CHRISP							

2	1:11.805	+2.574	14:18:25.055				
3	1:09.231		14:19:34.286				
4	1:09.279	+0.048	14:20:43.565				
(546) Cameron WHITLEY							
(546) Car	neron WHITLEY						
(546) Car	neron WHITLEY		14:17:15.492				
<u>·                                      </u>	1:09.914	+0.383	14:17:15.492 14:18:25.406				
1		+0.383					

14:17:13.250

Clerk	of	tha	Cou	rce

Sig: Time:

**Chief Timekeeper: Ian Sharp (SMART Timing)** 

Results available at www.smart-timing.co.uk and www.speedhive.com







Lapchart


All Classes

Race 20 - Supermodified - Heat 3a

Race (4 Laps) started at 14:16:04

Blyton 0.908 miles

17/03/2024 14:07



Competitors	Laps						
		1	2	3	4		
Jonny CHRISP (98)	1	98	93	93	62		
David BELL (93)	2	93	62	62	93		
Phil CHICKEN (62)	3	62	98	98	98		
Cameron WHITLEY (546)	4	546	546	546	546		

**Clerk of the Course** 

Sig: Time:

**Chief Timekeeper: Ian Sharp (SMART Timing)** 

Results available at www.smart-timing.co.uk and www.speedhive.com








Sorted on Laps

**All Classes** 

Blyton 0.908 miles 17/03/2024 14:14

Race 21 - Supermodified - Heat 3b Race (4 Laps) started at 14:22:46



Pos	No.	Name	Make/Model	СС	Class (Laps	Total Tm	Diff	Best Tm	In Lap	2nd Best
1	219	Gary COOK	Ford Fiesta ST Mk6	2000	SM B <b>4</b>	4:33.796		1:08.058	3	1:08.168
2	326	Corey PADGETT	Citroen C2 S1600	1600	SM A <b>4</b>	4:34.687	0.891	1:08.057	4	1:08.375
3	48	Todd CROOKS	BMW Mini Cooper S	1600T	SM C <b>4</b>	4:35.480	1.684	1:07.746	4	1:07.926
4	2	Richard MOORE	Mercedes SLK V8	4000	SM C <b>4</b>	4:40.099	6.303	1:08.122	3	1:08.527
5	79	Steven RATTUE	MG ZR Turbo	1800T	SM C <b>4</b>	4:53.468	19.672	1:10.993	3	1:11.100

**Clerk of the Course** 

Sig: Time:

**Chief Timekeeper: Ian Sharp (SMART Timing)** 

Results available at www.smart-timing.co.uk and www.speedhive.com








Race 21 - Supermodified - Heat 3b

**All Classes** 

17/03/2024 14:14



Race (4 Laps) started at 14:22:46

Lap	Lap Tm	Diff	Time of Day	Lap	Lap Tm	Diff	Time of Day	Lap	Lap Tm	Diff	Time of Day
(219) Gary	COOK										
1			14:23:54.728								
2	1:09.273	+1.215	14:25:04.001								
3	1:08.058		14:26:12.059								
4	1:08.168	+0.110	14:27:20.227								
(326) Core	y PADGETT										
1			14:23:55.951								
2	1:08.375	+0.318	14:25:04.326								
3	1:08.735	+0.678	14:26:13.061								
4	1:08.057		14:27:21.118								
(48) Todd C	CROOKS										
1			14:23:57.404								
2	1:07.926	+0.180	14:25:05.330								
3	1:08.835	+1.089	14:26:14.165								
4	1:07.746		14:27:21.911								
(2) Richard	I MOORE										
1			14:23:52.590								
2	1:17.291	+9.169	14:25:09.881								
3	1:08.122		14:26:18.003								
4	1:08.527	+0.405	14:27:26.530								
(79) Stever	n RATTUE										
1			14:24:04.305								
2	1:13.501	+2.508	14:25:17.806								
3	1:10.993		14:26:28.799								
4	1:11.100	+0.107	14:27:39.899								

**Clerk of the Course** 

Sig: Time:

**Chief Timekeeper: Ian Sharp (SMART Timing)** 

Results available at www.smart-timing.co.uk and www.speedhive.com







Lapchart


**All Classes** 

Race 21 - Supermodified - Heat 3b

Race (4 Laps) started at 14:22:46

Blyton 0.908 miles

17/03/2024 14:14



Competitors		Laps						
		1	2	3	4			
Richard MOORE (2)	1	2	219	219	219			
Gary COOK (219)	2	219	326	326	326			
Corey PADGETT (326)	3	326	48	48	48			
Todd CROOKS (48)	4	48	2	2	2			
Steven RATTUE (79)	5	79	79	79	79			

**Clerk of the Course** 

Sig: Time:

**Chief Timekeeper: Ian Sharp (SMART Timing)** 

Results available at www.smart-timing.co.uk and www.speedhive.com








All Classes

**Supermodified - Heat 3** 



Pos	No.	Name	Make/Model	CC	Class Laps	Total Tm	Diff
1	219	Gary COOK	Ford Fiesta ST Mk6	2000	SM B <b>4</b>	4:33.796	
2	62	Phil CHICKEN	Citroen C2 S1600	1600	SM A <b>4</b>	4:34.157	0.361
3	326	Corey PADGETT	Citroen C2 S1600	1600	SM A <b>4</b>	4:34.687	0.891
4	48	Todd CROOKS	BMW Mini Cooper S	1600T	SM C 4	4:35.480	1.684
5	93	David BELL	BMW Mini Cooper R53	1600S	SM B <b>4</b>	4:36.371	2.575
6	98	Jonny CHRISP	Citroen Saxo VTS	1600	SM A <b>4</b>	4:38.579	4.783
7	2	Richard MOORE	Mercedes SLK V8	4000	SM C 4	4:40.099	6.303
8	546	Cameron WHITLEY	VW Polo	1900T	SM B <b>4</b>	4:42.163	8.367
9	79	Steven RATTUE	MG ZR Turbo	1800T	SM C 4	4:53.468	19.672

**Clerk of the Course** 

Sig: Time:

**Chief Timekeeper: Ian Sharp (SMART Timing)** 

Results available at www.smart-timing.co.uk and www.speedhive.com








All Classes

**Supermodified - Points** 



Pos	No.	Name	M1. Total Tm	М1.	M2. Total Tm	M2.	M3. Total Tm	М3.	Total points
1	62	Phil CHICKEN	4:27.106	1		80	4:34.157	2	3
2	48	Todd CROOKS	4:30.596	3	4:24.451	1	4:35.480	4	4
3	326	Corey PADGETT	4:28.275	2	4:33.638	3	4:34.687	3	5
4	219	Gary COOK	4:40.309	4	4:34.551	4	4:33.796	1	5
5	546	Cameron WHITLEY	4:40.435	5	4:32.147	2	4:42.163	8	7
6	93	David BELL	4:58.400	7	4:35.178	5	4:36.371	5	10
7	98	Jonny CHRISP	4:44.614	6	4:47.729	7	4:38.579	6	12
8	2	Richard MOORE	5:12.691	9	4:36.637	6	4:40.099	7	13
9	79	Steven RATTUE	5:04.381	8	5:00.469	8	4:53.468	9	16

**Clerk of the Course** 

Sig: Time:

**Chief Timekeeper: Ian Sharp (SMART Timing)** 

Results available at www.smart-timing.co.uk and www.speedhive.com







Sorted on Laps

All Classes

Race 22 - BMW Mini - Heat 3

Blyton 0.908 miles 17/03/2024 14:21

Race (4 Laps) started at 14:29:43

Pos	No.	Name	Make/Model	СС	Class	Laps	Total Tm	Diff	Best Tm	In Lap	2nd Best
1	4	David ELLIS	BMW Mini Cooper R53	1600S	ВМ	4	4:21.817		1:05.867	2	1:06.262
2	611	Lyn LLEWELLYN	BMW Mini Cooper R53	1600S	BM	4	4:22.919	1.102	1:05.591	2	1:05.953
3	69	Harvey HARMAN	BMW Mini Cooper R53	1600S	BM	4	4:25.574	3.757	1:06.316	3	1:06.660
4	51	Wesley WICKENS	BMW Mini Cooper R53	1600S	BM	4	4:28.265	6.448	1:05.508	3	1:05.959
5	744	Alan LAIDLER	BMW Mini Cooper R53	1600S	BM	4	4:37.409	15.592	1:08.563	2	1:09.058
6	77	Ben SAYER	BMW Mini Cooper R53	1600S	BM	4	4:47.260	25.443	1:09.196	4	1:11.364
7	20	Gus GLASS	BMW Mini Cooper R53	1600S	BM	4	4:47.879	26.062	1:09.144	4	1:09.268

**Clerk of the Course** 

Sig: Time:

**Chief Timekeeper: Ian Sharp (SMART Timing)** 

Results available at www.smart-timing.co.uk and www.speedhive.com








All Classes

Race 22 - BMW Mini - Heat 3

Race (4 Laps) started at 14:29:43

Blyton 0.908 miles 17/03/2024 14:21



		tai tea a	t 14:29:43								
Lap	Lap Tm	Diff	Time of Day	Lap	Lap Tm	Diff	Time of Day	Lap	Lap Tm	Diff	Ti
(4) David El	LLIS										
1			14:30:46.835								
2	1:05.867		14:31:52.702								
3	1:06.262	+0.395	14:32:58.964								
4	1:06.475	+0.608	14:34:05.439								
(611) Lyn LL	LEWELLYN										
1			14:30:47.980								
2	1:05.591		14:31:53.571								
3	1:05.953	+0.362	14:32:59.524								
4	1:07.017	+1.426	14:34:06.541								
(69) Harvey	HARMAN										
1			14:30:49.514								
2	1:06.706	+0.390	14:31:56.220								
3	1:06.316		14:33:02.536								
4	1:06.660	+0.344	14:34:09.196								
(51) Wesley	WICKENS										
1			14:30:53.743								
2	1:06.677	+1.169	14:32:00.420								
3	1:05.508		14:33:05.928								
4	1:05.959	+0.451	14:34:11.887								
(744) Alan L	AIDLER										
1			14:30:53.742								
2	1:08.563		14:32:02.305								
3	1:09.058	+0.495	14:33:11.363								
4	1:09.668	+1.105	14:34:21.031								
(77) Ben SA	AYER										
1			14:30:56.686					1			
2	1:13.636	+4.440	14:32:10.322								
3	1:11.364	+2.168	14:33:21.686								
4	1:09.196		14:34:30.882								
(20) Gus GL	LASS										
1			14:31:02.709								
	1:09.268	+0.124	14:32:11.977								
2			14:33:22.357	I				1			
	1:10.380	+1.236	14.33.22.337								

**Clerk of the Course** 

Sig: Time:

**Chief Timekeeper: Ian Sharp (SMART Timing)** 

Results available at www.smart-timing.co.uk and www.speedhive.com







Lapchart


**All Classes** 

Race 22 - BMW Mini - Heat 3

Race (4 Laps) started at 14:29:43

Blyton 0.908 miles

17/03/2024 14:21



Competitors		Lap	s		
		1	2	3	4
David ELLIS (4)	1	4	4	4	4
Lyn LLEWELLYN (611)	2	611	611	611	611
Harvey HARMAN (69)	3	69	69	69	69
Alan LAIDLER (744)	4	744	51	51	51
Wesley WICKENS (51)	5	51	744	744	744
Ben SAYER (77)	6	77	77	77	77
Gus GLASS (20)	7	20	20	20	20

**Clerk of the Course** 

Sig: Time: Chief Timekeeper: Ian Sharp (SMART Timing)

Results available at www.smart-timing.co.uk and www.speedhive.com







Blyton 0.908 miles

## **BTRDA Clubmans Rallycross - Round 1**

All Classes

**BMW Mini - Points** 

Pos	No.	Name	R1. Total Tm	R1.	R2. Total Tm	R2.	R3. Total Tm	R3.	Total points
1	4	David ELLIS	4:40.252	5	4:27.298	1	4:21.817	1	2
2	611	Lyn LLEWELLYN	4:31.792	2	4:30.001	3	4:22.919	2	4
3	77	Ben SAYER	4:25.314	1	4:46.600	5	4:47.260	6	6
4	69	Harvey HARMAN	4:33.697	3	4:45.743	4	4:25.574	3	6
5	51	Wesley WICKENS	4:37.556	4	4:29.329	2	4:28.265	4	6
6	744	Alan LAIDLER	4:48.321	6	4:48.924	6	4:37.409	5	11
7	20	Gue GLASS		80	4.40 441	7	4.47 870	7	14

**Clerk of the Course** 

Sig: Time:

**Chief Timekeeper: Ian Sharp (SMART Timing)** 

Results available at www.smart-timing.co.uk and www.speedhive.com








Sorted on Laps

All Classes Blyton 0.908 miles

Race 23 - FIA Cross Car - Heat 3a 17/03/2024 14:28

Race (4 Laps) started at 14:42:42



Pos	No.	Name	Make/Model	CC	Class	Laps	<b>Total Tm</b>	Diff	Best Tm	In Lap	2nd Best
1	6	Jack NEWMAN	FIA Speedcar Wonder	850	CC	4	4:05.940		1:01.667	4	1:02.304
2	721	Gareth GREER	FIA Speedcar Wonder	850	CC	4	4:11.300	5.360	1:02.686	3	1:03.675
3	73	Max WEATHERLY	FIA LifeLive TN5	850	CC	4	4:21.575	15.635	1:04.598	2	1:06.240
4	29	Liam McMULLAN	FIA Speedcar Wonder	850	CC	4	4:24.109	18.169	1:02.890	3	1:04.513
5	47	Dom FLITNEY	FIA LifeLive TN5	850	CC	4	4:31.262	25.322	1:04.929	2	1:07.517

#### **Announcements**

Car No.47 - Racetime includes 5 second Jump Start penalty

**Clerk of the Course** 

Sig: Time:

**Chief Timekeeper: Ian Sharp (SMART Timing)** 

Results available at www.smart-timing.co.uk and www.speedhive.com



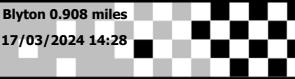




Race 23 - FIA Cross Car - Heat 3a

**All Classes** 

17/03/2024 14:28



Race	(4 Laps) s	tarted a	t 14:42:42									
Lap	Lap Tm	Diff	Time of Day	Lap	Lap Tm	Diff	Time of Day	1	Lap	Lap Tm	Diff	Time of Day
(6) Jack NE	EWMAN											
1			14:43:41.854									
2	1:02.600	+0.933	14:44:44.454									
3	1:02.304	+0.637	14:45:46.758									
4	1:01.667		14:46:48.425									
(721) Gare	th GREER											
1			14:43:42.859									
2	1:04.565	+1.879	14:44:47.424									
3	1:02.686		14:45:50.110									
4	1:03.675	+0.989	14:46:53.785									
(73) Max V	VEATHERLY											
1			14:43:46.117									
2	1:04.598		14:44:50.715									
3	1:07.105	+2.507	14:45:57.820									
4	1:06.240	+1.642	14:47:04.060									
(29) Liam N	McMULLAN											
1			14:43:51.943									
2	1:07.248	+4.358	14:44:59.191									
3	1:02.890		14:46:02.081									
4	1:04.513	+1.623	14:47:06.594									
(47) Dom F	FLITNEY											
1			14:43:45.207									
2	1:04.929		14:44:50.136									
3	1:07.517	+2.588	14:45:57.653									
4	1:11.094	+6.165	14:47:08.747									

**Clerk of the Course** 

Sig: Time:

**Chief Timekeeper: Ian Sharp (SMART Timing)** 

Results available at www.smart-timing.co.uk and www.speedhive.com







Lapchart


**All Classes** 

Race 23 - FIA Cross Car - Heat 3a

Race (4 Laps) started at 14:42:42

Blyton 0.908 miles

17/03/2024 14:28



Competitors		Lap	s		
		1	2	3	4
Jack NEWMAN (6)	1	6	6	6	6
Gareth GREER (721)	2	721	721	721	721
Dom FLITNEY (47)	3	47	47	47	73
Max WEATHERLY (73)	4	73	73	73	29
Liam McMULLAN (29)	5	29	29	29	47

**Clerk of the Course** 

Sig: Time:

**Chief Timekeeper: Ian Sharp (SMART Timing)** 

Results available at www.smart-timing.co.uk and www.speedhive.com







Sorted on Laps

All Classes Blyton 0.908 miles

Race 24 - FIA Cross Car - Heat 3b 17/03/2024 14:35

Race (4 Laps) started at 14:49:17

Pos	No.	Name	Make/Model	CC	Class	Laps	<b>Total Tm</b>	Diff	Best Tm	In Lap	2nd Best
1	55	Richard REES	FIA Mygale	850	CC	4	4:03.722		1:01.040	2	1:01.523
2	581	David KANE	FIA MV Racing	600	CC	4	4:10.661	6.939	1:01.931	2	1:03.438
3	111	Will BUTLER	FIA YaCarCross SXC	600	CC	4	4:16.464	12.742	1:03.854	3	1:04.225
4	424	Ethan ROUSE	FIA LifeLive TN11	850	CC	4	4:18.005	14.283	1:03.671	3	1:04.132
5	32	Stephen BURKE	FIA YaCarCross SXC	600	CC	4	4:32.675	28.953	1:06.422	4	1:07.316
6	56	Ansko PITKANEN	FIA LifeLive TN5	850	CC	4	4:38.918	35.196	1:09.384	2	1:09.458

**Clerk of the Course** 

Sig: Time:

**Chief Timekeeper: Ian Sharp (SMART Timing)** 

Results available at www.smart-timing.co.uk and www.speedhive.com








Race 24 - FIA Cross Car - Heat 3b

**All Classes** 

Pace (4 Lans) started at 14:40:17

Blyton 0.908 miles 17/03/2024 14:35



Race	(4 Laps) s	tarted a	t 14:49:17								
Lap	Lap Tm	Diff	Time of Day	Lap	Lap Tm	Diff	Time of Day	Lap	Lap Tm	Diff	Time of Day
(55) Richar	rd REES										
1			14:50:16.791								
2	1:01.040		14:51:17.831								
3	1:01.632	+0.592	14:52:19.463								
4	1:01.523	+0.483	14:53:20.986								
(581) David	d KANE										
1			14:50:18.524								
2	1:01.931		14:51:20.455								
3	1:04.032	+2.101	14:52:24.487								
4	1:03.438	+1.507	14:53:27.925								
(111) Will B	BUTLER										
1			14:50:21.169								
2	1:04.480	+0.626	14:51:25.649								
3	1:03.854		14:52:29.503								
4	1:04.225	+0.371	14:53:33.728								
(424) Ethar	n ROUSE										
1			14:50:22.900								
2	1:04.132	+0.461	14:51:27.032								
3	1:03.671		14:52:30.703								
4	1:04.566	+0.895	14:53:35.269								
(32) Stephe	en BURKE										
1			14:50:27.363								
2	1:08.838	+2.416	14:51:36.201								
3	1:07.316	+0.894	14:52:43.517								
4	1:06.422		14:53:49.939								
(56) Ansko	PITKANEN										
1			14:50:26.035								
2	1:09.384		14:51:35.419								
3	1:11.305	+1.921	14:52:46.724								
4	1:09.458	+0.074	14:53:56.182								

**Clerk of the Course** 

Sig: Time:

**Chief Timekeeper: Ian Sharp (SMART Timing)** 

Results available at www.smart-timing.co.uk and www.speedhive.com







Lapchart


All Classes

Race 24 - FIA Cross Car - Heat 3b

Race (4 Laps) started at 14:49:17

Blyton 0.908 miles

17/03/2024 14:35



Competitors		Lap	s		
		1	2	3	4
Richard REES (55)	1	55	55	55	55
David KANE (581)	2	581	581	581	581
Will BUTLER (111)	3	111	111	111	111
Ethan ROUSE (424)	4	424	424	424	424
Ansko PITKANEN (56)	5	56	56	32	32
Stephen BURKE (32)	6	32	32	56	56

**Clerk of the Course** 

Sig: Time:

**Chief Timekeeper: Ian Sharp (SMART Timing)** 

Results available at www.smart-timing.co.uk and www.speedhive.com







All Classes

FIA Cross Car - Heat 3



Pos	No.	Name	Make/Model	СС	Class	Laps	Total Tm	Diff
1	55	Richard REES	FIA Mygale	850	CC	4	4:03.722	
2	6	Jack NEWMAN	FIA Speedcar Wonder	850	CC	4	4:05.940	2.218
3	581	David KANE	FIA MV Racing	600	CC	4	4:10.661	6.939
4	721	<b>Gareth GREER</b>	FIA Speedcar Wonder	850	CC	4	4:11.300	7.578
5	111	Will BUTLER	FIA YaCarCross SXC	600	CC	4	4:16.464	12.742
6	424	Ethan ROUSE	FIA LifeLive TN11	850	CC	4	4:18.005	14.283
7	73	Max WEATHERLY	FIA LifeLive TN5	850	CC	4	4:21.575	17.853
8	29	Liam McMULLAN	FIA Speedcar Wonder	850	CC	4	4:24.109	20.387
9	47	Dom FLITNEY	FIA LifeLive TN5	850	CC	4	4:31.262	27.540
10	32	Stephen BURKE	FIA YaCarCross SXC	600	CC	4	4:32.675	28.953
11	56	Ansko PITKANEN	FIA LifeLive TN5	850	CC	4	4:38.918	35.196

**Clerk of the Course** 

Sig: Time:

**Chief Timekeeper: Ian Sharp (SMART Timing)** 

Results available at www.smart-timing.co.uk and www.speedhive.com





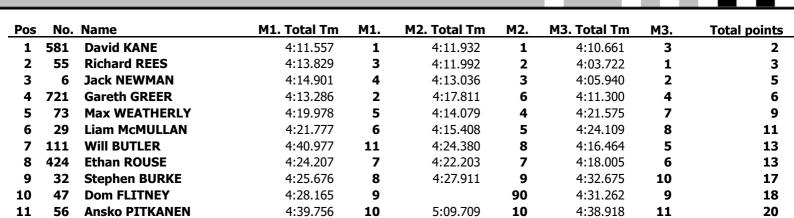


**Blyton 0.908 miles** 

#### **BTRDA Clubmans Rallycross - Round 1**

All Classes

**FIA Cross Car - Points** 



**Clerk of the Course** 

Sig: Time:

**Chief Timekeeper: Ian Sharp (SMART Timing)** 

Results available at www.smart-timing.co.uk and www.speedhive.com









**Sorted on Laps** 

**All Classes** 

Race 25 - Production - Heat 3

Race (4 Laps) started at 14:55:21

Blyton 0	.908 mil	es			=
17/03/2	2024 14:4	12 _	 ■_	■_	
17,03,2	2027 17				

Pos	No.	Name	Make/Model	СС	Class	Laps	Total Tm	Diff	Best Tm	In Lap	2nd Best
1	100	Mark HENRY	Alfa Romeo 147	2000	РС В	4	4:27.143		1:07.138	4	1:07.388
2	218	Alex FLETCHER	Honda Civic Type R	2000	PC B	4	4:30.850	3.707	1:07.589	4	1:07.810
3	626	Martin PETERS	Citreon Saxo VTS	1600 1	PC A	4	4:31.677	4.534	1:07.745	3	1:07.937
4	88	Daniel GRIFFITHS	Citroen C2 VTS	1600 1	PC A	4	4:40.140	12.997	1:09.414	3	1:09.566

**Clerk of the Course** 

Time: Sig:

**Chief Timekeeper: Ian Sharp (SMART Timing)** 

Results available at www.smart-timing.co.uk and www.speedhive.com









Lapchart


All Classes

Race 25 - Production - Heat 3

Race (4 Laps) started at 14:55:21

Blyton 0.908 miles

17/03/2024 14:42



Competitors		Lap	s		
		1	2	3	4
Mark HENRY (100)	1	100	100	100	100
Alex FLETCHER (218)	2	218	218	218	218
Martin PETERS (626)	3	626	626	626	626
Daniel GRIFFITHS (88)	4	88	88	88	88

**Clerk of the Course** 

Sig: Time:

**Chief Timekeeper: Ian Sharp (SMART Timing)** 

Results available at www.smart-timing.co.uk and www.speedhive.com










Race 25 - Production - Heat 3

**All Classes** 

Race (4 Laps) started at 14:55:21

17/03/202



•											
Lap	Lap Tm	Diff	Time of Day	Lap	Lap Tm	Diff	Time of Day	Lap	Lap Tm	Diff	Time of D
(100) Mark	HENRY										
1			14:56:26.114								
2	1:07.508	+0.370	14:57:33.622								
3	1:07.388	+0.250	14:58:41.010								
4	1:07.138		14:59:48.148								
(218) Alex F	FLETCHER										
1			14:56:28.541								
2	1:07.810	+0.221	14:57:36.351								
3	1:07.915	+0.326	14:58:44.266								
4	1:07.589		14:59:51.855								
(626) Martin	n PETERS										
1			14:56:28.879								
2	1:08.121	+0.376	14:57:37.000								
3	1:07.745		14:58:44.745								
4	1:07.937	+0.192	14:59:52.682								
(88) Daniel	GRIFFITHS										
1			14:56:30.490								
2	1:11.675	+2.261	14:57:42.165								
3	1:09.414		14:58:51.579								
4	1:09.566	+0.152	15:00:01.145								

**Clerk of the Course** 

Sig: Time:

**Chief Timekeeper: Ian Sharp (SMART Timing)** 

Results available at www.smart-timing.co.uk and www.speedhive.com









Blyton 0.908 miles

## **BTRDA Clubmans Rallycross - Round 1**

All Classes

**Production - Points** 

Pos	No.	Name	R1. Total Tm	R1.	R2. Total Tm	R2.	R3. Total Tm	R3.	Total points
1	100	Mark HENRY	4:39.388	2	4:40.374	3	4:27.143	1	3
2	218	Alex FLETCHER	4:44.673	3	4:38.705	1	4:30.850	2	3
3	626	Martin PETERS	4:37.633	1	4:39.782	2	4:31.677	3	3
4	88	Daniel GRIFFITHS	5:10.819	4	4:47.400	4	4:40.140	4	8

**Clerk of the Course** 

Sig: Time:

**Chief Timekeeper: Ian Sharp (SMART Timing)** 

Results available at www.smart-timing.co.uk and www.speedhive.com







Sorted on Laps


All Classes

Race 26 - Classic - Heat 3

Race (4 Laps) started at 15:02:02

Blyton 0.908 miles

17/03/2024 14:49



Pos	No.	Name	Make/Model	CC	Class	Laps	<b>Total Tm</b>	Diff	Best Tm	In Lap	2nd Best
1	183	Jamie McBAIN	Peugeot 205 GTi	2000	СВ	4	4:27.211		1:06.008	2	1:06.688
2	91	Allan TAPSCOTT	Ford Escort Mk2	2000	СВ	4	4:27.576	0.365	1:06.500	4	1:06.641
3	22	Dan SWAYLAND	Ford Escort Mk1	1600	CA	4	4:28.888	1.677	1:06.690	4	1:07.012
4	24	Thomas EDMUNDS	Vauxhall Corsa B	1600	СВ	4	4:30.034	2.823	1:06.433	4	1:06.774
5	12	Marc JONES	Toyota MR2	2000T	CC	4	4:38.943	11.732	1:05.840	2	1:08.919
6	422	Helen CROOKS	Classic Mini	1275	CA	4	5:03.877	36.666	1:14.476	3	1:14.930

#### **Announcements**

Car No.422 - Racetime includes 5 second Jump Start penalty

**Clerk of the Course** 

Sig: Time:

**Chief Timekeeper: Ian Sharp (SMART Timing)** 

Results available at www.smart-timing.co.uk and www.speedhive.com







**All Classes** 

Race 26 - Classic - Heat 3

17/03/2024 14:49



Time of Day

Race (	(4 Laps) s	tarted a	t 15:02:02								
Lap	Lap Tm	Diff	Time of Day	Lap	Lap Tm	Diff	Time of Day	1	Lap	Lap Tm	D
(183) Jamie	e McBAIN										
1			15:03:08.882								
2	1:06.008		15:04:14.890								
3	1:08.096	+2.088	15:05:22.986								
4	1:06.688	+0.680	15:06:29.674								
(91) Allan T	APSCOTT										
1			15:03:09.186								
2	1:06.641	+0.141	15:04:15.827								
3	1:07.712	+1.212	15:05:23.539								
4	1:06.500		15:06:30.039								
(22) Dan S\	WAYLAND										
1			15:03:10.236								
2	1:07.413	+0.723	15:04:17.649								
3	1:07.012	+0.322	15:05:24.661								
4	1:06.690		15:06:31.351								
(24) Thoma	s EDMUNDS										
1			15:03:11.844								
2	1:06.774	+0.341	15:04:18.618								
3	1:07.446	+1.013	15:05:26.064								
4	1:06.433		15:06:32.497								
(12) Marc J	ONES										
1			15:03:06.453								
2	1:05.840		15:04:12.293								
3	1:20.194	+14.354	15:05:32.487								
4	1:08.919	+3.079	15:06:41.406								
(422) Helen	CROOKS										
1			15:03:16.674								
2	1:15.260	+0.784	15:04:31.934								
3	1:14.476		15:05:46.410								
4	1:14.930	+0.454	15:07:01.340								

**Clerk of the Course** 

Sig: Time:

**Chief Timekeeper: Ian Sharp (SMART Timing)** 

Results available at www.smart-timing.co.uk and www.speedhive.com








Lapchart

**All Classes** 

Race 26 - Classic - Heat 3

Race (4 Laps) started at 15:02:02

Blyton 0.908 miles



Competitors		Lap	s		
		1	2	3	4
Marc JONES (12)	1	12	12	183	183
Jamie McBAIN (183)	2	183	183	91	91
Allan TAPSCOTT (91)	3	91	91	22	22
Dan SWAYLAND (22)	4	22	22	24	24
Thomas EDMUNDS (24)	5	24	24	12	12
Helen CROOKS (422)	6	422	422	422	422

**Clerk of the Course** 

Sig: Time: **Chief Timekeeper: Ian Sharp (SMART Timing)** 

Results available at www.smart-timing.co.uk and www.speedhive.com





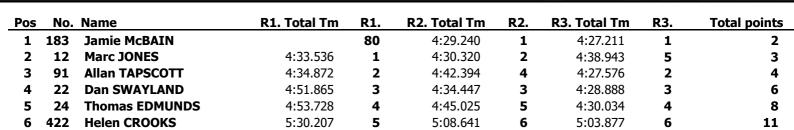


Blyton 0.908 miles

#### **BTRDA Clubmans Rallycross - Round 1**

All Classes

**Classics - Points** 



**Clerk of the Course** 

Sig: Time:

**Chief Timekeeper: Ian Sharp (SMART Timing)** 

Results available at www.smart-timing.co.uk and www.speedhive.com







Sorted on Laps


All Classes

Race 27 - Juniors - Heat 3

Race (4 Laps) started at 15:08:59

Blyton 0.908 miles

17/03/2024 14:56



Pos	No.	Name	Make/Model	СС	Class	Laps	Total Tm	Diff	Best Tm	In Lap	2nd Best
1	444	Benjamin BARTLETT	Suzuki Swift	1300	J	4	4:44.933		1:10.843	4	1:11.464
2	244	Tighe WRATTEN	Suzuki Swift	1300	J	4	4:45.839	0.906	1:11.071	4	1:11.499
3	119	Teddie MacPHERSON	Suzuki Swift	1300	J	4	4:52.399	7.466	1:12.710	3	1:13.035
4	707	Elliott FEWSTER	Suzuki Swift	1300	J	4	4:53.387	8.454	1:11.831	2	1:14.784
5	999	Hayden HARRISS	Suzuki Swift	1300	J	4	4:55.861	10.928	1:12.132	3	1:13.919

**Clerk of the Course** 

Sig: Time:

**Chief Timekeeper: Ian Sharp (SMART Timing)** 

Results available at www.smart-timing.co.uk and www.speedhive.com








**All Classes** 

Race 27 - Juniors - Heat 3

Race (4 Laps) started at 15:08:59

Blyton 0.908 miles



	• • •	ar cou u	12.00.39								
Lap	Lap Tm	Diff	Time of Day	Lap	Lap Tm	Diff	Time of Day	Lap	Lap Tm	Diff	
(444) Benia	amin BARTLETT										
1			15:10:10.080								
2	1:11.922	+1.079	15:11:22.002								
3	1:11.464	+0.621	15:12:33.466								
4	1:10.843		15:13:44.309								
(244) Tighe	WRATTEN										
1			15:10:10.453								
2	1:12.192	+1.121	15:11:22.645								
3	1:11.499	+0.428	15:12:34.144								
4	1:11.071		15:13:45.215								
(119) Teddi	ie MacPHERSON										
1			15:10:12.510								
2	1:13.520	+0.810	15:11:26.030								
3	1:12.710		15:12:38.740								
4	1:13.035	+0.325	15:13:51.775								
(707) Elliot	t FEWSTER										
1			15:10:11.172								
2	1:11.831		15:11:23.003								
3	1:14.976	+3.145	15:12:37.979								
4	1:14.784	+2.953	15:13:52.763								
(999) Hayd	len HARRISS										
1			15:10:13.469								
		+1.787	15:11:27.388								
2	1:13.919										
•	1:13.919 1:12.132 1:15.717	+3.585	15:12:39.520								

**Clerk of the Course** 

Sig: Time:

**Chief Timekeeper: Ian Sharp (SMART Timing)** 

Results available at www.smart-timing.co.uk and www.speedhive.com





Lapchart


**All Classes** 

Race 27 - Juniors - Heat 3

Race (4 Laps) started at 15:08:59

Blyton 0.908 miles

17/03/2024 14:56



Competitors		Lap	s		
		1	2	3	4
Benjamin BARTLETT (444)	1	444	444	444	444
Tighe WRATTEN (244)	2	244	244	244	244
Elliott FEWSTER (707)	3	707	707	707	119
Teddie MacPHERSON (119)	4	119	119	119	707
Havden HARRISS (999)	5	999	999	999	999

**Clerk of the Course** 

Sig: Time:

**Chief Timekeeper: Ian Sharp (SMART Timing)** 

Results available at www.smart-timing.co.uk and www.speedhive.com







All Classes Blyton 0.908 miles

**Juniors - Points** 

Pos	No.	Name	R1. Total Tm	R1.	R2. Total Tm	R2.	R3. Total Tm	R3.	Total points
1	444	Benjamin BARTLETT	4:53.784	1	KEI TOGGI TIII	80	4:44.933	1	2
2	244	Tighe WRATTEN	4:55.344	2	4:56.331	1	4:45.839	2	3
3	119	Teddie MacPHERSON	4:57.952	3	5:05.286	3	4:52.399	3	6
4	707	Elliott FEWSTER	5:02.940	5	5:03.293	2	4:53.387	4	6
5	999	Havden HARRISS	4.59 944	4	5:16 132	4	4.55 861	5	8

**Clerk of the Course** 

Sig: Time:

**Chief Timekeeper: Ian Sharp (SMART Timing)** 

Results available at www.smart-timing.co.uk and www.speedhive.com







**Sorted on Laps** 

1:05.222

1:08.759

**All Classes** 

**Stephen BURKE** 

**Ansko PITKANEN** 

1 2

3

32

**56** 

**Blyton 0.908 miles** 17/03/2024 15:30 Race 28 - FIA Cross Car - B Final

FIA YaCarCross SXC

FIA LifeLive TN5

Rad	ce (5 I	Laps) started at 15	:26:18						60	G.	
Pos	No.	Name	Make/Model	СС	Class	Laps	Total Tm	Diff	Best Tm	In Lap	2nd Best
1	47	Dom FLITNEY	FIA LifeLive TN5	850	CC	5	5:22.120		1:02.744	4	1:04.194

CC

CC

5:38.566

5:44.500

16.446

22.380

**1:04.106** 3

**1:07.745** 3

600

850

Car No's 32 & 47 - Racetime includes 5 second time penalty - Two wheels off

**Clerk of the Course** 

Sig: Time:

**Chief Timekeeper: Ian Sharp (SMART Timing)** 

Results available at www.smart-timing.co.uk and www.speedhive.com








**All Classes** 

Race 28 - FIA Cross Car - B Final

Race (5 Laps) started at 15:26:18

Blyton 0.908 miles 17/03/2024 15:30



Lap	Lap Tm	Diff	Time of Day	Lap	Lap Tm	Diff	Time of Day	Lap	Lap Tm	Diff	Time of D
(47) Dom F	FLITNEY										
1			15:27:19.643								
2	1:04.194	+1.450	15:28:23.837								
3	1:05.116	+2.372	15:29:28.953								
4	1:02.744		15:30:31.697								
5	1:04.307	+1.563	15:31:36.004								
(32) Steph	en BURKE										
1			15:27:23.072								
2	1:06.906	+2.800	15:28:29.978								
3	1:04.106		15:29:34.084								
4	1:05.222	+1.116	15:30:39.306								
5	1:13.144	+9.038	15:31:52.450								
(56) Ansko	PITKANEN										
1			15:27:26.065								
2	1:08.759	+1.014	15:28:34.824								
3	1:07.745		15:29:42.569								
4	1:10.373	+2.628	15:30:52.942								
5	1:10.442	+2.697	15:32:03.384								

**Clerk of the Course** 

Sig: Time:

**Chief Timekeeper: Ian Sharp (SMART Timing)** 

Results available at www.smart-timing.co.uk and www.speedhive.com







Lapchart


**All Classes** 

Race 28 - FIA Cross Car - B Final

Race (5 Laps) started at 15:26:18

Blyton 0.908 miles

17/03/2024 15:30



Competitors		Lap	s			
		1	2	3	4	5
Dom FLITNEY (47)	1	47	47	47	47	47
Stephen BURKE (32)	2	32	32	32	32	32
Ansko PITKANEN (56)	3	56	56	56	56	56

**Clerk of the Course** 

Sig: Time:

**Chief Timekeeper: Ian Sharp (SMART Timing)** 

Results available at www.smart-timing.co.uk and www.speedhive.com







Sorted on Laps

All Classes Blyton 0.908 miles

Race 29 - Modified 4x4 - A Final - AMENDED RESULT

17/03/2024 15:40

Race (6 Laps) started at 15:34:25

Pos	No.	Name	Make/Model	CC	Class (	Laps	Total Tm	Diff	Best Tm	In Lap	2nd Best
Not c	lassifie	ed									
DNF	15	Max LANGMAID	BMW Mini All4	1600T	M4 B	1	1:04.346	DNF		0	
DQ	888	Tomasz RAMANUASKAS	Mitsubishi Lancer Evo	2000T	M4 A	5	5:55.224	DQ	1:07.444	3	1:12.302

#### **Announcements**

AMENDED RESULT - Car No.888 Disqualified - Q12.21.4 Causing a collision

**Clerk of the Course** 

Sig: Time:

**Chief Timekeeper: Ian Sharp (SMART Timing)** 

Results available at www.smart-timing.co.uk and www.speedhive.com





**All Classes** 

Lap



Lap

Lap Tm



## **BTRDA Clubmans Rallycross - Round 1**

Diff


Race 29 - Modified 4x4 - A Final - AMENDED RESULT

Time of Day

17/03/2024 15:40

Lap

Time of Day



Diff

Time of Day

Lap Tm

Race (6 Laps) started at 15:34:25

Lap Tm

(15) Max LANGMAID											
1			15:35:30.211								
(888) Tomasz RAMANUASKAS											
1			15:35:29.687								
2	1:12.302	+4.858	15:36:41.989								
3	1:07.444		15:37:49.433								
4	1:15.223	+7.779	15:39:04.656								
5	1:16.433	+8.989	15:40:21.089								

**Clerk of the Course** Time: Sig:

**Chief Timekeeper: Ian Sharp (SMART Timing)** 

Results available at www.smart-timing.co.uk and www.speedhive.com







Lapchart

**All Classes** 

Race 29 - Modified 4x4 - A Final - AMENDED RESULT

17/03/2024 15:40

Blyton 0.908 miles



Competitors

Laps

1 888 888 888 888 888

Tomasz RAMANUASKAS (888) 2 15 Max LANGMAID (15)

Race (6 Laps) started at 15:34:25

**Clerk of the Course** 

Sig: Time:

**Chief Timekeeper: Ian Sharp (SMART Timing)** 

Results available at www.smart-timing.co.uk and www.speedhive.com








**Sorted on Laps** 

Race 30 - Supermodified - A FInal

**All Classes** 

17/03/2024 15:50

Race (6 Laps) started at 15:46:00



Pos	No.	Name	Make/Model	CC	Class	Laps	Total Tm	Diff	Best Tm	In Lap	2nd Best
1	48	Todd CROOKS	BMW Mini Cooper S	1600T	SM C	6	6:31.787	_	1:04.691	2	1:04.754
2	93	David BELL	BMW Mini Cooper R5	1600S	SM B	6	6:40.743	8.956	1:06.356	3	1:06.620
3	62	Phil CHICKEN	Citroen C2 S1600	1600	SM A	6	6:41.261	9.474	1:05.242	3	1:05.379
4	326	Corey PADGETT	Citroen C2 S1600	1600	SM A	6	6:51.846	20.059	1:06.501	6	1:08.052
5	546	Cameron WHITLEY	VW Polo	1900T	SM B	6	6:52.461	20.674	1:06.712	6	1:07.374
6	98	Jonny CHRISP	Citroen Saxo VTS	1600	SM A	6	7:01.565	29.778	1:08.823	6	1:09.103
Not classified		ed									
DNF	219	Gary COOK	Ford Fiesta ST Mk6	2000	SM B	5	5:54.533	DNF	1:10.139	3	1:10.271
DNF	2	Richard MOORE	Mercedes SLK V8	4000	SM C	3	3:34.072	DNF	1:11.140	3	1:11.685
DNF	79	Steven RATTUE	MG ZR Turbo	1800T	SM C			DNF		0	

**Clerk of the Course** 

Sig: Time:

**Chief Timekeeper: Ian Sharp (SMART Timing)** 

Results available at www.smart-timing.co.uk and www.speedhive.com

Printed: 18/03/2024 17:36:24







Diff

Time of Day

# **BTRDA Clubmans Rallycross - Round 1**

Lap

Lap Tm

Race 30 - Supermodified - A FInal

**All Classes** 

Blyton 0.908 miles 17/03/2024 15:50

Lap

Time of Day



Lap Tm

Race (	6 Laps)	started	at 15:46:00
Lap	Lap Tm	Diff	Time of Day
(48) Todd Cl	ROOKS		
1			15:47:05.402
2	1:04.691		15:48:10.093
3	1:04.754	+0.063	15:49:14.847
4	1:05.487	+0.796	15:50:20.334
5	1:05.860	+1.169	15:51:26.194
6	1:05.870	+1.179	15:52:32.064
(93) David B	ELL		
1			15:47:05.933
2	1:06.620	+0.264	15:48:12.553
3	1:06.356		15:49:18.909
4	1:07.903	+1.547	15:50:26.812
5	1:07.493	+1.137	15:51:34.305
6	1:06.715	+0.359	15:52:41.020
(62) Phil CH	ICKEN		
1			15:47:08.767
2	1:05.379	+0.137	15:48:14.146
3	1:05.242		15:49:19.388
4	1:07.818	+2.576	15:50:27.206
5	1:08.625	+3.383	15:51:35.831
6	1:05.707	+0.465	15:52:41.538
(326) Corey	PADGETT		
1			15:47:10.044
2	1:09.646	+3.145	15:48:19.690
3	1:08.052	+1.551	15:49:27.742
4	1:08.589	+2.088	15:50:36.331
5	1:09.291	+2.790	15:51:45.622
6	1:06.501		15:52:52.123
(546) Came	on WHITLEY		
1			15:47:10.602
2	1:11.021	+4.309	15:48:21.623
3	1:08.730	+2.018	15:49:30.353
4	1:07.374	+0.662	15:50:37.727
5	1:08.299	+1.587	15:51:46.026
6	1:06.712		15:52:52.738
(98) Jonny C	CHRISP		
1			15:47:09.411
2	1:11.927	+3.104	15:48:21.338
3	1:12.342	+3.519	15:49:33.680
4	1:09.103	+0.280	15:50:42.783
5	1:10.236	+1.413	15:51:53.019
6	1:08.823		15:53:01.842
(219) Gary (	соок		
1			15:47:12.246
2	1:10.271	+0.132	15:48:22.517
3	1:10.139		15:49:32.656
4	1:11.295	+1.156	15:50:43.951
5	1:10.859	+0.720	15:51:54.810
(2) Richard I	MOORE		
1			15:47:11.524
2	1:11.685	+0.545	15:48:23.209

**Clerk of the Course** Sig: Time: **Chief Timekeeper: Ian Sharp (SMART Timing)** 

Printed: 18/03/2024 17:36:35

1:11.140

Results available at www.smart-timing.co.uk and www.speedhive.com

15:49:34.349







Lapchart


**All Classes** 

Race 30 - Supermodified - A FInal

Race (6 Laps) started at 15:46:00

Blyton 0.908 miles

17/03/2024 15:50



Competitors							
		1	2	3	4	5	6
Todd CROOKS (48)	1	48	48	48	48	48	48
David BELL (93)	2	93	93	93	93	93	93
Phil CHICKEN (62)	3	62	62	62	62	62	62
Jonny CHRISP (98)	4	98	326	326	326	326	326
Corey PADGETT (326)	5	326	98	546	546	546	546
Cameron WHITLEY (546)	6	546	546	219	98	98	98
Richard MOORE (2)	7	2	219	98	219	219	
Gary COOK (219)	8	219	2	2	_		
-	9						

**Clerk of the Course** 

Sig:

Time: **Chief Timekeeper: Ian Sharp (SMART Timing)** 

Results available at www.smart-timing.co.uk and www.speedhive.com

Printed: 18/03/2024 17:36:46







Sorted on Laps

All Classes Blyton 0.908 miles

Race 31 - BMW Mini - A Final 17/03/2024 16:00

Race (6 Laps) started at 16:03:01

Pos	No.	Name	Make/Model	CC	Class	Laps	Total Tm	Diff	Best Tm	In Lap	2nd Best
1	611	Lyn LLEWELLYN	BMW Mini Cooper R53	1600S	ВМ	6	6:33.543		1:04.686	6	1:05.139
2	4	David ELLIS	BMW Mini Cooper R53	1600S	BM	6	6:34.798	1.255	1:05.203	6	1:05.440
3	69	Harvey HARMAN	BMW Mini Cooper R53	1600S	BM	6	6:39.589	6.046	1:06.173	4	1:06.585
4	51	Wesley WICKENS	BMW Mini Cooper R53	1600S	BM	6	6:40.464	6.921	1:05.561	4	1:06.327
5	744	Alan LAIDLER	BMW Mini Cooper R53	1600S	BM	6	6:58.958	25.415	1:07.514	2	1:08.060
Not classifie		ed									
DNF	20	Gus GLASS	BMW Mini Cooper R53	1600S	BM	5	6:00.897	DNF	1:07.292	2	1:08.612
DNS	77	Ben SAYER	BMW Mini Cooper R53	1600S	BM			DNS		0	

#### **Announcements**

RED FLAG before leader completed 1 Lap - Race re-started Car No.77 - Did not take re-start

**Clerk of the Course** 

Sig: Time:

**Chief Timekeeper: Ian Sharp (SMART Timing)** 

Results available at www.smart-timing.co.uk and www.speedhive.com

Printed: 18/03/2024 17:42:22








All Classes

Race 31 - BMW Mini - A Final

Blyton 0.908 miles 17/03/2024 16:00



	• • •		t 16:03:01					_		_		
Lap	Lap Tm	Diff	Time of Day	Lap	Lap Tm	Diff	Time of Day	'	_ар	Lap Tm	Diff	Time
611) Lyn L	LEWELLYN											
1			16:04:07.057									
2	1:05.139	+0.453	16:05:12.196									
3	1:07.131	+2.445	16:06:19.327									
4	1:05.347	+0.661	16:07:24.674									
5	1:05.905	+1.219	16:08:30.579									
6	1:04.686		16:09:35.265									
4) David E	ELLIS											
1			16:04:06.735									
2	1:06.414	+1.211	16:05:13.149									
3	1:07.098	+1.895	16:06:20.247									
4	1:05.440	+0.237	16:07:25.687									
5	1:05.630	+0.427	16:08:31.317									
6	1:05.203	10.421	16:09:36.520									
20) Hamies	LIADMAN											
69) Harve	y HARMAN		16:04:07.700									
2	1:07.405	+1.232	16:05:15.105									
3	1:06.727	+0.554	16:06:21.832									
4	1:06.173		16:07:28.005									
5	1:06.721	+0.548	16:08:34.726									
6	1:06.585	+0.412	16:09:41.311									
		0.112	10.00.11.011									
	y WICKENS											
1			16:04:08.723									
2	1:07.290	+1.729	16:05:16.013									
3	1:07.299	+1.738	16:06:23.312									
4	1:05.561		16:07:28.873									
5	1:06.986	+1.425	16:08:35.859									
6	1:06.327	+0.766	16:09:42.186									
744) Alan	LAIDLER											
1			16:04:10.855									
2	1:07.514		16:05:18.369									
3	1:15.821	+8.307	16:06:34.190									
4	1:08.930	+1.416	16:07:43.120									
5	1:08.060	+0.546	16:08:51.180									
6	1:09.500	+1.986	16:10:00.680									
20) Gus G	LASS											
1			16:04:15.190									
_	1:07.292		16:05:22.482									
2	1:08.612	+1.320	16:06:31.094									
2 3												
2 3 4	1:08.658	+1.366	16:07:39.752									

**Clerk of the Course** 

Sig: Time:

**Chief Timekeeper: Ian Sharp (SMART Timing)** 

Results available at www.smart-timing.co.uk and www.speedhive.com

Printed: 18/03/2024 17:43:46







Lapchart


**All Classes** 

Race 31 - BMW Mini - A Final

Race (6 Laps) started at 16:03:01

Blyton 0.908 miles

17/03/2024 16:00



Competitors	Laps								
		1	2	3	4	5	6		
David ELLIS (4)	1	4	611	611	611	611	611		
Lyn LLEWELLYN (611)	2	611	4	4	4	4	4		
Harvey HARMAN (69)	3	69	69	69	69	69	69		
Wesley WICKENS (51)	4	51	51	51	51	51	51		
Alan LAIDLER (744)	5	744	744	20	20	744	744		
Gus GLASS (20)	6	20	20	744	744	20			
-	7								

**Clerk of the Course** 

Sig: Time:

**Chief Timekeeper: Ian Sharp (SMART Timing)** 

Results available at www.smart-timing.co.uk and www.speedhive.com

Printed: 18/03/2024 17:43:59









Sorted on Laps

All Classes

Race 32 - Production - A Final

Blyton 0.908 miles 17/03/2024 16:10

Race (6 Laps) started at 16:11:15

Pos	No.	Name	Make/Model	CC	Class	Laps	Total Tm	Diff	Best Tm	In Lap	2nd Best
1	100	Mark HENRY	Alfa Romeo 147	2000	РС В	6	6:39.955		1:06.260	4	1:06.495
2	626	Martin PETERS	Citreon Saxo VTS	1600 1	PC A	6	6:42.552	2.597	1:06.664	6	1:06.928
3	218	Alex FLETCHER	Honda Civic Type R	2000	PC B	6	6:43.232	3.277	1:06.786	6	1:06.933
4	88	Daniel GRIFFITHS	Citroen C2 VTS	1600 1	PC A	6	6:51.889	11.934	1:07.577	2	1:08.074

**Clerk of the Course** 

Sig: Time:

**Chief Timekeeper: Ian Sharp (SMART Timing)** 

Results available at www.smart-timing.co.uk and www.speedhive.com

Printed: 18/03/2024 17:55:48










All Classes

Race 32 - Production - A Final

Race (6 Laps) started at 16:11:15

Blyton 0.908 miles 17/03/2024 16:10



07. 06. 07. 07. 07. 06. 06. 07. 07. 06.
1:07. 1:07. 1:07. 1:06. 1:06. 1:09. 1:07. 1:07. 1:06.
1 2 1:07. 3 1:06. 4 1:03. 5 1:07. 6 1:07.  Martin PETER 1 2 1:07. 3 1:07. 4 1:07. 5 1:06. 6 1:06.  Alex FLETCHI 1 2 1:09. 3 1:07. 5 1:06. 6 1:06.
3 1:06. 4 1:07. 5 1:07. 26) Martin PETER 1 2 1:07. 3 1:07. 4 1:07. 5 1:06. 18) Alex FLETCHE 1 2 1:09. 3 1:07. 4 1:07. 5 1:06. 6 1:06.
4 1:06 5 1:07. 6 1:07. 26) Martin PETER 1 2 1:07. 3 1:07. 4 1:07. 5 1:06. 6 1:06. 18) Alex FLETCHE 1 2 1:09. 3 1:07. 4 1:07. 5 1:06. 6 1:06.
5 1:07. 6 1:07. 626) Martin PETER 1 2 1:07. 3 1:07. 4 1:07. 5 1:06. 6 1:06. 2218) Alex FLETCHI 1 2 1:09. 3 1:07. 4 1:07. 5 1:06. 6 1:06. 6 1:06. 6 1:06.
6 1:07.  (626) Martin PETER  1 2 1:07. 3 1:07. 4 1:07. 5 1:06. 6 1:06.  (218) Alex FLETCHE 1 2 1:09. 3 1:07. 4 1:07. 5 1:06. 6 1:06.
(626) Martin PETER  1 2 1:07. 3 1:07. 4 1:06. 6 1:06. (218) Alex FLETCHE 1 2 1:09. 3 1:07. 4 1:07. 5 1:06. 6 1:06.
1 2 1:07. 3 1:07. 4 1:07. 5 1:06. 218) Alex FLETCHI 1 2 1:09. 3 1:07. 4 1:07. 5 1:06. 6 1:06.
2 1:07. 3 1:07. 4 1:07. 5 1:06. 6 1:06. 218) Alex FLETCHI 2 1:09. 3 1:07. 4 1:07. 5 1:06. 6 1:06.
3 1:07. 4 1:07. 5 1:06. 6 1:06. (218) Alex FLETCHI 1 2 1:09. 3 1:07. 4 1:07. 5 1:06. 6 1:06.
4 1:07. 5 1:06. 6 1:06. (218) Alex FLETCHE 1 2 1:09. 3 1:07. 4 1:07. 5 1:06. 6 1:06.
5 1:06. 6 1:06. (218) Alex FLETCHI 1 2 1:09. 3 1:07. 4 1:07. 5 1:06. 6 1:06.
6 1:06 (218) Alex FLETCHE 1 2 1:09 3 1:07 4 1:07 5 1:06 6 1:06
(218) Alex FLETCHI 1 2 1:09. 3 1:07. 4 1:07. 5 1:06.
1 2 1:09. 3 1:07. 4 1:07. 5 1:06. 6 1:06.
2 1:09. 3 1:07. 4 1:07. 5 1:06. 6 1:06.
3 1:07. 4 1:07. 5 1:06. 6 1:06.
4 1:07. 5 1:06. 6 1:06.
5 <b>1:06</b> .
6 1:06
(88) Daniel GRIFFIT
1
2 1:07
3 1:08.
4 1:08.
5 1:10.
6 1:10.

**Clerk of the Course** 

Sig: Time:

**Chief Timekeeper: Ian Sharp (SMART Timing)** 

Results available at www.smart-timing.co.uk and www.speedhive.com

Printed: 18/03/2024 17:55:57









Lapchart


**All Classes** 

Race 32 - Production - A Final

Race (6 Laps) started at 16:11:15

Blyton 0.908 miles

17/03/2024 16:10



Competitors		Lap	S					
		1	2	3	4	5	6	
Alex FLETCHER (218)	1	218	100	100	100	100	100	_
Mark HENRY (100)	2	100	626	626	626	626	626	_
Martin PETERS (626)	3	626	218	218	218	218	218	_
Daniel GRIFFITHS (88)	4	88	88	88	88	88	88	-

**Clerk of the Course** 

Sig: Time:

**Chief Timekeeper: Ian Sharp (SMART Timing)** 

Results available at www.smart-timing.co.uk and www.speedhive.com

Printed: 18/03/2024 17:56:07








Sorted on Laps

All Classes

Race 33 - Classic - A Final

Blyton 0.908 miles 17/03/2024 16:20

Race (6 Laps) started at 16:19:53



Pos	No.	Name	Make/Model	CC	Class	Laps	Total Tm	Diff	Best Tm	In Lap	2nd Best
1	12	Marc JONES	Toyota MR2	2000T	СС	6	6:48.341		1:07.297	3	1:07.560
2	91	Allan TAPSCOTT	Ford Escort Mk2	2000	СВ	6	6:48.957	0.616	1:06.375	2	1:07.510
3	22	Dan SWAYLAND	Ford Escort Mk1	1600	CA	6	6:49.451	1.110	1:06.565	2	1:06.811
4	183	Jamie McBAIN	Peugeot 205 GTi	2000	СВ	6	6:50.461	2.120	1:06.677	2	1:07.245
5	422	Helen CROOKS	Classic Mini	1275	C A	6	7:19.768	31.427	1:12.608	2	1:13.045
Not classified		ed									
DNF	24	Thomas EDMUNDS	Vauxhall Corsa B	1600	СВ	5	5:39.623	DNF	1:06.740	4	1:06.985

**Clerk of the Course** 

Sig: Time:

**Chief Timekeeper: Ian Sharp (SMART Timing)** 

Results available at www.smart-timing.co.uk and www.speedhive.com

Printed: 18/03/2024 17:59:38








**All Classes** 

Race 33 - Classic - A Final

17/03/2024 16:20



Race (	(6 Laps) s	tarted a	t 16:19:53										
Lap	Lap Tm	Diff	Time of Day	L	ар	Lap Tm	Diff	Time of Day		Lap	Lap Tm	Diff	Time of Da
(12) Marc J	JONES												
1			16:20:59.601										
2	1:07.560	+0.263	16:22:07.161										
3	1:07.297		16:23:14.458										
4	1:07.601	+0.304	16:24:22.059										
5	1:10.034	+2.737	16:25:32.093										
6	1:09.982	+2.685	16:26:42.075										
(91) Allan T	TAPSCOTT												
1			16:21:01.085										
2	1:06.375		16:22:07.460										
3	1:07.510	+1.135	16:23:14.970										
4	1:07.518	+1.143	16:24:22.488										
5	1:10.114	+3.739	16:25:32.602										
6	1:10.089	+3.714	16:26:42.691										
(22) Dan S	WAYLAND												
1			16:21:03.193										
2	1:06.565	. 0.004	16:22:09.758										
3	1:08.789	+2.224	16:23:18.547										
4	1:06.811	+0.246	16:24:25.358										
5 6	1:08.982	+2.417	16:25:34.340										
O	1:08.845	+2.280	16:26:43.185										
(183) Jamie	e McBAIN												
1	4.00.077		16:21:01.971										
2 3	1:06.677 1:07.245	10 E60	16:22:08.648										
4	1:07.730	+0.568 +1.053	16:23:15.893 16:24:23.623										
5	1:10.327	+3.650	16:25:33.950										
6	1:10.245	+3.568	16:26:44.195										
(400)    -	- 000000												
(422) Heler	n CROOKS		16:21:06.487										
2	1:12.608		16:22:19.095										
3	1:13.045	+0.437	16:23:32.140										
4	1:13.393	+0.785	16:24:45.533										
5	1:14.004	+1.396	16:25:59.537										
6	1:13.965	+1.357	16:27:13.502										
(24) Thoma	as EDMUNDS												
1	LO LOMONDO		16:21:02.462										
2	1:06.985	+0.245	16:22:09.447										
3	1:08.708	+1.968	16:23:18.155										
4	1:06.740		16:24:24.895										
5	1:08.462	+1.722	16:25:33.357										
1									I				
1													

**Clerk of the Course** 

Sig: Time:

**Chief Timekeeper: Ian Sharp (SMART Timing)** 

Results available at www.smart-timing.co.uk and www.speedhive.com

Printed: 18/03/2024 17:59:48







Lapchart


**All Classes** 

Race 33 - Classic - A Final

Race (6 Laps) started at 16:19:53

Blyton 0.908 miles

17/03/2024 16:20



Competitors		Lap	s				
		1	2	3	4	5	6
Marc JONES (12)	1	12	12	12	12	12	12
Allan TAPSCOTT (91)	2	91	91	91	91	91	91
Jamie McBAIN (183)	3	183	183	183	183	24	22
Thomas EDMUNDS (24)	4	24	24	24	24	183	183
Dan SWAYLAND (22)	5	22	22	22	22	22	422
Helen CROOKS (422)	6	422	422	422	422	422	-

**Clerk of the Course** 

Sig: Time:

**Chief Timekeeper: Ian Sharp (SMART Timing)** 

Results available at www.smart-timing.co.uk and www.speedhive.com

Printed: 18/03/2024 17:59:59







Sorted on Laps

All Classes

Race 34 - Juniors - A Final - AMENDED RESULT

Blyton 0.908 miles 17/03/2024 16:30

Race (6 Laps) started at 16:36:56

Pos	No.	Name	Make/Model	CC	Clas	s (Laps	Total Tm	Diff	Best Tm	In Lap	2nd Best
1	444	Benjamin BARTLETT	Suzuki Swift	1300	J	6	7:03.290		1:10.053	5	1:10.081
2	244	Tighe WRATTEN	Suzuki Swift	1300	J	6	7:03.292	0.002	1:09.691	6	1:09.952
3	999	Hayden HARRISS	Suzuki Swift	1300	J	6	7:11.316	8.026	1:10.490	5	1:10.802
4	119	Teddie MacPHERSON	Suzuki Swift	1300	J	6	7:11.746	8.456	1:10.623	5	1:10.689
5	707	Elliott FEWSTER	Suzuki Swift	1300	J	6	7:12.698	9.408	1:09.860	6	1:10.077

#### **Announcements**

Car No.707 - Racetime includes 5 second Jump Start penalty AMENDED RESULT - Car No.244 - Racetime includes 2.409 time penalty

**Clerk of the Course** 

Sig: Time:

**Chief Timekeeper: Ian Sharp (SMART Timing)** 

Results available at www.smart-timing.co.uk and www.speedhive.com

Printed: 18/03/2024 17:14:42







All Classes

Race 34 - Juniors - A Final - AMENDED RESULT

17/03/2024 16:30

Blyton 0.908 miles

Dace (6	I anc)	started	at 16	5:36:56

Race (	o Laps) s	tai teu a	10.30.30								
Lap	Lap Tm	Diff	Time of Day	Lap	Lap Tm	Diff	Time of Day	Lap	Lap Tm	Diff	Time
(444) Benja	amin BARTLETT										
1			16:38:08.441								
2	1:10.390	+0.337	16:39:18.831								
3	1:10.081	+0.028	16:40:28.912								
4	1:10.275	+0.222	16:41:39.187								
5	1:10.053		16:42:49.240								
6	1:10.812	+0.759	16:44:00.052								
(244) Tighe	WRATTEN										
1			16:38:07.654								
2	1:10.377	+0.686	16:39:18.031								
3	1:09.952	+0.261	16:40:27.983								
4	1:09.984	+0.293	16:41:37.967								
5	1:09.987	+0.296	16:42:47.954								
6	1:09.691		16:43:57.645								
(999) Hayd	en HARRISS										
1			16:38:11.059								
2	1:12.365	+1.875	16:39:23.424								
3	1:11.789	+1.299	16:40:35.213								
4	1:10.802	+0.312	16:41:46.015								
5	1:10.490		16:42:56.505								
6	1:11.573	+1.083	16:44:08.078								
(119) Teddi	e MacPHERSON										
1			16:38:09.623								
2	1:12.211	+1.588	16:39:21.834								
3	1:12.689	+2.066	16:40:34.523								
4	1:10.689	+0.066	16:41:45.212								
5	1:10.623		16:42:55.835								
6	1:12.673	+2.050	16:44:08.508								
(707) Ellioti	FEWSTER										
1			16:38:09.875								
2	1:12.570	+2.710	16:39:22.445								
3	1:11.607	+1.747	16:40:34.052								
4	1:10.471	+0.611	16:41:44.523								
5	1:10.077	+0.217	16:42:54.600								
6	1:09.860		16:44:04.460								

**Clerk of the Course** 

Sig: Time:

**Chief Timekeeper: Ian Sharp (SMART Timing)** 

Results available at www.smart-timing.co.uk and www.speedhive.com

Printed: 18/03/2024 17:15:13







Lapchart


**All Classes** 

Race 34 - Juniors - A Final - AMENDED RESULT

Race (6 Laps) started at 16:36:56

Blyton 0.908 miles

17/03/2024 16:30



Competitors			s				
		_1_	2	3	4	5	6
Tighe WRATTEN (244)	1	244	244	244	244	244	244
Benjamin BARTLETT (444)	2	444	444	444	444	444	444
Teddie MacPHERSON (119)	3	119	119	707	707	707	707
Elliott FEWSTER (707)	4	707	707	119	119	119	999
Hayden HARRISS (999)	5	999	999	999	999	999	119

**Clerk of the Course** 

Sig: Time:

**Chief Timekeeper: Ian Sharp (SMART Timing)** 

Results available at www.smart-timing.co.uk and www.speedhive.com

Printed: 18/03/2024 17:15:34







Sorted on Laps

All Classes

Race 35 - FIA Cross Car - A Final

17/03/2024 16:40

Blyton 0.908 miles

Race (6 Laps) started at 16:48:23

Pos	No.	Name	Make/Model	CC	Class	Laps	s Total Tm	Diff	Best Tm	In Lap	2nd Best
1	55	Richard REES	FIA Mygale	850	CC	6	6:00.662		59.694	5	59.750
2	6	Jack NEWMAN	FIA Speedcar Wonder	850	CC	6	6:06.932	6.270	1:00.470	4	1:00.760
3	721	Gareth GREER	FIA Speedcar Wonder	850	CC	6	6:11.631	10.969	1:01.299	6	1:01.974
4	73	Max WEATHERLY	FIA LifeLive TN5	850	CC	6	6:12.940	12.278	1:01.802	4	1:01.807
5	111	Will BUTLER	FIA YaCarCross SXC	600	CC	6	6:17.705	17.043	1:02.183	3	1:02.537
6	424	Ethan ROUSE	FIA LifeLive TN11	850	CC	6	6:22.068	21.406	1:02.567	6	1:03.047
7	32	Stephen BURKE	FIA YaCarCross SXC	600	CC	6	6:45.909	45.247	1:03.997	3	1:07.261
Not classified											
DNF	581	David KANE	FIA MV Racing	600	CC	5	5:31.944	DNF	1:01.442	4	1:01.541
DNF	47	Dom FLITNEY	FIA LifeLive TN5	850	CC	4	4:11.985	DNF	1:02.673	2	1:02.880
DNF	29	Liam McMULLAN	FIA Speedcar Wonder	850	CC			DNF		0	

**Clerk of the Course** 

Sig: Time:

**Chief Timekeeper: Ian Sharp (SMART Timing)** 

Results available at www.smart-timing.co.uk and www.speedhive.com

Printed: 18/03/2024 17:52:07








All Classes

Race 35 - FIA Cross Car - A Final

Blyton 0.908 miles 17/03/2024 16:40

Lap



Diff

Time of Day

Lap Tm

Race (	6 Laps) s	tarted a	t 16:48:23
Lap	Lap Tm	Diff	Time of Day
(55) Richard	I REES		
1			16:49:23.148
2	1:00.614	+0.920	16:50:23.762
3	1:00.762	+1.068	16:51:24.524
4	59.750	+0.056	16:52:24.274
5	59.694		16:53:23.968
6	1:00.275	+0.581	16:54:24.243
(6) Jack NE	WMAN		
1			16:49:23.555
2	1:01.878	+1.408	16:50:25.433
3	1:00.760	+0.290	16:51:26.193
4	1:00.470		16:52:26.663
5	1:02.138	+1.668	16:53:28.801
6	1:01.712	+1.242	16:54:30.513
(721) Garet	h GREER		
1			16:49:25.597
2	1:01.974	+0.675	16:50:27.571
3	1:02.044	+0.745	16:51:29.615
4	1:02.007	+0.708	16:52:31.622
5	1:02.291	+0.992	16:53:33.913
6	1:01.299		16:54:35.212
(73) Max W	EATHERLY		
1			16:49:25.634
2	1:02.943	+1.141	16:50:28.577
3	1:01.807	+0.005	16:51:30.384
4	1:01.802		16:52:32.186
5	1:02.280	+0.478	16:53:34.466
6	1:02.055	+0.253	16:54:36.521
(111) Will B	JTLER		
1			16:49:27.255
2	1:02.556	+0.373	16:50:29.811
3	1:02.183		16:51:31.994
4	1:04.018	+1.835	16:52:36.012
5	1:02.737	+0.554	16:53:38.749
6	1:02.537	+0.354	16:54:41.286
(424) Ethan	ROUSE		
1			16:49:28.278
2	1:03.156	+0.589	16:50:31.434
3	1:04.791	+2.224	16:51:36.225
4	1:03.810	+1.243	16:52:40.035
5	1:03.047	+0.480	16:53:43.082
6	1:02.567		16:54:45.649
(32) Stephe	n BURKE		
1			16:49:29.510
2	1:07.777	+3.780	16:50:37.287
3	1:03.997		16:51:41.284
4	1:12.371	+8.374	16:52:53.655
5	1:08.574	+4.577	16:54:02.229
6	1:07.261	+3.264	16:55:09.490
(581) David	KANE		
1			16:49:28.814
2	1:01.541	+0.099	16:50:30.355
3	1:02.356	+0.914	16:51:32.711
4	1:01.442	.0.314	16:52:34.153
5	1:21.372	+19.930	16:53:55.525
J	1.21.3/2	113.330	10.55.55.525
(47) Dom FI	LITNEY		
1			16:49:26.760

<b>Lap</b> 2 3 4	Lap Tm 1:02.673 1:03.253 1:02.880	Diff +0.580 +0.207	Time of Day 16:50:29.433 16:51:32.686 16:52:35.566	

**Clerk of the Course** 

Sig: Time:

**Chief Timekeeper: Ian Sharp (SMART Timing)** 

Results available at www.smart-timing.co.uk and www.speedhive.com

Printed: 18/03/2024 17:52:18







Lapchart


All Classes

Race 35 - FIA Cross Car - A Final

Race (6 Laps) started at 16:48:23

Blyton 0.908 miles

17/03/2024 16:40



Competitors		Lap	s				
		1	2	3	4	5	6
Richard REES (55)	1	55	55	55	55	55	55
Jack NEWMAN (6)	2	6	6	6	6	6	6
Gareth GREER (721)	3	721	721	721	721	721	721
Max WEATHERLY (73)	4	73	73	73	73	73	73
Dom FLITNEY (47)	5	47	47	111	581	111	111
Will BUTLER (111)	6	111	111	47	47	424	424
Ethan ROUSE (424)	7	424	581	581	111	581	32
David KANE (581)	8	581	424	424	424	32	=
Stephen BURKE (32)	9	32	32	32	32	=	
-	10						

**Clerk of the Course** 

Sig: Time:

**Chief Timekeeper: Ian Sharp (SMART Timing)** 

Results available at www.smart-timing.co.uk and www.speedhive.com

Printed: 18/03/2024 17:52:29

